

CITY OF SEBASTOPOL

FISCAL YEAR 2024 - 2025 BUDGET




















City Council:

Diana Gardner Rich, Mayor Stephen Zollman, Vice Mayor Neysa Hinton, Councilmember Sandra Maurer, Councilmember Jill McLewis, Councilmember

City Staff (Support):

City Manager	Don Schwartz
City Attorney	Contract
Assistant City Manager City Clerk	Mary Gourley
Administrative Services Director	Ana Kwong
Building Official	Steve Brown (Contract)
City Engineer	Mario Landeros (Contract)
Fire Chief	. Dave Bray (Contract)
Planning Director	David Woltering (Interim)
Police Chief	Ronald Nelson
Public Works Superintendent	Dante Del Prete

Advisory Commissions or Committees:

Planning Commission
Design Review Board
Public Arts Committee
Climate Action Committee

TABLE OF CONTENTS

A - INTRODUCTION	
Budget Transmittal Letter	1-15
GFOA Budget Presentation Award	16
Organizational Chart	17-18
Statistics	19
Budget Committee Protocol	20-21
Budget Timeline	22
Goals and Priorities	23
B - GENERAL FUND	
General Fund Financial Schedule	24
General Fund Revenues Detailed	25-26
General Fund Transfers	27
General Fund Revenues Footnotes	28-29
General Fund Reserves	
Buildings, Facilities & Infrastructure Reserve Fund	30-31
Equipment, Technology & Vehicle Reserve Fund	32-33
Pension and OPEB Fund	34
C - DEPARTMENT SUMMARIES	
Departmental Budgets	
10 - City Council	35-38
11 - City Manager	39-42
12 - City Attorney	43-45
13 - Assistant City Manager City Clerk	46-49
14 - Administrative Services (Finance)	50-54
21 - Planning	55-58
22 - Building	59-62
23 - Engineering	63-66
31 - Fire	67-73
32 - Police	74-79
41 - Public Works	80-95
40 - Senior Center	96-98
42 - Community Cultural Center 43- Ives Pool	99-101 102-104
D - NON DEPARTMENTAL	102 10 1
00 - Non Departmental Budget	105-107
Debt Service Narrative	108
Debt Service Schedules	109-110
E - OTHER NON-MAJOR FUNDS	
Non Major Fund Narrative	111
Tree Replacement Fund	112
Permit Technology Fund	113
Street Pavement Reserve Fund	114-115
Vehicle Abatement Fund	116
Flood Mitigation Fund	117
Police Endowment Fund	118
F - SPECIAL REVENUE FUND	
Special Revenue Fund Narrative	119-121
Gas Tax Fund	122-123
Measure M Transportation Tax Fund	124
Measure M Improvement Tax Fund	125-126
Art in Lieu Fund	127-128
Housing Linkage Fund	129
Inclusionary Housing Fund	130-131
Building Incremental Fund	132
Downtown Improvement District Fund	133
General Plan Update Fund	134-135
Supplemental Law Enforcement Service Fund	136

TABLE OF CONTENTS

	111222 01 0011121110
F - SPECIAL REVENUE FUND - CONTINUED	
Asset Forfeitures Fund	137
Transportation Grant Fund	138-139
Park Improvement Fund	140-141
Traffic Impact Fee Fund	142-143
Underground Utilities Fee Fund	144
Community Development Block Grant Fund	145-146
Road Maintenance & Rehabilitation Fund	147-148
General Governmental Facilities Fee Fund	149
Fire Facilities Fee Fund	150
Stormwater Facilities Fee Fund	151
Human Services & Community Fund	152
Wellness/Mental Health Fund	153
Supplemental Planning Grant Fund	154-155
Measure H - Fire Services Fund	156
G - INTERNAL REVENUE SERVICE FUND	
Insurance Fund	157-158
H - ENTERPRISE FUND	
Water/Wastewater Narrative	159
Water Fund	160-162
Wastewater Fund	163-165
I - ASSESSMENT DISTRICT FUND	
Streets Lighting District Budget	166
J - CAPITAL IMPROVEMENT PLAN	
Table of Contents	1-2
Global Summary Report	3
CIP Detail	4-55
K - FINANCIAL FORECAST & OTHERS	
Financial Forecast Model	167-168
Authorized Position -Full Time Equivalent (FTE) Staffing List	169-171
City Membership/JPA Listing	172
Appropriations Limit Worksheet	173
L- CITY COUNCIL POLICIES	
Financial Policy	174-181
Purchasing Policy	182-236
Investment Policy	237-243
Capitalization Policy	244-247
Vehicle, Travel & Reimbursement Policy	248-259
M - GLOSSARY	
Financial and Budget Terms Glossary	260-262
Fund Structure Chart	263
Description of Funds	264-267
Budget Adoption & Other Resolutions	268-272

City Council

Mayor Diana Rich Vice Mayor Stephen Zollman Councilmember Neysa Hinton Councilmember Sandra Maurer Councilmember Jill McLewis



City Manager
Don Schwartz

dschwartz@Cityofsebastopol.gov

Assistant City Manager/City Clerk, MMC

Mary Gourley mgourley@Cityofsebastopol.gov

August 6, 2024

Honorable Mayor, Councilmembers, and members of the Sebastopol Community,

As the City Manager, I carry many responsibilities but none as important as ensuring that money entrusted to us by taxpayers is spent wisely, strategically, and in response to community needs.

With the dedication and valuable input from Budget Committee, we are pleased to present to you Fiscal Year 2024-2025 Operating Budget for the City of Sebastopol. The budget is the primary policy document that the City Council adopts each year. It also serves as an annual financial plan, a communication tool, and guides operations.

The document includes valuable data about the City and community, including our organizational structure. We have added mission statements from each Department, a summary of key accomplishments in the prior year, and goals for the new Fiscal Year. The intent is to provide a sense of what we are accomplishing and hope to accomplish with the public's dollars.

Types of Funds: This budget includes four types of operating funds:

- a. City General Fund: This is the City's primary operating fund. It funds most core City services, and the City Council has great flexibility in its use. It accounts for sources and uses of resources that (primarily) are discretionary to the City Council in the provision of activities, programs and services deemed necessary and desirable by the community. It accounts for all general revenues of the City not specifically levied or collected for other City funds, and the related expenditures. The major revenue sources for this fund are sales taxes, property taxes, franchise fees, business license fees, unrestricted revenues from the state, fines and forfeitures, and interest income. Expenditures are made for community development, parks, public safety (including police and fire), public works, and other services.
- b. Enterprise Funds: These funds include activities that typically operate largely as independent enterprises, or businesses. They have their own sources of funding, which must be used to support those activities. Enterprise funds are used to account for self-supporting activities that provide services on a user-charge basis. For example, many cities provide water treatment and distribution services to their residents. Users of these services pay utility fees, which the city deposits in a water enterprise fund. Expenditures for water services are charged to this fund. Wastewater is another example. The Water and Wastewater funds are Sebastopol's enterprise funds.
- c. Special Revenue Funds: These are funds to account for particular sources of revenue and related expenses. Unlike enterprise funds, the users of the funded services are not typically charged for the full cost of services. Special revenue funds are used to account for activities paid for by taxes or other designated revenue sources that have specific limitations on use according to law. For example, the state levies gas taxes and distributes some of these funds to cities and counties. A local government deposits gas tax revenue in a special fund and spends the money for streets and road-related programs, according to law.

d. Debt Service Funds: These funds accumulate assets, or funds, usually from operating funds for repayment of long-term debt. Debt service for a city government is the money needed to pay back the principal and interest on a city's debt over a specific time period. Example of Debt payments include the Fire Engine Lease Payment of \$238,000.

<u>Budget Projections</u>: Preparing the budget includes projecting revenues and expenses. We make these projections based on the best available information on prior revenues and expenses, and assumptions about economic projections and their consequences. As with any document looking ahead by up to a year, there is inherent uncertainty in our estimates. If needed, the City Council can revisit the budget during the course of the Fiscal Year and make adjustments. The budget committee is committed to conducting a mid year budget review. A mid-year budget review is an essential element in maintaining financial stability and transparency. The mid-year budget review process provides the City Council with an opportunity to review the General Fund, make the needed course corrections to achieve a more accurate budget for the current fiscal year (resulting in greater budget transparency), and can also help shape the development of the next Fiscal Year's budget.

The FY 24-25 Budget represents a deep and collaborative effort to understand financial forecasts, assess community needs, weigh sometimes competing priorities, and make difficult choices. The decisions are challenging because we're blessed with a workforce and highly engaged community who continually generate creative and enticing ideas to make local government and our community even better. While the possibilities for enhancing our services are endless, funding is not.

<u>General Fund Revenues and Expenses</u>: We are projecting General Fund revenues of \$14,304,463, an increase of \$967,862 from the adjusted FY 23-24 budget. Jurisdictions sometimes estimate revenues conservatively to reduce the risks of falling short. Our projections are 'middle of the road' meaning that they reflect our best estimates from key sources such as Property Taxes and Sales Taxes. The projections are not optimistic nor pessimistic.

The projections include \$714,344 less in funds transferred from the Water and Sewer funds to pay for administrative costs in Finance, Human Resources, City Administration, etc. This is the result of an analysis completed early in 2024 that showed a change in how we allocate the administrative costs is appropriate. It also reflects \$230,635 less in sales taxes. We are able to make up for that lost revenue largely because of substantial anticipated increases in building permits from development. We are projecting \$1.3 million from this source, an increase of \$1 million. While we are confident of a substantial increase for the current and next Fiscal Year, they are not an on-going, stable source of revenue that we can count on in the long run.

We also anticipate greater revenue in the Planning Department budget. This assumes that more staff time will be spent on efforts for which we can receive and keep revenue, including using funds from grants to pay for staff time utilized for those grants. Although there is a placeholder in the budget for projected revenues, the City Council has not yet received a formal agenda item with recommendations on the Commission, Board or Committees. It is anticipated that a formal agenda item will return to the City Council by Fall 2024 for full Council consideration.

The budget includes \$15,002,049 in General Fund expenses. This is a decrease of \$212,087 from the adjusted FY 23-24 budget. Spending at this level requires reducing services. We recognize that the City has made cuts in prior years, and cuts are proposed for this fiscal year. Cuts for this budget include reductions in contract services for engineering, maintenance (including shifting a position in Public Works to focus on our water and sewer systems instead of City buildings), infrastructure and parks, funding to non profit partners, and reducing purchases of supplies, equipment and materials important to our work.

While there are reductions, the budget also includes spending to enhance the City's risk management protocols and solutions, and to promote the sustainability of the City organization, with \$117,125 to replace outdated technology to ensure that we are positioning the City to protect ourselves from cyber fraud, by continuing to keep software updated and employees trained on cybersecurity controls and practices to protect our infrastructure from external intrusions and cyberattacks.

It also includes an additional \$300,000 to preserve our assets in designated reserve funds we have previously set aside. Following are the assigned reserve funds:

- 1. Buildings, facilities, and infrastructure reserve fund: \$1,040,235, after adding \$150,000. We will revisit the use of these funds during the Fiscal Year with the intention of funding some of our highest priorities. We have not yet identified particular projects.
- 2. Equipment, technology, and vehicle replacement reserve fund: \$791,636, after adding \$150,000 and \$20,000 for an analysis of financing needs for City fleet and identification of opportunity for operational improvement. We will revisit the use of these funds during the Fiscal Year with the intention of funding some of our highest priorities. We have not yet identified particular projects.
- 3. Pension and OPEB reserves: \$3,328,269. We anticipate beginning to use these funds in three years, or Fiscal Year 26-27. Approximately 2/3 of these funds are in a trust with the ability to earn higher returns than normal City investments.

Overall, the budget reflects a deficit of \$697,586. While significant, the deficit is less than half of the \$1.7 million budgeted deficit for the prior year, FY 23-24. Closing a substantial gap in one year is challenging. This budget reflects that although we have closed a significant portion of the deficit, we need to do more to make Sebastopol sustainable – particularly since we are relying on one-time, non-recurring revenue.

<u>General Fund Balance and Reserves</u>: The budget will reduce the unassigned General Fund balance to \$2,869,130. This is 19.1% reserve level. The City's policy is to maintain a minimum 15% of annual expenditures in available, or unassigned, General Fund balance, with a goal of 20%. This represents funds available for emergencies (such as natural disasters) or to help address unanticipated short falls in revenues or increases in expenses.

While the 19.1% balance falls within the City's policy levels, without further significant changes in revenues and/or expenses the balance will decline and could go to zero within three years. Prior projections estimated that this could happen by January, 2026; we now project that this could happen around the end of 2026. Our reliance on non-sustainable funding, such as the short-term increase in building fees, allows us to retain an acceptable General Fund balance for now without having to make dramatic cuts.

<u>Retaining Positions</u>: This budget illustrates the City valuing our staff and our community by retaining all positions. It includes funding to fully staff our Police Department, including Police Officers and Dispatchers. Public safety is the primary responsibility of local government, and this budget reflects that perspective.

The budget also includes funding to fill a vacant Maintenance Worker II position in Public Works. We know that maintaining our infrastructure and the appearance of the City is important. While we are cutting expenses significantly in Public Works, this position will help us meet expectations from our residents for a clean, beautiful and welcoming City that will attract both businesses and tourists to our City.

This budget also includes funding for a program in the Sebastopol Fire Department ahead of the consolidation, pending review by the Fire Ad Hoc Committee. Approval would require City Council approval. The funding is

proposed to utilize fire volunteers and create shifts for greater coverage. This will help to get the fire truck out the door sooner and reduce the time of service for calls. Although funding has been set aside for this program \$80,000 as a placeholder in the budget, the Fire Ad Hoc Committee will provide recommendations at a future City Council meeting for full Council consideration.

Further information on changes is available below in Department-specific summaries

<u>Fiscal Outlook</u>: Recurring expenses have exceeded recurring revenues for the last five years. We have used revenues that are no longer available, such as one time funding from Assemblymember Levine for flooding, Federal funding during COVID, and grants to fund on-going programs and services. We have also used substantial amounts of our General Fund balance. The FY 24-25 budget also relies on revenues that will not be available in the long-run, particularly building fees from a peak in building activity. Relying on revenues that will not continue and drawing on a diminishing fund balance are not sustainable.

In March of this year, the City Council received a presentation from Bob Leland of Baker Tilly on the City's fiscal outlook. Mr. Leland is a nationally recognized expert on local government finance and particularly in developing long-range models of cities' finances. His presentation demonstrated that bringing the City to financial sustainability requires addressing numerous challenges. He noted that without substantial changes in revenues or expenses, the City's readily available, unassigned General Fund balance could be exhausted in less than three years. In general terms this is consistent with 2023 projections from NHA Advisors which indicated that we could reach that point by July 1, 2026.

Our financial pressure includes challenges with revenues and expenses. On the revenue side, sales taxes represent our largest funding source. Yet despite a growing economy, these revenues have been stagnant in recent years. The change in how we allocate administrative costs among our utility funds and the General Fund noted above creates pressure as well. Mr. Leland noted the need for a large, sustainable new source of revenue.

The most promising source of large sustainable revenues is an addition to our sales tax. The City Council at their July 16^{th} 2024 City Council meeting adopted a Resolution to place a ½ cent sales tax onto the November 5, 2024 Municipal Election. This would generate about \$1.5 million year. And people who live outside of town and shop here pay these taxes, too – so the burden is not all on our residents.

On the expense side, we are experiencing increasing costs in health care for employees and in pension costs. The pension reform enacted several years ago is helping to relieve some of this pressure. As is true for our residents, inflation and higher utility costs affect the City as well. Mr. Leland also noted the need to invest substantially more in our assets – by \$900,000 year over time – to keep them from deteriorating. For example, we estimate that we need \$850,000 annually to modestly improve the condition of our streets. The \$850,000 figure is based on a recent updated estimate; the prior figure was \$1.4 million/year.

The budget includes \$300,000 toward preserving our assests, reflecting, Mr. Leland's recommendation for the first year of these investments.

The charts below summarize updated information from Mr. Leland that reflects adoption of the proposed budget and other key assumptions, particularly regarding options for sales tax increases and their implications for the City's finances. The City Council received this information at their July 16, 2024 meeting for consideration in the decision on sales tax options. They voted at that meeting to include a ½ cent sales tax measure on the November, 2024 ballot; this will be Measure U.

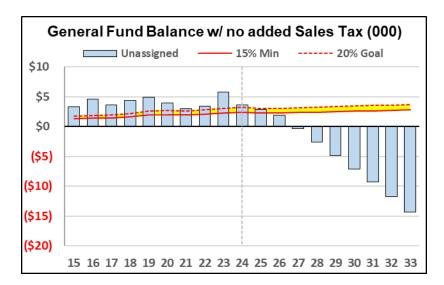
Option A – no increase in sales tax rates - demonstrates that the City General Fund will be in a deficit – with no unassigned fund balance – around the end of 2026 without new revenue and/or major spending reductions that would seriously threaten core City services.

Option B, a ¼ cent increase in the sales tax approved in November, 2024, would require an additional \$800,000 of reduced expenses beginning in FY 25-26, or one year after the adoption of the FY 24-25 budget. Alternately, the City could forego funding toward preserving assets, or a combination of the two.

Option C, a ½ cent increase in the sales tax in November, 2024 would provide sufficient funding to avoid major reductions and to preserve our assets. The City Council could also use some of the funding for other priorities.

Option A: No Sales Tax and Adoption of Proposed Budget Scenario

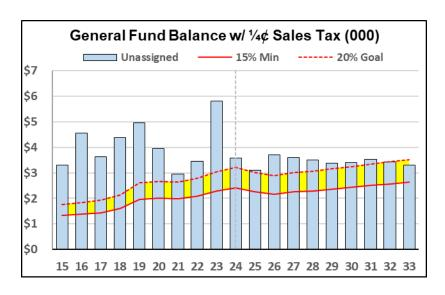
- 1. Assumes adoption of proposed budget
- 2. FY 24-25 General Fund balance would meet minimum level while being below policy goal
- 3. The General Fund would run out of fund balance in FY 26-27, or within three years. Major reductions would be required, and there would be no funding available for preserving our assets, although the City Council can adjust funding priorities.



Option B: ¼ cent Sales Tax and Proposed Budget Scenario

- 1. Assumes adoption of proposed budget
- 2. Assumes additional \$800,000 of expenses reduced in FY 25-26
- 3. Assumes ¼ cent sales tax approved in November, 2024 with revenue beginning in Spring, 2025
- 4. Assumes use of pension trust begins in FY 26-27
- 5. Assumes \$300,000 toward asset preservation in FY 24-25, growing \$300,000/year to \$900,000 in FY 26-27, with inflation adjustments thereafter
- 6. No significant additional funding for other needs, although the City Council can adjust its priorities.

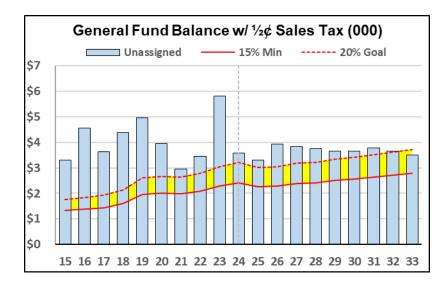
We would meet General Fund balance goals but have to make substantial cuts in expenses, or forego funding toward preserving our assets, or a combination of the two.



Option C: 1/2 cent Sales Tax and Proposed Budget Scenario

- 1. Assumes adoption of proposed budget
- 2. Assumes ½ cent sales tax approved in November, 2024 with revenue beginning in Spring, 2025
- 3. Assumes use of pension trust begins in FY 26-27
- 4. Assumes \$300,000 toward asset preservation in FY 24-25, growing \$300,000/year to \$900,000 in FY 26-27, with inflation adjustments thereafter.
- 5. The additional funding from this tax would create greater flexibility for the City to fund a combination of services, asset preservation, and/or other priorities.

We would meet General Fund balance goals without having to make substantial cuts in expenses, while preserving our assets.



The challenges we face are not unique to Sebastopol, although they are more pressing than in many communities. There is a path forward – it is not an easy one, nor a quick fix. It will require reducing costs and increasing our revenues.

We understand that these decisions are about more than City Hall – this is about our community, our residents, our businesses, our non-profit organizations. We need to stabilize our situation – making significant cuts this year is a step in that direction. We need to reform our practices by investing in our assets and being more disciplined – this budget does that. And we need to work with our community to shape the kind of community we want to be.

Sebastopol is fortunate to have many committed, engaged residents, particularly for a small city. We look forward to continuing that engagement as we take on our financial challenges.

<u>A Note on Future Hotels</u>: We are hopeful that two proposed new hotels will come to fruition. Having only one hotel as we do now in a region where tourism is a primary industry suggests that we are missing opportunities. Hotels generate substantial economic activity that supports local businesses, as well as tax revenue from Transient Occupancy Taxes (or TOT), sales taxes, and property taxes. While we are hopeful, we are also reluctant to count on this revenue for either hotel until they are far closer to opening. The hotel market can be volatile, and the revenues too uncertain to count on at this point.

<u>Changes in Department Budgets</u>: The Budget Committee has considered the budget in depth and City staff values and appreciates their time, commitment and input into the preparation of the City budget. The section below summarizes the most significant changes in the budgets for each Department.

Note that for the most part we do not discuss changes to salaries and benefits below as these are largely established by the City's salary schedule and benefit choices by employees. Details are available in more detailed back up materials. We have shifted the presentation of costs for unfunded pension liabilities in those materials by assigning them as Department expenses not tied directly to individual salaries or benefits as in the past. This revised approach this better reflects the City's actual liabilities.

City Council

- \$2,500 reduction in contract with PCA for video services for Council meetings
- \$4,000 reduction for legal hearing notices
- \$3,500 reduction in cost for Shuttle Fare program
- \$36,800 shift of the Homeless Outreach contract to the Police Department, which has lead responsibility for this role
- \$10,000 shift of contract costs for public communications to City Manager
- \$7,186 Increase in benefits which may occur with new Councilmembers
- \$10,000 increase for contract support for basic goal-setting session
- \$3,000 for League of CA Cities Annual Meeting

City Manager

Additions include:

- \$32,000 for continued financial analysis work with Bob Leland of Baker Tilly, possible management review
 of Administrative Services to improve financial reporting, estimating expenses for capital projects, and
 other needs. Note that the Equipment, Technology, and Vehicle Reserve fund allocates \$20,000 for an
 analysis of financing needs for City fleet and identification of opportunities for operational improvements.
- \$10,000 for facilitator for performance evaluation
- \$6,000 for payment for prior work for Relaunch program, pending demonstration of compliance with contract requirements
- \$10,000 shift of contract costs for public communications from City Council to City Manager

City Attorney

No significant changes

Assistant City Manager/City Clerk

- \$10,000 in reduced ballot measure expenses to reflect current plans
- No other significant changes

Administrative Services

- \$114,600 in reduced one time or occasional expenses for new server, cost allocation study, creation of Section 115 trust, and ballot measure expenses
- \$10,000 increase to reflect more accurately costs for software maintenance
- \$25,000 Shift of expenses for property tax services from non departmental budget
- \$2,400 for California Intergovernmental Risk Authority (CIRA) Associated Risk Management Training
- \$30,000 for Compensation Study
- \$10,000 placeholder for Update of Staffing Assessment Study; this will be reviewed during the City Council Mid Year Budget Review

Planning

- \$91,800 in reimbursement of staff time for revenue-generating work on development projects (\$21,000) and grants (\$70,800)
- \$22,000 for monitoring of rental housing units from the Inclusionary Housing Fund

This item will be returned for Full City Council review and consideration at a future City Council meeting.

Building

The revenues from increased building permit fees, which are reflected in General Fund revenue discussed earlier, is the most significant change. This reflects both an increase in the level of fees to more closely reflect costs, with a projected \$100,000 increase in revenue from normal building activity. Another \$800,000 increase is anticipated from building of about half of the Canopy project. If other projects begin construction the revenues will increase further.

A normal year over the past ten years has averaged less than one new home per year and we are anticipating around 40+ this year and the same number next year before we drop back down to a normal year. There will be an associated increase of \$50,000 in expenses to cover the cost of the inspections needed for this project.

Engineering

The Engineering Department provides technical expertise to support the City's infrastructure such as streets, the water and sewer systems, and the storm water system. The biggest change in the budget is the proposed reorganization of the Public Works and Engineering Departments. The two departments will be combined when the Public Works Superintendent retires at the end of 2024 and will be called the Public Works Department. Upon retirement, the Public Works Superintendent position will be eliminated and replaced with a new Public Works Director/City Engineer. Between the two departments, the reorganization is estimated to save \$162,800 compared with the previous fiscal year.

These changes include reducing GHD on-call engineering consultant costs by \$145,000, mostly in the second half of the year when the new Public Works Director/City Engineer is hired. We will rely on the Police Chief to take the lead as the Traffic Engineer as provided for in the City's Municipal Code. The reductions in consultant costs will

result in slower response time to the public and other City departments, more reliance on the Public Works department head for questions pertaining to infrastructure within public right of way, attendance at fewer meetings, reliance on current staff for questions pertaining to engineering records, and not providing engineering consultation to the public for private property matters. Professional contract services line item is estimated to save approximately \$154,000 from previous year. (Note that this savings includes consultant services savings due to the reorganization described above.)

The Budget Committee added \$5,000 for Engineering assistance with the procurement of a new solid waste hauler.

Fire

- \$156,223 reduction in salary by not filling the Fire Chief position
- \$136,799 in contract expenses for Fire Chief contract with Gold Ridge Fire Protection District
- \$95,000 increase to fund contracts for costs related to fire consolidation with Gold Ridge.
- \$40,000 increase in firefighter expenses to expand coverage. The budget would also shift \$40,000 previously used for retention of firefighters to expand coverage. The goal is to fund two fire personnel at the fire station twenty-four hours a day, seven days a week to improve response times and increase safety for firefighters. This item is a placeholder in the FY 24 25 City Budget and a final report out will be provided by the Fire Ad Hoc Committee at a future City Council meeting for full Council consideration.
- \$20,000 increase in Equipment to replace essential radios.

The budget includes \$11,000 to continue the Map Your Neighborhood (MYN) program. The Budget Committee expressed concerns with this program including the need for clear goals, more reporting on results, and expanded outreach to neighborhoods.

The budget includes \$100,000 for uses to be determined.

The Fire Department is in a period of transition with the Council's decision to pursue consolidation with Gold Ridge, with the Fire Ad Hoc Committee leading the City's efforts. Additionally, passage of the Measure H fire sales tax earlier in 2024 will generate about \$600,000 in revenue. The Measure H budget allocates about half of these funds toward the lease payment on a new fire engine \$238,000, and toward an assessment of needs and options for an improved fire station \$60,000. The budget does not reflect plans for spending the remaining \$300,000. We anticipate revisiting the budget as part of discussions on consolidation.

Measure H also requires that the City commit 10% to 11% of our General Fund budget to fire services as a Maintenance of Effort – a requirement to ensure that Measure H funds add to rather than replace existing funding.

Police

- \$122,830 reduction in expenses for improvements in Police Department building and equipment funded by the Police Endowment.
- \$20,000 increase to fund assessment and initial improvements of City's Emergency Operation Center (EOC) and emergency response ability
- \$4,465 increase with shift of remaining FY 23-24 warming center funds to Police Department from Fire Department. The Council also approved an additional \$10,000 for warming/cooling center.
- \$11,500 increase with shift of a reduced contract for traffic and engineering to Police Department from Engineering (while reducing overall contract from \$23,000)
- \$8,000 increase (to \$16,000) to increase capacity for towing Recreational Vehicles

The City Council changes noted above include a shift of the Homeless Services Outreach contract (\$36,800) to the Police Department budget to manage the contract with West County Community Services (WCCS) for homeless outreach:

The Budget Committee discussed funding for two vacant positions in the Police Department, an Officer \$121,000 and a Dispatcher \$106,000. The budget includes funding for both positions.

Public Works

- \$218,213 reduction in salary due to numerous changes including retirement of Public Works Superintendent and consolidation of Public Works and Engineering Departments; the Engineering budget best explains the financial implications of the consolidation. The budget also reflects reallocating a Laborer to focus on water and sewer systems, which are funded by water and wastewater rates (see discussion below on Water and Wastewater funds). The position will no longer be funded by the General Fund, where the Laborer would support maintenance of City facilities.
- Also includes \$66,000 in reimbursement from grants and City's Building reserve fund for projects.
- \$64,000 reductions in maintenance-related contracts
- \$26,000 reduction in maintenance services and supplies
- \$52,000 increase in contract services with shift of West County Community Services Contract for Park Village from non-departmental budget to Public Works to better align responsibilities for contract with a Department. The contract includes a reduction of \$21,000.
- \$20,000 addition for Libby Park fencing materials at request of Budget Committee
- \$5,000 addition for more reflective sign poles to improve pedestrian crosswalk safety at request of Budget Committee

Public Works will explore the addition of more bike racks in the downtown area with funding from their budget.

Senior Center

• \$38,250 reduction with elimination of financial support for operations

Community Cultural Center

• \$76,600 reduction in support for general operation as the Center attempts to fully cover these costs without City assistance by January, 2025. The remaining \$58,300 is intended to provide six months of support during this transition. The majority of the Council requested the request and additionally supported review of the funding during the City Council mid year budget review.

The Council approved at their July 2, 2024 Council Meeting the Community Cultural Center Master Plan Project in the amount of \$85,000.00, from Fund 127, Flood Mitigation and approved \$70,000.00 for the SCCC Fire-Related Building Improvements, subject to a General Plan Consistency Finding by the Planning Commission, from Fund 127, Flood Mitigation.

Ives Pool

No significant change.

For the Senior Center, the Community Center, and Ives Pool, reallocating the time of a Public Works Laborer position as noted above to focus on the water and sewer systems, and reduced funding for maintenance contracts, may reduce support for the facility.

Non Departmental

- \$154,000 shift of costs for contracts to Departments to better reflect how costs relate to Department responsibilities, and to increase accountability for managing contracts
- \$116,525 increase to address pressing needs for computer and server replacement and to increase cyber security

Note Regarding Library

The Budget Committee discussed funding for the Library as a topic of interest. The City leases the Library building to the Sonoma County Library system, and is interested in renegotiating the lease. Historically, the City has paid for major mechanical repairs. While in the last five years we have not made major repairs, these will be needed in the future as with any building. The Library has paid for improvements to the interior.

In FY 23-24, the City coordinated with the Library to replace the roof and add a solar system. Total costs were \$707,000. A state grant fully paid these costs.

Changes in presentation and accounting

We have made some changes to the presentation of budget information this year to promote transparency. As noted in Footnote 11 in the table on General Fund Revenue Details, we have previously treated the payments to the General Fund from the Water and Sewer Funds as reimbursements which created the appearance of reducing General Fund expenses. This meant that the General Fund revenues and expenses were understated. We now record the reimbursements as revenues for the General Fund, providing a more accurate representation of revenues and expenses.

Additionally, in prior years we have counted some of the funds from voter-approved sales taxes as General Fund revenues. At the same time, we have accounted for other funds from these taxes not as revenue, but by reducing expenses in the Police and Public Works budgets, although this did not actually reduce expenses. This resulted in understating our actual General Fund revenues, and our actual expenses. We are now counting all of the revenues from these expenses as General Fund revenues.

Thus, readers may notice that the numbers in this budget book for prior years differ from the number in prior budget documents. While this may create some confusion, we believe that in the long-run this new method is a better way of accurately reflecting true revenues and expenses.

Water and Wastewater Funds

As discussed extensively in recent months, the City's water and wastewater systems are in poor shape. We have had <u>minor</u> failures, and want to avoid major problems which could leave residents without water or sewer service for days.

The Water and Wastewater Operating Funds rely mostly on rates paid by residents and businesses. Revenue from rates has been insufficient to cover operating costs, necessary significant capital investments, and sufficient levels of reserves. Over the next three years, we will need additional revenue of over \$9 million, with an approximate breakdown as:

- \$7.7M to cover operating deficits
- \$0.7M to fund essential capital projects
- \$0.8M to build reserves to a sufficient level, including high enough reserves to obtain debt to replace Well 4, which is showing signs of failure and is our highest-producing well

The Water Operating Fund had a minimal balance at the end of FY 23-24, while the Wastewater Operating Fund required a General Fund loan of \$1.1 million to cover its deficit.

In response, in June the City Council approved substantial rate increases. These will add about \$2.5 million in revenue between the two funds in the first year, and more in later years.

Additionally, earlier this year we completed a Cost Allocation Plan to update how we allocate City overhead costs. This analysis showed that we should reduce the General Fund charges to these funds by about \$714,000/year (\$510,233 for the Water Operating Fund, and \$204,112 for the Wastewater Fund). These budgets reflect those changes. The reduction in revenue to the General Fund is noted earlier in the discussion on General Fund revenues.

While painful, the rate increases reflect action we need to take to put our systems and finances in good shape. They are an example of forging a new path and becoming more fiscally responsible. It took years of low rates and deferred maintenance to create the challenges our systems face, and it will take time to make up for both maintenance and financial challenges.

We are taking steps to avoid future steep rate increases. These include:

- a. Better tracking revenues and expenses so we can adjust in a timely manner if needed
- b. Creating 'master plans' to help us make the most cost-effective investments in our systems
- c. Assigning one of our Public Works staff to provide more frequent maintenance of our systems, which should lower our costs and the need for higher rates
- d. Committing to complete Cost Allocation Plans more frequently at least every three years to ensure that the Water and Wastewater Operating Funds are paying for their fair share of City overhead expenses, and no more.

With these actions we can improve the reliability of the water and wastewater systems, improve their financial conditions, and increase public confidence in our financial management practices.

A Final Note

As City Manager, I will continue to evaluate this budget as our financial situation evolves and affects our responsibilities to our staff and our community. Though much is beyond the City's influence, we will maintain a firm grasp on what falls within our control with a commitment to prudent, conscientious financial management. We will provide transparent and regular reporting to the Council and public.

Through robust community outreach, we will together ensure that diverse perspectives are heard and respected. Although we have made progress in managing our resources and services, we still have much to do.

I would like to thank the City Council for your leadership and our Executive Team and the entire staff of the City for providing outstanding services to our community. While we have challenges before us, your leadership and strong commitment to this wonderful community will create a path forward to a bright future.

I would like to express my appreciation for the hard work of the Budget Committee – Vice Mayor Zollman and Councilmember Maurer. They have spent extensive time reviewing the budget, and making improvements. Serving on the Committee requires a serious commitment of time and energy, and the budget is better for their deep engagement.

In addition, a budget requires countless hours of teamwork, collaboration, and patience to produce. The Department Directors' dedication, expertise, and willingness to continue to adapt to evolving circumstances in

preparing this budget is a testament to their commitment to this organization and to the community. I recognize that this year's budget was challenging to develop and greatly appreciate this team's professionalism and commitment.

I would also like to thank Mary Gourley, the Assistant City Manager and City Clerk, for her steadfast assistance. Ana Kwong, the Administrative Services Director who has provided extensive support and many long hours to complete this effort. My thanks extend to her as well, and to Miko Lim of her team for his behind-the-scenes hard work.

Most of all, thank you to the residents and businesses of Sebastopol. While not all will agree with every aspect of this budget, it is an honor to serve this community of thoughtful, engaged, and often passionate residents. I'm both excited and optimistic for the future as we continue on this journey together.

Don Schwartz City Manager

SEBASTOPOL POLICE DEPARTMENT

Memorandum

Ronald Nelson Chief of Police

To: Budget Committee

From: Chief Ron Nelson

Date: July 3, 2024

Subject: SAFE Team Model Information

The SAFE program is a collaborative effort based on the CAHOOTS model deployed in Eugene, Oregon, which is the leading model for emergency crisis intervention and prevention.

The goal of the SAFE team is to address crisis response, prevention and intervention for our most vulnerable community members experiencing mental health issues, substance abuse issues and homelessness. This team is made up of civilian first responders, who will respond to and proactively address calls for service that have traditionally burdened law enforcement, emergency medical services and health care providers.

Services provided by SAFE include responding to people who are under the influence of drugs or alcohol, in need of treatment for mental illness, or who need shelter by providing counseling and transportation to the appropriate location. The team also addresses minor medical complaints that do not require emergency room care. Left untreated, some of these medical conditions can become severe. The SAFE team is supported by a Coordinator, who manages referrals to the various social and mental health programs in Sonoma County. The SAFE team is a community resource that runs 24 hours per day, 7 days per week in the partner jurisdictions.

Calls for service involving mental health, addiction, and homelessness account for a significant number of calls to the Sebastopol police department. Our officers estimate that approximately 50% of their current workload is related to dealing with the homeless and/or individuals with mental health issues.

Our Fire Department is also impacted by calls for service relating to medical aids for these individuals, many of which would be eliminated with a SAFE program. If the City had a SAFE program, these calls could be responded to by a team with the tools, resources, and knowledge to address the unique needs of our most vulnerable community members more effectively.

The SAFE team provides 3 main services to the community:

- Emergency response for issues relating to mental health, addiction, and homelessness
- Non-emergency response for people in need
- Proactive community outreach

SAFE team members are accompanied by police officers to calls for service only if a person is armed, believed to be in danger of causing harm to themselves or others, or if emergency medical care is needed. The SAFE team does not provide emergency medical care or perform involuntary mental health detention.

The team works proactively to address low level issues and provides preventative outreach to help ensure individuals don't end up needing a higher level of care. This program is intended to benefit all public safety by keeping police officers, firefighters, and paramedics available for appropriate emergencies and to lessen impacts on local ER's.

In 2023, the Petaluma's Chief of Police estimated that the SAFE program lowered the amount of calls police needed to respond to by 5% of their total annual call volume; and that individuals who would have been booked into the county jail were diverted through the use of the team; and trips by ambulance to an emergency room were able to be diverted through the use of the team, who is able to render some basic first aid and bandaging services with the EMT on board. The teams also provide transports of individuals to various service providers including hospitals, clinics, the Redwood Gospel Mission, hotels, and transportation hubs. The Petaluma SAFE model has expanded into Rohnert Park, Cotati, and Sonoma State University who contracted together, independent of Petaluma PD, through combined funding and an MOU. SAFE allows officers time to address more traditional policing activities, such as foot patrols, traffic enforcement, patrolling in neighborhoods and business areas which translates to crime prevention, and community policing activities. More importantly, it provides our most vulnerable with a more effective, relevant response model staffed by a team of people with specialized training for meeting their specific needs than is provided by a traditional law enforcement response.

Vice Mayor Zollman and I met with Petaluma People's Services Center to determine benefits of collaborating with PPSC to leverage existing behavioral health programs and ensure a seamless referral to an established continuum of care. In conversations with the Executive Director of Petaluma People's services Center, Elece Hempel, the possibility exists for them to expand their program services for Sebastopol should we be able to fund it. The organization currently has contracts with and provides services for the cities of Petaluma and San Rafael separately, and Rohnert Park, Cotati, and Sonoma State University combined and sharing the costs, with substantial financial support from the County. For perspective, Cotati, who is very similar to us, funds \$150,000 per year for their share of costs between the three agencies. Their model provides homeless outreach services as well as transportation to services for unhoused, crisis intervention services for those experiencing mental health episodes, and they can be dispatched to situations without police assistance, or in conjunction with police response if the circumstances dictate based upon their operating procedures and their assessment of the situation at the time they are notified.

Based on the information provided by Ms. Hempel, if Sebastopol were to solely fund a SAFE team, the approximate costs for a full 24/7/365 service model would be \$1.2 million per year. A 40-hour a week team would cost approximately \$270,500 per year which includes all operating expenses (salary + benefits for 2 employees; maintenance, fuel, insurance for the van; supplies and equipment for the team, etc.). Her estimate is that it costs \$130 per hour all-inclusive to fund a van staffed with the Crisis Intervention Trained worker, and a Mobile Crisis Medic that is EMT trained and certified. One-time startup costs to purchase and outfit a van, and to purchase necessary equipment are estimated at \$175,000.

Potential offsets to funding the model on our own would be explored through a possible shared model with another agency and community partners, exploring and obtaining grant funding, and attempting to procure a share of Measure O mental health funds.

Cities which have implemented SAFE, including Petaluma, Rohnert Park, and Cotati have found the program highly beneficial and increased the effectiveness of their Police Departments. They have not experienced any direct cost savings from SAFE.



GOVERNMENT FINANCE OFFICERS ASSOCIATION

Distinguished Budget Presentation Award

PRESENTED TO

City of Sebastopol California

For the Fiscal Year Beginning

July 01, 2023

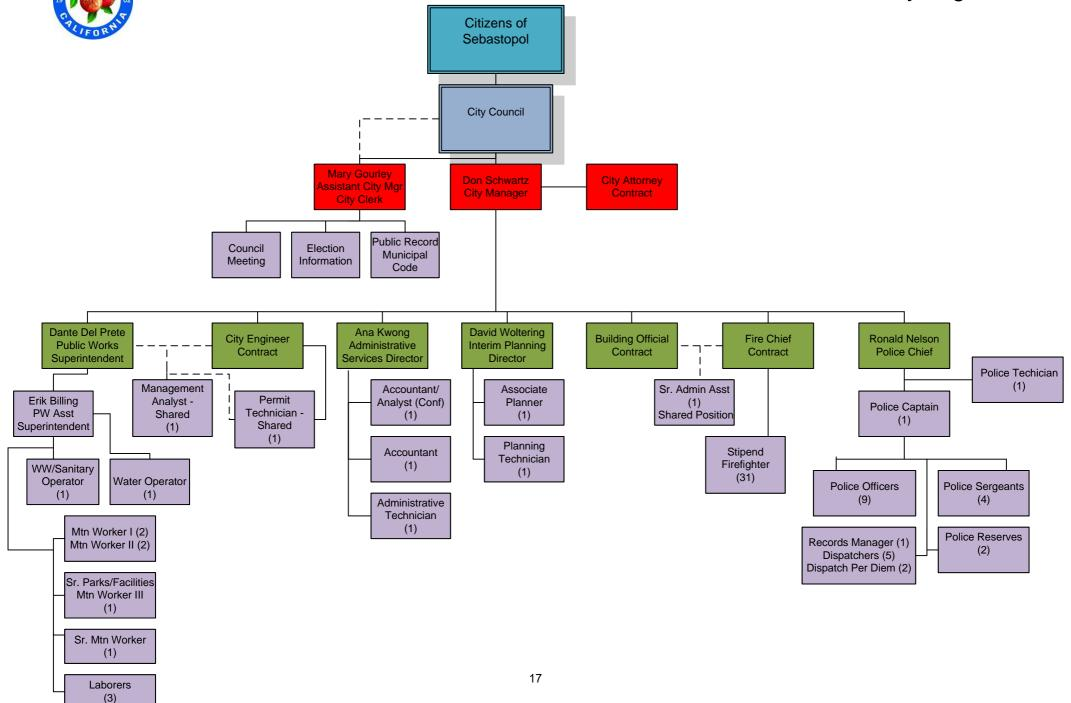
Executive Director

Christopher P. Morrill

OF TORNER

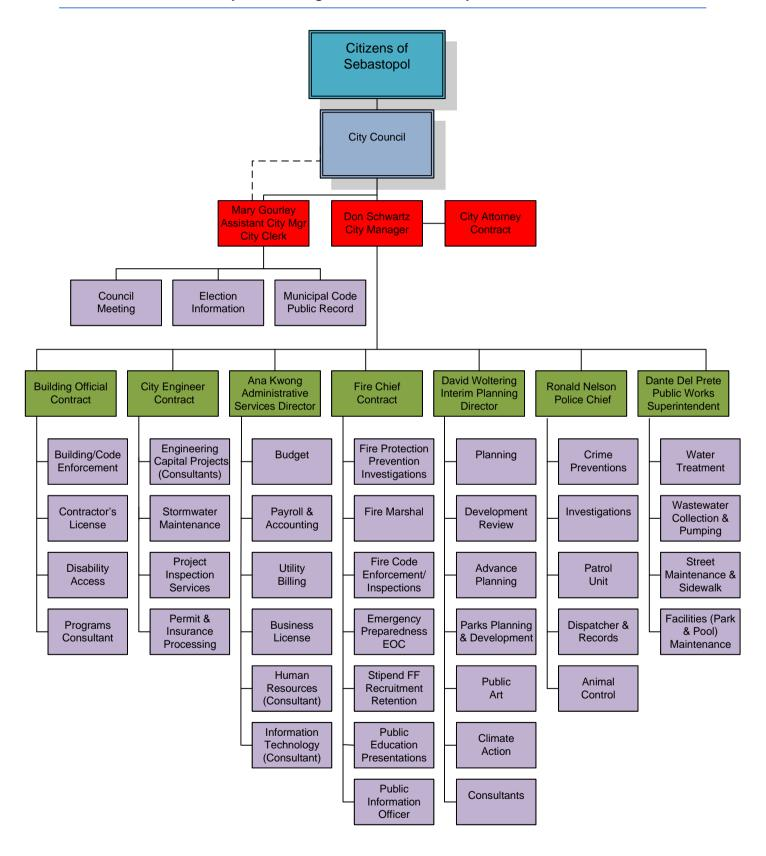
City Wide Organization Chart by Allocated Position

FY 2024-25 Adopted Budget City Organization





City Wide Organization Chart by Function





STATISTICS

Date of Incorporation 1902 Council/City Manager **Form of Government** Estimated Population as of January 1, 2023 7,348 **Area in Square Miles** 1.853 **Fire Protection** 2023 Number of Full Time Equivalents 2.5 Number of Volunteers 30 Calls for Service (2023 Calendar Year) 1,331 Fire Inspections (2023 Calendar Year) 140 **Police Protection** Sworn Police Officers 14 Civilian Employees 8 Calls for Service (2023 Calendar Year) 15,552 Adult Arrests (2023 Calendar Year) 315 **Water and Sewer Utility Active Residential Accounts** 2,489 **Active Commerical Accounts** 473 Average Daily Water Consumption (2023) 791,781 **Ground Storage Capacity (gallons)** 7.5 million Elevated Storage Capactiy (gallons) 0- no elevated tanks Ground Water Production Capacity (gallons per day) 3,230,000 Pump Capacity (gallons per minute) 2,300 Waste Water Treatment Capacity (gallons per day) 840,000 **Building Permits** 432 Residential Building Permits (2023 Calendar Year) 24,309,940 Residential Assessed Valuation **Commerical Building Permits** 46 Commercial Assessed Valuation 3,331,940

City Council Policy

CITY BUDGET COMMITTEE (STANDING COMMITTEE) Budget Process

PURPOSE:

Once a year, the City Council approves a budget that outlines the policies and fiscal actions to be taken by the City. The Budget Committee is a standing committee that reviews the proposed operating and capital budget each fiscal year and makes a recommendation on the budget to the City Council for final enactment. The budget process is structured each year to achieve the fiscal and policy goals for the upcoming fiscal year as well as periodically review and provide policy guidance to staff related to budgetary analysis and fiscal action plans and provide reports to the City Council for review and or action.

This committee shall consider and make recommendations to the Council on matters relating to:

- Revenues
- Expenditures
- Capital Improvement projects
- Fiscal Planning and Policies;
- Taxes and Fees;
- Investment Policy;
- Debt; and
- Such related fiscal issues as may be referred to it by the Council.

COMMITTEE MAKE UP:

The Budget Committee shall consist of the following:

- Two Councilmembers appointed by the City Council through Council Committee Assignments
- City Manager
- Assistant City Manager/City Clerk
- Administrative Services Director

POSTING OF AGENDAS:

Whether or not a regular meeting schedule is adopted, an agenda shall be posted for each standing committee meeting not later than 72 hours before any meeting.

PUBLIC INVOLVEMENT:

Public involvement shall be encouraged in the annual budget decision-making process through Standing Committee meetings, public hearings, public outreach, and the dissemination of accessible information. Public participation efforts will allow the City to improve performance by identifying public needs, priorities and service delivery expectations. Increased public involvement will allow the City to be more responsive to community needs, thereby increasing the value that the public receives from City government.

ATTENDANCE BY COUNCILMEMBERS NOT ON THE COMMITTEE:

Members of the Council who are not members of a standing committee may attend any open and noticed meeting of a standing committee provided that they act only as observers. It is suggested that Members do not make any comments.

REQUESTS OF STAFF:

Standing Committee Councilmembers may request research from staff on new ideas to allow them to report back to the standing committee and if the standing committee supports the idea, the idea will be presented to City Council for direction or a vote.

BUDGET PROCESS: The budgeting process has four parts. The budget is: 1) prepared, 2) approved, 3) adopted, and 4) executed.

A fiscal year begins July 1 and ends June 30. From February to June, every year, City staff, the Mayor and City Council work together to create a balanced budget by June 30, as required by law.

PROPOSED BUDGET COMMITTEE PROCESS:

- 1. The City administrative team will be responsible for producing an initial recommended draft Budget to submit to the Budget Committee. The administrative team will consist of the City Manager, Assistant City Manager/City Clerk, and Administrative Services Director.
- 2. Department Directors will submit departmental budgets each year to the Administrative Services Director upon established timelines.
- 3. Upon receipt of the departmental budget requests, the Administrative Services Director will prepare a draft budget document to be used for review by the City administrative team.
- 4. This team will meet with Department Heads as needed, consider departmental budgetary requests as appropriate, and complete any other steps needed to provide the Budget Committee with an initial recommended draft Budget. The initial recommended draft Budget will be accompanied by a written report to the Budget Committee, providing an overview of the budget, summarizing any specific challenges presented by that year's budget, summarizing changes made by the Team to Departmental budgets; and identifying any unresolved issues to be addressed by the Budget Committee. The information submitted to the Budget Committee will include any background information the City administrative team believes will be relevant to the Budget Committee's decision-making regarding unresolved issues to be addressed by the Budget Committee. This initial draft Budget submitted to the Budget Committee will include draft versions of all portions of the final Budget for the year. This step will be an internal City staff process to be completed before Budget Committee meetings begin.

The Budget Committee will receive the initial recommended draft Budget produced by the administrative team, and will meet to discuss the recommendations of the administrative team. The Budget Committee will not hold individual meetings with Department Directors unless specifically requested by the Budget Committee. The Budget Committee will rely on the internal City staff process to do the necessary research and analysis to support the recommendations in the initial recommended draft Budget, and will focus on reviewing that document as well as any other materials provided by the administrative team, and addressing any unresolved issues. The Budget Committee will review and revise the initial recommended draft Budget as needed, and will produce a final draft Budget to be presented to the City Council at a duly noticed public hearing for discussion, review, and approval.

In addition to the process above, the Administrative Services Director shall be responsible for:

- 1. Prepare a Budget Calendar for Fiscal Year Budget and take to City Council for approval
- 2. Request budget input from all Department Directors
- 3. Request budget input from Community Benefit Grant Applicants
- 4. Prepare a draft budget as listed above
- 5. Shall be responsible for publishing all the notices required by Government Statue.
- 6. Shall be responsible for monitoring budget expenditures during the budget year and notifying the Council of the need to make any budget changes required after adoption.

Budget Timeline

The budget serves as the City's strategic blueprint for delivering efficient services and managing the revenues that sustain them. It is a pivotal element in the City's framework for financial planning, management, and oversight. As a financial roadmap, the budget outlines the anticipated revenue and expenditures for the fiscal year, aiming to provide a transparent, coherent, and comprehensive financial strategy to achieve the City's aspirations and objectives.

The schedule below is the summary of the public planning and reporting meetings for the current budget cycle. The outline below details Sebastopol annual budget cycle. All dates are subject to change by the City Council.



City of Sebastopol

FISCAL YEAR 2024-25



This section is reserved for outlining the **City of Sebastopol City Council Goals**and Priorities, which are currently under development
The FY24-25 Budget includes designated funds for a session to establish these goals and priorities.



GENERAL FUND FINANCIAL SCHEDULE

	2022-23	2023-24 Adopted	2023-24 Adjusted	2023-24 Estimated	2024-25 Adopted	\$ Inc/(Dec) Adopted vs Adjusted	% Change Adopted vs Adjusted
Description	Actual	Budget	Budget	Actual	Budget	Budget	Budget
OPERATING REVENUE	2 202 247	2 244 622	2 2 4 4 5 2 2	2 444 222	2 522 222	270 100	44.70/
Property Tax	3,293,347	3,241,600	3,241,600	3,441,000	3,620,000	378,400	11.7%
Real Property Transfer Tax	49,530	50,000	50,000	40,000	40,000	(10,000)	-20.0%
Sales Taxes	4,718,318	4,794,560	4,794,560	4,536,000		(230,635)	-4.8%
User Taxes	858,334	908,000	908,000	865,900	887,175	(20,825)	-2.3%
Transient Occupancy Tax	544,128	500,000	500,000	506,000		19,000	3.8%
Franchise Fees	468,871	410,000	410,000	490,000		92,250	22.5%
Licenses & Permits	709,578	439,500	439,500	482,500	1,442,500	1,003,000	228.2%
Fines & Special Assessments	51,623	47,500	47,500	70,200		19,200	40.4%
Intergovernmental Revenues	2,068,971	16,700	16,700	433,710		6,190	37.1%
Interest & Rents	31,471	96,000	96,000	123,450		36,250	37.8%
Charges for Services	182,938	124,100	124,100	122,530		12,700	10.2%
Miscellaneous Revenue	788,352	130,500	130,500	120,010	183,225	52,725	40.4%
Cost Allocation Plan	2,189,693	2,476,141	2,476,141	2,476,141	1,761,797	(714,344)	-28.8%
Transfers In	102,500	102,000	102,000	112,000	425,951	323,951	317.6%
TOTAL REVENUES	16,057,653	13,336,601	13,336,601	13,819,441	14,304,463	967,862	7.3%
OPERATING EXPENDITURE							
10 - City Council	503,256	212,311	212,311	202,615	198,625	(13,686)	-6.4%
11 - City Manager	340,598	472,139	672,139	471,412	698,885	26,746	4.0%
12 - City Attorney	461,932	645,240	645,240	759,135	647,900	2,660	0.4%
13 - City Clerk	424,717	426,745	426,745	403,857	430,771	4,026	0.4%
14 - Finance	1,218,805	1,401,180	1,401,180	1,328,543	1,436,923	35,743	2.6%
21 - Planning	596,114	643,456	643,456	542,434	616,426	(27,030)	-4.2%
22 - Building	248,051	249,279	249,279	237,689	302,220	52,941	21.2%
23 - Engineering	515,766	584,197	584,197	586,898	553,020	(31,177)	-5.3%
31 - Fire & Prevention	1,302,704	1,553,903	1,553,903	1,287,858	1,535,910	(17,993)	-1.2%
32 - Police	5,002,699	5,477,732	5,477,732	5,224,185	5,366,488	(111,244)	-2.0%
40 - Senior Center	64,732	69,572	69,572	74,722	41,038	(28,534)	-41.0%
41 - Public Works	1,672,896	1,873,794	1,873,794	1,726,216	1,769,079	(104,715)	-5.6%
42 - Community Center	442,528	322,830	322,830	318,465	169,724	(153,106)	-47.4%
43 - Ives Pool	146,925	275,355	275,355	281,655	297,301	21,946	8.0%
00 - Non Departmental	280,357	289,000	289,000	239,454	191,645	(97,355)	-33.7%
Debt Service Payments	254,140	265,903	265,903	208,043	446,094	180,191	67.8%
Transfers Out	167,572	251,500	251,500	151,500	300,000	48,500	19.3%
Wastewater Fund Loan ⁽¹⁾	107,372	231,300		1,100,000	_	10,500	0.0%
Transfers Out - Library Project - Phase 1	60,591	-		294,902	_		0.0%
Transfers Out - Library Project - Phase 2	00,391	_	<u> </u>	351,633	_		0.0%
Transfer Out - Police Donation	_	_		270,212	_		0.0%
TOTAL EXPENDITURES	13,704,385	15,014,136	15,214,136	16,061,428	15,002,049	(212,087)	-1.4%
	25,7 € 1,5 € 5	25,62 1,256	13,111,120	10,001,120	25,002,015	(===,001)	21170
Net General Fund Surplus/(Deficit) (2)	2,353,268	(1,677,535)	(1,877,535)	(2,241,987)	(697,586)	1,179,949	
Beginning Unassigned Fund Balance	3,450,550	5,808,703	5,808,703	5,808,703	3,566,716		
Ending Unassigned Fund Balance	5,808,703	4,131,168	3,931,168	3,566,716	2,869,130		
RESERVE							
Policy Reserve Level (Minimum-15%)	2,055,658	2,252,120	2,282,120	2,409,214	2,250,307		
Actual Reserve Level	42.4%	27.5%	25.8%	22.2%	19.1%		
, total iteserve bever	72.7/0	21.3/0	0	22.2/0	13.1/0		
Policy Reserve Level (Goal-20%)	2,740,877	3,002,827	3,042,827	3,212,286	3,000,410		
Actual Reserve Level	42.4%	27.5%	25.8%	22.2%	19.1%		
(1) This is general fund loaning \$1.1M to the wa							
(2) Operating deficit without loan is \$1.14M for	FY23-24						

GENERAL FUND REVENUES DETAILED The information pertaining to each footnote is located in the section that follows the transfers schedule \$ Inc/(Dec) % Change 2023-24 2023-24 2023-24 2024-25 Adopted vs Adopted vs 2022-23 **Estimated Adopted Adjusted Adopted Adjusted Adjusted Actual Budget Budget Budget Budget Budget Revenue Categories Actual** 3000 - Property Tax Secured / Unsecured 2,315,600 2,595,000 279,400 2,384,387 2,315,600 2,485,000 12.1% 3002 - Real Property Transfer Tax 49,530 50,000 50,000 40,000 40,000 -10,000 -20.0% 1,025,000 3004 - Property Tax in Lieu of VLF 908,960 926,000 926,000 956,000 99,000 10.7% 3,342,877 3,291,600 3,291,600 3,481,000 3,660,000 368,400 11.2% **Property Tax** 3010 - Sales Tax-Bradley Burn 2,255,817 2,306,000 2,306,000 2,171,000 2,173,000 -133,000 -5.8% 760,000 -29,060 780,207 789,060 789,060 750,000 -3.7% 3011 - Sales Tax-1/4 cent (T) 3012 - Sales Tax-1/2 cent (Q) 1,572,895 1,586,000 1,586,000 1,509,000 1,520,125 -65,875 -4.2% 3014 - Sales Tax-Prop 172 109,400 113,500 113,500 106,000 110,800 -2,700 -2.4% 4,718,318 4,794,560 4,794,560 4,536,000 4,563,925 -230,635 -4.8% **Sales Taxes** 3020 - Transient Occupancy Tax 544,128 500,000 500,000 506,000 519,000 19,000 3.8% 3050 - Garbage Franchise 260,922 215,000 215,000 294,000 301,350 86,350 29.4% 3051 - PG&E Franchise 113,597 120,000 120,000 121,000 124,025 4,025 3.3% 3052 - Cable TV Franchise 94,352 75,000 75,000 75,000 76,875 1,875 2.5% 468,871 410,000 490,000 502,250 92,250 22.5% **Franchise Fees** 410,000 7,710 3055 - Vehicle in lieu Tax 6,000 6,000 10,000 10,000 4,000 66.7% 421,904 422,000 422,000 418,200 428,600 6,600 3056 - UUT PG&E 1.6% 132,000 128,652 132,000 132,000 135,300 3,300 2.5% 3057 - UUT Sonoma Clean Power 3058 - UUT Garbage 84,878 85,000 85,000 96,000 98,400 13,400 15.8% 57,239 57,000 3059 - UUT Cable 57,000 75,000 76,875 19,875 34.9% 3060 - UUT Misc 156,671 204,500 204,500 133,200 136,500 -68,000 -33.3% 3061 - UUT (AB-1717) 1,280 1,500 1,500 1,500 1,500 0.0% -0 858,334 908,000 908,000 -20,825 -2.3% **User Taxes** 865,900 887,175 3101 - Business License 145,992 135,000 135,000 140,000 140,000 5,000 3.7% 5,443 2,500 2,500 0.0% 3102 - Business License-Late Fees 2,500 2,500 -0 558,093 300,000 340,000 1,300,000 1,000,000 333.3% 3103 - Building Permits 300,000 50 2,000 2,000 -100.0% 3104 - Pet Shelter Release Fee -2,000 709,578 439,500 1,442,500 1,003,000 **Licenses & Permits** 439,500 482,500 228.2% 3105 - Vehicle/ Criminal Code Fines 10,388 15,000 15,000 15,000 13,700 -1,300 -8.7% 18,000 11,000 3106 - Parking Fines 18,378 11,000 18,000 7,000 63.6% 3107 - RBS Training Fees 12,800 12,000 12,000 13,200 12,000 -0 0.0% 5,735 5,000 5,000 5,000 3110 - Business License - DSA 70% \$1 5,000 -0 0.0% 3202 - State Mandated Cost Reimb 4,322 4,500 4,500 19,000 18,000 13,500 300.0% **Fines & Special Assessments** 51,623 47,500 47,500 70,200 66,700 19,200 40.4% 3203 - POST Reimb 3,096 2,700 2,700 2,700 2,700 -0 0.0% 3204 - Casino Mitigation 19,149 14,000 14,000 19,380 20,190 6,190 44.2% 0.0% 3206 - County Grant -0 -0 -0 60,000 -0 -0 -0 3207 - State Grant 395,493 -0 -0 351,630 -0 0.0% 1,651,233 -0 -0 -0 -0 0.0% 3209 - Federal Grant -0 **Intergovernmental Revenues** 2,068,971 16,700 16,700 433,710 22,890 6,190 37.1%

GENERAL FUND REVENUES DETAILED The information pertaining to each footnote is located in the section that follows the transfers schedule \$ Inc/(Dec) % Change 2023-24 2023-24 2023-24 2024-25 Adopted vs Adopted vs 2022-23 **Adopted Adjusted Adjusted Adopted Adjusted Estimated Revenue Categories Budget Budget** Actual **Budget Budget** Actual **Budget** 3300 - Interest Income -21,286 45,000 45,000 70,000 77,000 32,000 71.1% 3301 - Cell Tower Lease Rental 39,608 41,200 41,200 41,200 43,000 1,800 4.4% 2,974 2,300 0.0% 3302 - City Property Rental - Little League 2,300 2,300 2,300 -0 3304 - City Property Rental - Parking Space 500 -0 500 500 500 500 0.0% 3305 - City Property Rental - Palm Ave 3,000 2,000 2,000 2,250 2,250 250 12.5% 2,200 3401 - Plaza and Special Event Fees 6,675 5,000 5,000 7,200 44.0% 7,200 **Interest & Rents** 31,471 96,000 96,000 36,250 37.8% 123,450 132,250 3404 - Credit Card Transaction Fee 177 -0 -0 1,000 1,000 1,000 0.0% 7,407 8,000 8,000 5,000 5,000 -3,000 -37.5% 3405 - Finance Fee 3406 - Pet Shelter Release Fee -0 1,900 1,900 -0 -0 -1,900 -100.0% 57,534 30,000 30,000 30,000 40,000 10,000 33.3% 3425 - Fire Dept Fees 3426 - Planning Fees 44,217 25,000 25,000 25,000 21,000 -4,000 -16.0% 3427 - Special Projects Plans/Specs 200 500 -100.0% 500 -0 -0 -500 3428 - GIS Fees 460 200 200 -0 -0 -200 -100.0% 30,000 -0 3441 - Encroachment Permits Fee 27,074 30,000 30,000 0.0% 30,000 3442 - Grading Permit Fee 1,032 500 500 1,030 1,000 500 100.0% 400.0% 8,940 1,500 7,000 7,500 6,000 3445 - Public Works Services 1,500 3502 - Police Services 17,240 15,000 15,000 15,000 18,000 3,000 20.0% 3504 - Impounded Vehicle Release Fee 2,240 2,500 2,500 1,800 1,800 -700 -28.0% 3505 - Police Reports Copy Fee 3,878 2,000 2,000 4,000 4,000 2,000 100.0% 3,400 -0 -0 -0 -0 -0 0.0% 3506 - Police False Alarms Fee 3507 - Police OT Reimbursement 9,139 7,000 7,000 2,700 7,500 500 7.1% **Charges for Services** 182,938 124,100 124,100 122,530 136,800 12,700 10.2% 31,222 10,000 10,000 -0 0.0% 3801 - Sales of Surplus Equipment 10,000 -0 3804 - Insurance Claims 224,633 5,000 5,000 450 500 -4,500 -90.0% 9,178 -0 100 100 0.0% 3805 - Miscellaneous Income 100 -0 3806 - Donations & Contributions 427,775 -0 -0 500 500 500 0.0% 40.0% 14,100 10,000 10,000 14,000 14,000 4,000 3807 - Rebates

105,500

130,500

2,476,141

13,336,601

102,000

105,500

130,500

2,476,141

13,336,601

102,000

104,960

120,010

2,476,141

13,819,441

112,000

81,445

788,352

2,189,693

16,057,653

102,500

3810 - Pool Expense Reimbursement

3998 - Cost Allocation Plan

Miscellaneous Revenue

3999 - Transfers In

Total Revenue

158,125 ¹⁰

183,225

1,761,797 ¹¹

14,304,463

425,951 ¹²

52,625

52,725

-714,344

323,951

967,862

49.9%

40.4%

-28.8%

317.6%

7.3%

Description	2022-23 Actual	2023-24 Adopted Budget	2023-24 Adjusted Budget	2023-24 Estimated Actual	2024-25 Adopted Budget	\$ Inc/(Dec) Adopted vs Adjusted Budget	% Change Adopted vs Adjusted Budget
TRANSFERS IN/(OUT)							
Transfer in							
From Building, Facilities & Infra Reserve (Fund 103)		-	-	-	41,400	41,400	0.0%
From Vehicle Abatement (Fund 125)	-	2,000	2,000	2,000	4,500	2,500	125.0%
From Inclusionary Housing (Fund 205)					22,000	22,000	0.0%
From Police Grant (Fund 209)	107,373	100,000	100,000	110,000	120,000	20,000	20.0%
From Measure H (Fund 248)		-	-	-	238,051	238,051	0.0%
3999 - Transfers In	107,373	102,000	102,000	112,000	425,951	323,951	317.6%
Transfer out							
To Retirement Fund	-	(100,000)	(100,000)	-	-	100,000	-100.0%
To Police Endowment Fund	-	-	-	(270,212)	-	-	0.0%
To Sewer Fund	-	-	-	(1,100,000)	-	-	0.0%
To Capital Project Fund	-	(151,500)	(151,500)	(798,035)	-	151,500	-100.0%
To Building, Facilities & Infra Reserve (Fund 103)	-	-	-	-	(150,000)	(150,000)	0.0%
To Equipment, Technology & Vehicle (Fund 104)	-	-	-	-	(150,000)	(150,000)	0.0%
4999 - Transfers Out	(0)	(251,500)	(251,500)	(2,168,247)	(300,000)	(48,500)	19.3%
TOTAL TRANSFERS	107,373	(149,500)	(149,500)	(2,056,247)	125,951		

General Fund Revenue Footnotes:

Footnote – Item#1

The projected revenue is estimated based on the current year's collections, which reflect fewer sales with high interest rates. We anticipate continuation of this situation in FY 24-25.

Footnote – Item#2

The sales tax figures are derived from the latest information provided by our sales tax advisor.

Footnote – Item#3

The TOT is calculated based on the collections for FY 23-24, with a 2.5% inflation factor for FY 24-25.

Footnote – Item#4

Franchise collections are based on current year's collections, adjusted with a 2.5% inflation factor

Footnote – Item#5

UUT collections are based on current year's collections, adjusted with a 2.5% inflation factor

Footnote – Item#6

We are estimating an increase of \$100,000 in revenues from building fees from increased fees that better cover costs for the normal level of activity. We are estimating an additional \$800,000 in revenues from anticipated building of the Canopy project, along with the fee increase to better cover costs.

Footnote – Item#7

Reimbursement from State for Police Dept for Racial Identity Profiling Act.

Footnote - Item#8

Do not anticipated County grants received in FY 23-24 for warming center (\$10,000) and EIFD (\$50,000).

Footnote - Item#9

FY 23-24 reflects one-time state grant for Library improvements

Footnote - Item#10

Ives Pool utility reimbursement. Cost housed in Ives Pool budget

Footnote - Item#11

The water and sewer funds pay for a portion of City administrative costs that are funded through the General Fund. These costs include Finance, City Manager, City Clerk, HR, and others. The City recently reviewed the method for calculating that payment. That review showed that the water and sewer funds should pay \$714,000 less to the General Fund, as shown in the table.

In the past, such reimbursements were treated as a reduction in General Fund expenses. We now record these reimbursements as revenues for the General Fund, providing a more accurate representation of revenues and expenses.

Footnote – Item#12

Transfer in from various non governmental and special revenue funds as indicated in the grid below.

		TR	ANSFERS II	N FROM V	ΑI	RIOUS FU	NDS			
			103			104			125	
	100		Building Facilities &			Equipment			Vehicle Abatement	
	Gener	al Fund	Infrasti	Infrastructure		Technolo	gy Vehicle		F	und
	Money In	Money Out	Money In	Money Out		Money In	Money Out		Money In	Money Out
	41,400	(300,000)	150,000	(41,400)		150,000	-			(4,500)
	4,500									
	22,000									
	120,000									
	238,051									
Total	425,951	(300,000)								
			20	05		2	09		2	248
			Inclusiona	ry Housing		Supplemental Police			Measure H Fir	
			Fu	Fund		Grant		Services		vices
			Money In	Money Out		Money In	Money Out		Money In	Money Out
				(22,000)			(120,000)			(238,051)



BUILDINGS, FACILITIES & INFRASTRUCTURE RESERVE FUND

DESCRIPTION	2022-23 Actual	2023-24 Adopted Budget	2023-24 Adjusted Budget	2023-24 Estimated Actual	2024-25 Adopted Budget	\$ Inc/(Dec) Adopted vs. Adjusted Budget	% Change Adopted vs. Adjusted Budget
OPERATING REVENUE							
Interest & Rents	6,519	2,000	2,000	50,000	50,000	48,000	2400.0%
Donations/Contributions	-0	-0	-0	20,000	-0	-0	0.0%
Transfers In	-0	-0	-0	-0	150,000	150,000	0.0%
TOTAL REVENUE	6,519	2,000	2,000	70,000	200,000	198,000	0.0%
OPERATING EXPENSES							
Contracted Services	23,006	-	-	-	10,000	-10,000	0.0%
Council Objectives	-	-	-	-	-	-0	0.0%
Transfers Out - Staff Support	61,334	235,500	235,500	61,785	20,000	-215,500	0.0%
Transfers Out - General Fund Pool Heater	-	-	-	-	41,400	41,400	0.0%
Capital Outlay	-	-	-	-	-	-0	0.0%
TOTAL OPERATING EXPENSE	84,340	235,500	235,500	61,785	71,400	-184,100	-78.2%
NET BUDGETARY RESULT	(77,821)	(233,500)	(233,500)	8,215	128,600		
Addition/(Use) of Reserves	(77,821)	(233,500)	(233,500)	8,215	128,600		
Beginning Fund Balance (Estimated)	981,241	903,420	903,420	903,420	911,635		
Ending Fund Balance (Estimated)	903,420	669,920	669,920	911,635	1,040,235		

Detail-Buidling, Facilities & Infrast	ructure						
Budget Expenditures							
Account Number	2022-23 Actual	2023-24 Adopted Budget	2023-24 Adjusted Budget	2023-24 Estimated Actual	2024-25 Adopted Budget	\$ Inc/(Dec) Adopted vs. Adjusted Budget	% Change Adopted vs. Adjusted Budget
4210 - Contracted Services	23,006	-	_	23,215	10,000	10,000	0.0%
4999 - Transfers Out	61,334	235,500	235,500	61,785	61,400	(174,100)	-73.9%
5100 - Capital Outlay	-	-	-	-	-	-	0.0%
TOTAL	84,340	235,500	235,500	85,000	71,400	(164,100)	-69.7%
Pool Heater	-			-	41,400		
0133-23.10 Sunset Ave at Taft, Analy HS	70,000			-	-		
0133-23.10 Sunset Ave at Taft, Analy HS - Donation	20,000			-	-		
0213-20.05 Youth Annex ADA Upgrades	7,500			27,785	5,000		
0214-20.07 City Hall ADA Upgrades	101,500			7,500	20,000		
0215-22.04 ADA Transition Plan Building Improvements Environmental Assessment	26,000			26,500	5,000		
0426-23.08 NEW: Burbank Farm: ADA Parking stall and path	10,500			-			
	235,500			61,785	71,400		



EQUIPMENT, TECHNOLOGY & VEHICLES RESERVE FUND

DESCRIPTION	2022-23 Actual	2023-24 Adopted Budget	2023-24 Adjusted Budget	2023-24 Estimated Actual	2024-25 Adopted Budget	\$ Inc/(Dec) Adopted vs. Adjusted Budget	% Change Adopted vs. Adjusted Budget
OPERATING REVENUE							
Intergovernmental Revenues	38,226	-0	-0	24,700	-0	-0	0%
Interest & Rents	3,968	-0	-0	50,000	10,000	10,000	0%
Miscellaneous Revenue	-0	-0	-0	-0	-0	-0	0%
Transfer in	-0	-0	-0	-0	150,000	150,000	0%
TOTAL REVENUE	42,194	-0	-0	74,700	160,000	160,000	0%
OPERATING EXPENSES							
Contracted Services	-	-	-	-	20,000	-20,000	0%
Capital Outlay	32,857	340,000	340,000	340,000	-	340,000	-100%
Transfers out	-	-	-	-	-	-0	0%
TOTAL OPERATING EXPENSE	32,857	340,000	340,000	340,000	20,000	320,000	-94%
NET BUDGETARY RESULT	9,337	(340,000)	(340,000)	(265,300)	140,000		
Addition/(Use) of Reserves	9,337	(340,000)	(340,000)	(265,300)	140,000		
Beginning Fund Balance (Estimated)	907,599	916,936	916,936	916,936	651,636		
Ending Fund Balance (Estimated)	916,936	576,936	576,936	651,636	791,636		·

Detail-Equipment, Technology & Vehi	cles						
Budget Expenditures							
Account Number	2022-23 Actual	2023-24 Adopted Budget	2023-24 Adjusted Budget	2023-24 Estimated Actual	2024-25 Adopted Budget	\$ Inc/(Dec) Adopted vs. Adjusted Budget	% Change Adopted vs. Adjusted Budget
4210 - Professional Contract Services							
00 - Non Departmental	-	-	-	-	20,000	20,000	0.0%
Total 4210 - Professional Contract Services	-	-	-	-	20,000	20,000	0.0%
5100 - Capital Out							
00 - Non Departmental	-	-	-	-	- "	-	0.0%
31 - Fire Department	32,857	340,000	340,000	340,000	-	(340,000)	-100.0%
32 - Police	-	-	-	-	- 1	-	0.0%
Total 5100 - Capital Outlay	-	-	•	-	-	-	0.0%
4999 - Transfer Out							
00 - Transfers Out	-	-	-	-	-	-	0.0%
TOTAL	32,857	340,000	340,000	340,000	20,000	(320,000)	-94.1%
		_		_		_	



PENSION AND OPEB FUND 105

DESCRIPTION	2022-23 Actual	2023-24 Adopted Budget	2023-24 Adjusted Budget	2023-24 Estimated Actual	2024-25 Adopted Budget	\$ Inc/(Dec) Adopted vs. Adjusted Budget	% Change Adopted vs. Adjusted Budget
OPERATING REVENUE							
Interest & Rents	-32,207	-0	-0	250,000	300,000	300,000	0.0%
Miscellaneous Revenue	-0	-0	-0	-0	-0	-0	0.0%
Transfers In	100,000	100,000	100,000	-0	-0	-100,000	-100.0%
TOTAL REVENUE	67,793	100,000	100,000	250,000	300,000	200,000	200.0%
OPERATING EXPENSES							
Misc Services/Supplies	-	-	-	1,000	1,500	-500	0.00%
TOTAL OPERATING EXPENSE	-	-	-	1,000	1,500	-500	0.00%
NET BUDGETARY RESULT	67,793	100,000	100,000	249,000	298,500		
Addition/(Use) of Reserves	67,793	100,000	100,000	249,000	298,500		
Beginning Fund Balance (Estimated)	2,712,976	2,780,769	2,780,769	2,780,769	3,029,769		
Ending Fund Balance (Estimated)	2,780,769	2,880,769	2,880,769	3,029,769	3,328,269		

CITY COUNCIL



Incorporated in 1902, Sebastopol operates under California's general law with a five-member City Council. Operating under a Council-Manager system, the Council is elected at-large for four-year terms, sets city-wide policies and goals, and oversees the city's operations through the City Manager. The Council also appoints the City Manager, City Attorney, and City Clerk, and meets bi-monthly, with additional sessions for community engagement and regional coordination. The Council appoints the Mayor and Vice Mayor annually.

					S	UMMARY - C	ITY COUNCIL
	2022-23	2023-24 Adopted	2023-24 Adjusted	2023-24 Estimated	2024-25 Adopted	\$ Inc/(Dec) Adopted vs. Adjusted	% Change Adopted vs. Adjusted
EXPENSE	Actual	Budget	Budget	Actual	Budget	Budget	Budget
Salaries & Wages	18,900	18,000	18,000	18,000	18,000	-	0.0%
Benefits	33,253	42,084	42,084	35,225	49,270	7,186	17.1%
Contracted Services	46,736	63,300	63,300	42,500	71,200	7,900	12.5%
Services & Supplies	14,759	12,465	12,465	12,650	11,910	(555)	-4.5%
Equipment Rental/Maintenance	3,060	3,500	3,500	3,050	3,050	(450)	-12.9%
Conference & Training Expense	9,715	1,000	1,000	1,000	11,525	10,525	1052.5%
Telecommunications	6,915	2,460	2,460	4,600	4,460	2,000	81.3%
Council Objectives	355,106	47,300	47,300	63,388	6,500	(40,800)	-86.3%
Allocated Insurance	14,812	22,202	22,202	22,202	22,710	508	2.3%
Total Expense	503,256	212,311	212,311	202,615	198,625	(13,686)	-6.4%

Subsect Subs	City Council							
Account Number								
	budget Experialtures							
Autor Contracted Services Contracted S	Account Number		Adopted	Adjusted	Estimated	Adopted	Adopted vs. Adjusted	% Change Adopted vs. Adjusted Budget
Mail	Salaries & Wages					-		
### Benefits ### 17.00 15.00 15.00 10.00 7.280 17.00 7.290 5.20 17.00		18,900	18,000	18,000	18,000	18,000	-	0.0%
4101 - Health in Lieu	Total Salaries & Wages	18,900	18,000	18,000	18,000	18,000	-	0.0%
A 101 - Health In Lieu	Ranafits							
A 105 - Medicare & Fiza 1,446 1,377 1,377 1,470 1,377 1,116 1,116 1,016 1,116 1,		17 995	15 200	15 200	10.200	7.280	(7 920)	-52.1%
14108 - Social Security							(7)323)	0.0%
14130 - Health Insurance				·	-		1.116	0.0%
4150 - Dental Insurance	•	9.342	19.721	19.721	20.000			70.4%
4151 - Vision Insurance				-				3.0%
Halla - Life Insurance								-6.3%
A 1984 - Life Insurance			-			-	-	0.0%
Total Benefits 33,253 42,084 42,084 42,084 35,225 49,270 7,186 17.1							-	0.0%
4210 - Professional Contract Services 42,595 55,800 55,800 40,000 67,700 11,900 21.3						+	7,186	17.1%
4210 - Professional Contract Services 42,595 55,800 55,800 40,000 67,700 11,900 21.3	Contracted Services							
A 250 - Publications/Legal Notices		42,595	55.800	55.800	40.000	67.700	11.900	21.3%
Total Contracted Services				•		-	•	-53.3%
A310 - Office Supplies	. •							12.5%
A310 - Office Supplies	Services & Sunnlies							
A330 - Misc Supplies & Services		462	1.700	1.700	1.000	1.500	(200)	-11.8%
16 100 100 50 100 - 0.0 0.								-33.3%
A345 - Dues & Subscriptions 9,746 9,165 9,165 9,800 9,310 145 1.6							(300)	0.0%
Total Services & Supplies						-	145	1.6%
A375 - Equipment Rental/Expenses 3,060 3,500 3,500 3,500 3,050 3	·							-4.5%
A375 - Equipment Rental/Expenses 3,060 3,500 3,500 3,500 3,050 3	Fauinment Rental/Maintenance							
Total Equipment Rental/Maintenance 3,060 3,500 3,500 3,050 3,050 3,050 -12.55		3 060	3 500	3 500	3.050	3.050	(450)	-12.9%
A510 - Conference & Training 3,750 - - - 1,975 1,975 0.00 1,000								-12.9%
A510 - Conference & Training 3,750 - - - 1,975 1,975 0.00 1,000 1,	Conference & Training Evnence							
A515 - Meetings & Travel 5,965 1,000 1		2 750		_	_	1 075	1 975	0.0%
Total Conference & Training Expense 9,715 1,000					1 000			
A750 - Telecommunications 6,915 2,460 2,460 2,460 4,600 4,460 2,000 81.3	,					-		1052.5%
A750 - Telecommunications 6,915 2,460 2,460 2,460 4,600 4,460 2,000 81.3	Telecommunications		-					
Total Telecommunications 6,915 2,460 2,460 4,600 4,600 2,000 81.3 Council Objectives - - - 2,888 - - - 0.0 4820 - Community Grants Program 94,375 - - - - - 0.0 4890 - Other Community Support 259,531 47,300 47,300 60,500 6,500 (40,800) -86.3 Total Council Objectives 355,106 47,300 47,300 63,388 6,500 (40,800) -86.3 Allocated Insurance - 0.0 - - - - 0.0 - - - - - - - - - - - - - - - - - -		6 015	2 460	2 460	4 600	4.460	2 000	81.3%
4800 - Council Approved Intiatives 1,200 - - 2,888 - - 0.0 4820 - Community Grants Program 94,375 - - - - - 0.0 4890 - Other Community Support 259,531 47,300 47,300 60,500 6,500 (40,800) -86.3 Total Council Objectives 355,106 47,300 47,300 63,388 6,500 (40,800) -86.3 Allocated Insurance 13,550 20,450 20,450 20,450 21,000 550 2.7 4997 - Allocated Wrkrs Comp Insurance 1,262 1,752 1,752 1,752 1,710 (42) -2.4 Total Allocated Insurance 14,812 22,202 22,202 22,202 22,710 508 2.3						1		81.3%
4800 - Council Approved Intiatives 1,200 - - 2,888 - - 0.0 4820 - Community Grants Program 94,375 - - - - - 0.0 4890 - Other Community Support 259,531 47,300 47,300 60,500 6,500 (40,800) -86.3 Total Council Objectives 355,106 47,300 47,300 63,388 6,500 (40,800) -86.3 Allocated Insurance 13,550 20,450 20,450 20,450 21,000 550 2.7 4997 - Allocated Wrkrs Comp Insurance 1,262 1,752 1,752 1,752 1,752 1,710 (42) -2.4 Total Allocated Insurance 14,812 22,202 22,202 22,202 22,710 508 2.3	Council Objectives		-					
4820 - Community Grants Program 94,375 - - - - 0.0 - - 0.0 - - 0.0 - - 0.0 - - 0.0 - - 0.0 - - - 0.0 - - - 0.0 - - - 0.0 - - - - - 0.0 - 0.0 - - - - - - - - - - - 0.0 -	,	1 200		_	2 888			0.0%
4890 - Other Community Support 259,531 47,300 47,300 60,500 6,500 (40,800) -86.3 Total Council Objectives 355,106 47,300 47,300 63,388 6,500 (40,800) -86.3 Allocated Insurance 20,450 20,450 20,450 20,450 21,000 550 2.7 4997 - Allocated Wrkrs Comp Insurance 1,262 1,752 1,752 1,752 1,710 (42) -2.4 Total Allocated Insurance 14,812 22,202 22,202 22,202 22,710 508 2.3			-	-	2,000			0.0%
Total Council Objectives 355,106 47,300 47,300 63,388 6,500 (40,800) -86.3 Allocated Insurance 20,450 20,450 20,450 21,000 550 2.7 4997 - Allocated Wrkrs Comp Insurance 1,262 1,752 1,752 1,752 1,752 1,710 (42) -2.4 Total Allocated Insurance 14,812 22,202 22,202 22,202 22,710 508 2.3	, ,		47 300	47 300	60 500	6 500	/ <u>/</u> / 800\	-86.3%
4996 - Allocated Liability Insurance 13,550 20,450 20,450 20,450 21,000 550 2.7 4997 - Allocated Wrkrs Comp Insurance 1,262 1,752 1,752 1,752 1,710 (42) -2.4 Total Allocated Insurance 14,812 22,202 22,202 22,202 22,710 508 2.3	, ,,							
4996 - Allocated Liability Insurance 13,550 20,450 20,450 20,450 21,000 550 2.7 4997 - Allocated Wrkrs Comp Insurance 1,262 1,752 1,752 1,752 1,710 (42) -2.4 Total Allocated Insurance 14,812 22,202 22,202 22,202 22,710 508 2.3	Allocated Insurance							
4997 - Allocated Wrkrs Comp Insurance 1,262 1,752 1,752 1,752 1,752 1,710 (42) -2.4 Total Allocated Insurance 14,812 22,202 22,202 22,202 22,710 508 2.3		13 550	20 450	20 450	20 450	21 000	550	2.7%
Total Allocated Insurance 14,812 22,202 22,202 22,202 22,710 508 2.3								-2.4%
Total Operation 202 255 242 244 242 245 400 C25 400 C25 400 C25								2.3%
110(4) 100(4) 100(4) 100 100 100 100 100 100 100 100 100 10	Total Operation	503,256	212,311	212,311	202,615	198,625	(13,686)	-6.4%

City Council				
Object Details				
Object Details				
et in	Worksheet	Worksheet Unit	Worksheet	Worksheet
Object Grand Total	Description	Price 101,190	Quantity 48	Total 105,995
Grand Total		101,150	100	103,555
4210 - Professional Contract Services				
4210 - Professional Contract Services	Closed Captioning (Average \$1,800 per month)	21,600	1	21,600
	Videographer - PCA (Average 6 hours for 1 tech x 28			
4210 - Professional Contract Services	meetings @85/hour)	14,300	1	14,300
4240 Burfassiand Control Control	Videographer - Cody (Average 8 hours for 1 tech x 28	46.000		46,000
4210 - Professional Contract Services	meetings @ \$75/hour) Videographer (Video Editing for Zoom Bombing	16,800	1	16,800
4210 - Professional Contract Services	@85/hour)	5,000	1	5,000
4210 - Professional Contract Services	City Council Goal Setting Consulting Support	10,000		10,000
Total 4210 - Professional Contract Services	, , , , , , , , , , , , , , , , , , , ,	67,700		67,700
4250 - Publications/Legal Notices				
4250 - Publications/Legal Notices	Legal Ads & Public Hearing Notices	3,500	1	3,500
Total 4250 - Publications/Legal Notices		3,500	1	3,500
4310 - Office Supplies				
Office Supplies	Misc Routine Supplies (Plagues, Record Retention Boxes	5,		
4310 - Office Supplies	Tapes for label)	1,000	1	1,000
4310 - Office Supplies	Paper Allocation	500	1	500
Total 4310 - Office Supplies		1,500	2	1,500
4330 - Misc Supplies & Services				
4330 - Misc Supplies & Services	Plaque & CC Business Cards	1,500	1 1	1,500
Total 4330 - Misc Supplies & Services		1,500	1	1,500
4345 - Dues & Subscriptions				
4345 - Dues & Subscriptions	Annual Dropbox	125	1	125
4345 - Dues & Subscriptions	Zoom Large Meeting (1 Seat + Large Meeting)	685	1	685
4345 - Dues & Subscriptions	Association of Bay Area Govt (ABAG)	2,750	1	2,750
4345 - Dues & Subscriptions	Chamber of Commerce	250	1	250
4345 - Dues & Subscriptions	League of California Cities	5,200	1	5,200
4345 - Dues & Subscriptions	Sister Cities International	300	1	300
Total 4345 - Dues & Subscriptions		9,310	6	9,310
4510 - Conference & Training				
4310 - Comercine & Franking				
4510 - Conference & Training	League of California Cities Conference Registration	625	3	1,875
-	Placeholder for Annual League of Calif Conf	100	1	100
Total 4510 - Conference & Training		725	4	1,975
4515 - Meetings & Travel	Land of California Cities Conference			
4515 Montings & Travel	League of California Cities Conference (Air/Hotel/Transportation)	1 000	3	2 000
4515 - Meetings & Travel	League of California Cities Conference	1,000	3	3,000
4515 - Meetings & Travel	(Air/Hotel/Transportation) - Southern California	3,000	1	3,000
4515 - Meetings & Travel	M&C Bi-Monthly Meeting (\$60 x 5 x 6)	300		1,800
4515 - Meetings & Travel	M&C Meeting Supplies	750	1	750
4515 - Meetings & Travel	Misc Travel Mileage Reimbursement	1,000		1,000
Total 4515 - Meetings & Travel		6,050	12	9,550
4750 Talaamannii 1999				
4750 - Telecommunications	Internet Service /Shared\	3.000		3.000
4750 - Telecommunications 4750 - Telecommunications	Internet Service (Shared) Livestreaming Annual Fee	2,000 2,400		2,000 2,400
4750 - Telecommunications	Main Fax Line (Shared)	5		60
Total 4750 - Telecommunications		4,405	14	4,460
4890 - Other Community Support				
4890 - Other Community Support	Homeless Outreach (Move to Police)	-	1	-
4890 - Other Community Support	M&C Clerk Position Share Cost	2,500		2,500
4890 - Other Community Support	Shuttle Fare	4,000		4,000
Total 4890 - Other Community Support		6,500	3	6,500

CITY MANAGER

Mission Statement

The City Manager is responsible for implementing the City Council's goals and direction. The City Manager oversees policy implementation including operations, budget, personnel, and public communications and advises the City Council on all City-related matters.



Major Accomplishments in 2023-24:

- ✓ Led completion of major projects including:
 - o Decision to procure new solid waste agreement through a competitive process
 - o Decision to merge Fire Department with Gold Ridge Fire Protection District
 - Proposal to address aging infrastructure and financial challenges in enterprise funds (Water and Wastewater)
 - Solicitation for new City Attorney
- ✓ Developed long-term financial model for the General Fund

- Consolidate Public Works and Engineering Departments
- Recruit and fill anticipated Department Head vacancies in Community Development, Public Works/Engineering, and Police Department
- ❖ Complete performance evaluations for remaining Department Heads
- ❖ Negotiate agreement to consolidate Fire Department with Gold Ridge
- Select provider for solid waste services and negotiate an agreement

					SUN	/MARY - CITY	MANAGER
EXPENSE	2022-23 Actual	2023-24 Adopted Budget	2023-24 Adjusted Budget	2023-24 Estimated Actual	2024-25 Adopted Budget	\$ Inc/(Dec) Adopted vs. Adjusted Budget	% Change Adopted vs. Adjusted Budget
Salaries & Wages	165,066	240,000	240,000	207,000	245,000	5,000	2.1%
Benefits	69,439	99,140	99,140	74,168	125,975	26,835	27.1%
Contracted Services	58,694	75,500	275,500	125,208	258,700	(16,800)	-6.1%
Services & Supplies	9,034	9,150	9,150	16,987	20,605	11,455	125.2%
Equipment Rental/Maintenance	3,060	3,500	3,500	3,200	3,200	(300)	-8.6%
Conference & Training Expense	50	800	800	300	2,300	1,500	187.5%
Telecommunications	3,331	2,820	2,820	3,320	3,420	600	21.3%
Allocated Insurance	31,924	41,229	41,229	41,229	39,685	(1,544)	-3.7%
Total Expense	340,598	472,139	672,139	471,412	698,885	26,746	4.0%

City Manager							
Budget Expenditures							
Account Number	2022-23 Actual	2023-24 Adopted Budget	2023-24 Adjusted Budget	2023-24 Estimated Actual	2024-25 Adopted Budget	\$ Inc/(Dec) Adopted vs. Adjusted Budget	% Change Adopted vs. Adjusted Budget
Salaries & Wages							
4010 - Salaries - Full Time	158,282	240,000	240,000	207,000	245,000	5,000	2.1%
4017 - Salaries - COVID-19	3,035	-	-	-	-	-	0.0%
4023 - One Time Payment	3,750	-	-	-	-	-	0.0%
Total Salaries & Wages	165,066	240,000	240,000	207,000	245,000	5,000	2.1%
Benefits							
4105 - Medicare & Fica	2,428	3,480	3,480	3,020	3,552	72	2.1%
4106 - Vehicle Allowance		-	-	1,750	4,200	4,200	0.0%
4107 - Electronic Allowance	1,800	-	-	900	-	-	0.0%
4110 - CalPERS Employer Rate	41,691	58,312	58,312	42,320	30,674	(27,638)	-47.4%
4111 - CalPERS UAL Cost	-	-	-	-	49,995	49,995	0.0%
4121 - Deferred Compensation	3,169	-	-	3,730	4,200	4,200	0.0%
4130 - Health Insurance	14,242	28,915	28,915	16,000	22,443	(6,472)	-22.4%
4140 - Retiree Health Insurance OPEB	3,733	3,733	3,733	3,733	7,500	3,767	100.9%
4150 - Dental Insurance	1,349	3,164	3,164	1,500	1,839	(1,325)	-41.9%
4151 - Vision Insurance	157	348	348	200	208	(140)	-40.2%
4181 - Long Term Disability Insurance	589	795	795	650	795	-	0.0%
4182 - Short Term Disability Insurance	237	277	277	250	452	175	63.2%
4183 - EAP (Employee Asst Prog)	26	35	35	35	35	-	0.0%
4184 - Life Insurance	19	81	81	80	81	-	0.0%
Total Benefits	69,439	99,140	99,140	74,168	125,975	26,835	27.1%
Contracted Services							
4210 - Professional Contract Services	58,061	45,500	245,500	100,000	258,700	13,200	5.4%
4212 - Internet & Network / Technology Maint	-	-	-	-	-	-	0.0%
4230 - Recruitment Services	633	30,000	30,000	25,208	-	(30,000)	-100.0%
Total Contracted Services	58,694	75,500	275,500	125,208	258,700	(16,800)	-6.1%
Services & Supplies							
4310 - Office Supplies	73	250	250	500	250	-	0.0%
4330 - Misc Supplies & Services	-	-	-	3,285	10,830	10,830	0.0%
4345 - Dues & Subscriptions	8,961	8,900	8,900	8,300	9,525	625	7.0%
4351 - Computer Equip (under \$10 K)	-	-	-	4,902	-	-	0.0%
Total Services & Supplies	9,034	9,150	9,150	16,987	20,605	11,455	125.2%
Equipment Rental/Maintenance							
4375 - Equipment Rental/Expenses	3,060	3,500	3,500	3,200	3,200	(300)	-8.6%
Total Equipment Rental/Maintenance	3,060	3,500	3,500	3,200	3,200	(300)	-8.6%
Conference & Training Expense							
4510 - Conference & Training		500	500		500		0.0%
4515 - Meetings & Travel	50	300	300	300	1,800	1,500	500.0%
Total Conference & Training Expense	50	800	800	300	2,300	1,500	187.5%
Telecommunications	2 221	2 820	2 820	2 220	2 420	600	21 20
4750 - Telecommunications Total Telecommunications	3,331 3,331	2,820 2,820	2,820 2,820	3,320 3,320	3,420 3,420	600 600	21.3% 21.3 %
Allocated Incomes							
Allocated Insurance 4996 - Allocated Liability Insurance	20,421	17,875	17,875	17,875	16,885	(990)	-5.5%
4997 - Allocated Wrkrs Comp Insurance	11,503	23,354	23,354	23,354	22,800	(554)	-2.4%
Total Allocated Insurance	31,924	41,229	41,229	41,229	39,685	(1,544)	-3.7%
	340,598	472,139	672,139	471,412	698,885	26,746	4.0%

City Manager				
Object Details				
		Worksheet		
	Worksheet	Unit	Worksheet	Worksheet
Object	Description	Price	Quantity	Total
Grand Total	Description	281,175	77	285,025
		201,173	,,,	203,023
4210 - Professional Contract Services				
4210 - Professional Contract Services	Holly Hanson Contract - Routine	40,000	1	40,000
4210 - Professional Contract Services	Holly Hanson Contract - Special Project	10,000	1	10,000
4210 - Professional Contract Services	Homeless Count	500	1	500
4210 - Professional Contract Services	Facilitator (Perf Eval)	10,000	1	10,000
4211 - Professional Contract Services	Analytic Support	32,000	1	32,000
4210 - Professional Contract Services	R3 Contract (carryover)	140,000	1	140,000
4210 - Professional Contract Services	Baker Tilly Contract (carryover)	20,200	1	20,200
4210 - Professional Contract Services	Relaunch Project Retro Pay	6,000	1	6,000
Total 4210 - Professional Contract Services	Relauticii Froject Retro Fay		8	258,700
Total 4210 - Professional Contract Services		258,700	•	256,700
4310 - Office Supplies				
4515 Office Supplies	Routine Supplies (Paper/Calendar/Business			
4310 - Office Supplies	Cards)	250	1	250
Total 4310 - Office Supplies	Carusj	250	1	250
Total 4310 - Office Supplies		250		250
4330 - Misc Supplies & Services				
4330 - Misc Supplies & Services	Canon Desktop Printer Lease	65	12	780
4330 - Misc Supplies & Services	Newsletter Distribution Service	4,050	1	4,050
4330 - Misc Supplies & Services	Newsletter Content Creation Service	6,000	1	6,000
Total 4330 - Misc Supplies & Services	Newsletter content creation service	10,115	14	10,830
Total 4330 Mise Supplies & Services		10,113		10,030
4345 - Dues & Subscriptions				
- Company - Comp	ERC (Employment Relation Consortium) LCW			
4345 - Dues & Subscriptions	Membership	900	1	900
4345 - Dues & Subscriptions	RCPA Contribution	8,500	1	8,500
4345 - Dues & Subscriptions	Zoom Account	125	1	125
Total 4345 - Dues & Subscriptions	Zoom Account	9,525	3	9,525
Total 15 15 Date of Gallery Priority		3,523		3,023
4510 - Conference & Training				
4510 - Conference & Training	CM Conference	500	1	500
Total 4510 - Conference & Training		500	1	500
			1 -	230
4515 - Meetings & Travel				
4515 - Meetings & Travel	CM Conference (Hotel/Airfare)	1,500	1	1,500
4515 - Meetings & Travel	M&C Meetings Dinner	300	1	300
Total 4515 - Meetings & Travel		1,800	2	1,800
		, 11		
4750 - Telecommunications				
4750 - Telecommunications	Cell Phone Service	50	12	600
4750 - Telecommunications	Fax Line Shared	5	12	60
4750 - Telecommunications	Land Line Lease	30	12	360
4750 - Telecommunications	Sonic Shared	200	12	2,400
Total 4750 - Telecommunications		285	48	3,420

CITY ATTORNEY

Mission Statement

The Office of the City Attorney provides timely, efficient and high-quality legal services, advice and support to the City Council, Board and Committees, and City staff related to the establishment, implementation, and enforcement of City policies. The City Attorney also evaluates and addresses legal issues arising out of the City's decisions and activities to minimize the risk of liability.

	SUMMARY - CITY ATTORNEY											
EXPENSE	2022-23 Actual	2023-24 Adopted Budget	2023-24 Adjusted Budget	2023-24 Estimated Actual	2024-25 Adopted Budget	\$ Inc/(Dec) Adopted vs. Adjusted Budget	% Change Adopted vs. Adjusted Budget					
Salaries & Wages	55,022	-	-	141,300	-	-	0.0%					
Benefits	22,032	-	-	147,645	-	-	0.0%					
Contracted Services	372,659	625,000	625,000	450,000	625,000	-	0.0%					
Services & Supplies	520	600	600	550	-	(600)	-100.0%					
Allocated Insurance	11,698	19,640	19,640	19,640	22,900	3,260	16.6%					
Total Expense	461,932	645,240	645,240	759,135	647,900	2,660	0.4%					

City Attorney							
Budget Expenditures							
Account Number	2022-23 Actual	2023-24 Adopted Budget	2023-24 Adjusted Budget	2023-24 Estimated Actual	2024-25 Adopted Budget	\$ Inc/(Dec) Adopted vs. Adjusted Budget	% Change Adopted vs. Adjusted Budget
Salaries & Wages							
4010 - Salaries - Full Time	52,761	-		138,800	_	_	0.0%
4017 - Salaries - COVID-19	1,012	_		-	_	_	0.0%
4023 - One Time Payment	1,250	_		2,500	_		0.0%
Total Salaries & Wages	55,022	-	-	141,300	-	-	0.0%
Benefits							
4105 - Accrual in Lieu				110,900			0.0%
4105 - Accidal III Lieu 4105 - Medicare & Fica	801	-	-	2,020	-		0.0%
4103 - Medicare & Fica 4107 - Electronic Allowance	801	-	<u>-</u>	900	-		0.0%
4107 - Electronic Allowance 4110 - CalPERS Employer Rate	14 220	-	<u>-</u>		-		0.0%
4110 - Cairers Employer Rate 4121 - Deferred Compensation	14,229	-	-	17,320	-		0.0%
4130 - Health Insurance	1,031	-	-	2,400	-	-	
4150 - Health Insurance	5,194 439	-	<u>-</u>	12,200	-	-	0.0%
4150 - Dentai insurance 4151 - Vision Insurance		-	-	1,050	-	-	0.0%
	51	-	-	120	-	-	0.0%
4181 - Long Term Disability Insurance	196	-	-	500	-	-	0.0%
4182 - Short Term Disability Insurance	77	-	- _	200	-	-	0.0%
4183 - EAP (Employee Asst Prog)	8	-	-	20	-	-	0.0%
4184 - Life Insurance	6	-	-	15	-	-	0.0%
Total Benefits	22,032	-	-	147,645	-	-	0.0%
Contracted Services							
4214 - Litigation Expense	372,659	625,000	625,000	450,000	625,000	-	0.0%
Total Contracted Services	372,659	625,000	625,000	450,000	625,000	-	0.0%
Services & Supplies							
4330 - Misc Supplies & Services	520	600	600	550	_	(600)	-100.0%
Total Services & Supplies	520	600	600	550	-	(600)	
Allocated Insurance							
4996 - Allocated Liability Insurance	7,839	19,640	19,640	19,640	22,900	3,260	16.6%
4997 - Allocated Wrkrs Comp Insurance	3,859	15,040		13,040	22,300	5,200	0.0%
Total Allocated Insurance	11,698	19,640	19,640	19,640	22,900	3,260	16.6%
		·					
Total Operation	461,932	645,240	645,240	759,135	647,900	2,660	0.4%

ASSISTANT CITY MANAGER / CITY CLERK

Mission Statement

The mission of the City Clerk Department is to provide efficient, quality services in a courteous, knowledgeable and professional manner. The City Clerk's Office represents the "front door" of City Hall and is here to help demystify the government process. The City Clerk's office encourages community members to have a voice in local government. The City Clerk's multi-faceted office functions have evolved in response to the needs of legislative bodies and their constituents. As Clerk to the City Council, this Office records and preserves Council proceedings and provides procedural and technical support where needed. As official record keeper, the City Clerk maintains custody of City records

Assistant City Manager / City Clerk * 1.00 FTE

*Designated Assistant City Manager holding two positions as City Clerk.

Major Accomplishments in 2023-24:

- ✓ Completion and Launch of City Web Site.
- ✓ Request for Proposals for City Attorney Services
- ✓ Request for Proposals for Services Related to the City of Sebastopol's Solid Waste Collection Agreement
- ✓ Provide city staff with clarification of current state record retention requirements.
- ✓ Continue to research and cost estimate for potential implementation of an online agenda management system.
- ✓ Continue to improve transparency regarding City processes through continued enhancements of the Department's website, revising forms for online submission and improving stakeholder communication between departments and outside agencies.
- ✓ Continue to utilize current and upcoming technology to aide in transparency of City meetings
- ✓ Continued commitment to providing current and future City employees with a stable work environment including equal opportunities for learning and personal growth.
- ✓ Continue to increase documents available on the City's website to improve public access to information.
- ✓ Continued maintenance, support and training for the electronic campaign finance filling system
- ✓ Continue to build a more extensive database of City Clerk documents to reduce the number of requests for retrieval/refilling of current documents from the Vault /Filing area of city hall (archival City Council meeting folders and minutes, ordinances, resolutions, contracts)
- ✓ Completion of Formal Ethics Policy

- Update of outdated City Council and City Manager Policies (Collaboration with New City Attorney)
- ❖ Review of ACM/City Clerk Staffing
- ❖ Administer municipal election for November 2024 and serve as filing officer for the City of Sebastopol for Two Seats and any Ballot Measures
- ❖ Continue to work with IT on technology upgrades for this office

			SUM	IMARY - ASSI	STANT CITY	MANAGER	CITY CLERK
EXPENSE	2022-23 Actual	2023-24 Adopted Budget	2023-24 Adjusted Budget	2023-24 Estimated Actual	2024-25 Adopted Budget	\$ Inc/(Dec) Adopted vs. Adjusted Budget	% Change Adopted vs. Adjusted Budget
Salaries & Wages	226,113	236,537	236,537	225,800	233,465	(3,072)	-1.3%
Benefits	82,951	83,264	83,264	82,603	102,891	19,627	23.6%
Contracted Services	72,918	50,120	50,120	42,500	36,960	(13,160)	-26.3%
Services & Supplies	4,612	4,660	4,660	5,000	5,540	880	18.9%
Equipment Rental/Maintenance	3,060	3,500	3,500	3,050	3,500	-	0.0%
Conference & Training Expense	387	3,850	3,850	500	2,225	(1,625)	-42.2%
Telecommunications	2,454	2,910	2,910	2,500	2,910	-	0.0%
Allocated Insurance	32,222	41,904	41,904	41,904	43,280	1,376	3.3%
Total Expense	424,717	426,745	426,745	403,857	430,771	4,026	0.9%

Assistant City Manager City Clerk							
Budget Expenditures							
Account Number	2022-23 Actual	2023-24 Adopted Budget	2023-24 Adjusted Budget	2023-24 Estimated Actual	2024-25 Adopted Budget	\$ Inc/(Dec) Adopted vs. Adjusted Budget	% Change Adopted vs. Adjusted Budget
Salaries & Wages							
4010 - Salaries - Full Time	220,814	234,037	234,037	225,800	233,465	(572)	-0.2%
4011 - Salaries - Part Time	300	-	-	-	-	-	0.0%
4023 - One Time Payment	5,000	2,500	2,500	-	-	(2,500)	-100.0%
Total Salaries & Wages	226,113	236,537	236,537	225,800	233,465	(3,072)	-1.3%
Benefits							
4105 - Medicare & Fica	3,316	3,394	3,394	3,300	3,385	(8)	-0.2%
4106 - Vehicle Allowance	-	-	-	-	-	-	0.0%
4107 - Electronic Allowance	1,800	1,800	1,800	750	-	(1,800)	-100.0%
4110 - CalPERS Employer Rate	57,990	57,568	57,568	60,900	29,230	(28,338)	-49.2%
4111 - CalPERS UAL Cost	-	-	-		48,750	48,750	0.0%
4121 - Deferred Compensation	4,200	4,200	4,200	1,933	4,200	- 4.004	0.0%
4130 - Health Insurance 4140 - Retiree Health Insurance OPEB	9,662	10,217	10,217	9,800	11,221	1,004	9.8%
4150 - Dental Insurance	3,733 934	3,700 933	3,700 933	3,700 920	3,700 961	28	0.0% 3.0%
4151 - Vision Insurance	101	108	108	100	101	(7)	-6.3%
4181 - Long Term Disability Insurance	785	795	795	785	795	- (7)	0.0%
4182 - Short Term Disability Insurance	314	432	432	300	431	(1)	-0.3%
4183 - EAP (Employee Asst Prog)	34	35	35	35	35	-	0.0%
4184 - Life Insurance	81	81	81	80	81	-	0.0%
Total Benefits	82,951	83,264	83,264	82,603	102,891	19,627	23.6%
Contracted Services							
4210 - Professional Contract Services	56,778	10,120	10,120	2,500	6,960	(3,160)	-31.2%
4212 - Internet & Network /Technology Maint	-	-	-	-	-	-	0.0%
4270 - Elections	16,139	40,000	40,000	40,000	30,000	(10,000)	-25.0%
Total Contracted Services	72,918	50,120	50,120	42,500	36,960	(13,160)	-26.3%
Services & Supplies							
4310 - Office Supplies	2,278	2,500	2,500	2,500	1,900	(600)	-24.0%
4330 - Misc Supplies & Services	175	500	500	-	1,280	780	156.0%
4340 - Postage & Printing	9	100	100	-	-	(100)	-100.0%
4345 - Dues & Subscriptions	2,149	1,560	1,560	2,500	2,360	800	51.3%
Total Services & Supplies	4,612	4,660	4,660	5,000	5,540	880	18.9%
Equipment Rental/Maintenance							
4375 - Equipment Rental/Expenses	3,060	3,500	3,500	3,050	3,500	-	0.0%
Total Equipment Rental/Maintenance	3,060	3,500	3,500	3,050	3,500	-	0.0%
Conference & Training Expense							
4510 - Conference & Training Expense	264	1,600	1,600		800	(800)	-50.0%
4515 - Meetings & Travel	123	2,250	2,250	500	1,425	(825)	-36.7%
Total Conference & Training Expense	387	3,850	3,850	500	2,225	(1,625)	-42.2%
Telecommunications	2.454	2.040	2.040	2.500	2.010		0.00/
4750 - Telecommunications Total Telecommunications	2,454 2,454	2,910 2,910	2,910 2,910	2,500 2,500	2,910 2,910	-	0.0% 0.0%
Allocated Insurance							
4996 - Allocated Liability Insurance	15,969	19,130	19,130	19,130	21,055	1,925	10.1%
4997 - Allocated Wrkrs Comp Insurance	16,253	22,774	22,774	22,774	22,225	(549)	-2.4%
Total Allocated Insurance	32,222	41,904	41,904	41,904	43,280	1,376	3.3%
Total Operation	424,717	426,745	426,745	403,857	430,771	4,026	0.9%

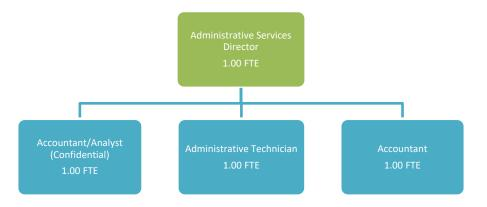
Assistant City Manager City Clerk				
Object Details				
		Worksheet		
	Worksheet		Worksheet	Worksheet
Object	Description		Quantity	Total
Grand Total	Description	44,720	45	47,635
Grand Total		44,720	43	47,033
4210 - Professional Contract Services				
4210 - Professional Contract Services	Annual Muni-Code Updates	5,000	1	5,000
4210 - Professional Contract Services	Annual Zoom Contract	125	1	125
4210 - Professional Contract Services	Granicus Contract	1,835	1	1,835
Total 4210 - Professional Contract Services		6,960	3	6,960
4270 - Elections				
4270 - Elections	1 Ballot Measure	14,500	1	14,500
4270 - Elections	2 Council Seats	15,000	1	15,000
4270 - Elections	Election Materials	500	1	500
Total 4270 - Elections		30,000	3	30,000
4310 - Office Supplies				
4310 - Office Supplies	Misc Routine Supplies (tapes/labels/folders/paper			
4310 - Office Supplies	allocation)	1,900	1	1,900
Total 4310 - Office Supplies	unocationy	1,900	1	1,900
Total 4310 - Office Supplies		1,500		1,500
4330 - Misc Supplies & Services				
4330 - Misc Supplies & Services	Canon Copier Lease	65	12	780
4330 - Misc Supplies & Services	Clerk/Notary Supplies	500	1	500
Total 4330 - Misc Supplies & Services		565	13	1,280
4345 - Dues & Subscriptions				
4345 - Dues & Subscriptions	Adobe	300	1	300
4345 - Dues & Subscriptions	Annual Code Publishing	1,100	1	1,100
4345 - Dues & Subscriptions	CCAC (City Clerks Association of California)	125	1	125
4345 - Dues & Subscriptions	Doodle Subscription	345	1	345
	ICMA (International City/County Management			
4345 - Dues & Subscriptions	Association)	200	1	200
4245 Dues & Subserintions	UNAC (Internation Institute of Municipal Clarks)	245	_	215
4345 - Dues & Subscriptions	IIMC (Internation Institute of Municipal Clerks) MMANC (Municipal Management Association of	215	1	215
4345 - Dues & Subscriptions	Northern California)	75	1	75
Total 4345 - Dues & Subscriptions	Troitine amorning	2,360	7	2,360
Total 4343 - Bues & Subscriptions		2,300	,	2,300
4510 - Conference & Training				
4510 - Conference & Training	League of California City Annual Clerk Conference	500	1	500
4510 - Conference & Training	Other Various Webinar	300	1	300
Total 4510 - Conference & Training		800	2	800
AE1E - Montings & Trough				
4515 - Meetings & Travel 4515 - Meetings & Travel	Clerks Conference (Air/Hotel)	1,275	1	1,275
4515 - Meetings & Travel	M&C Meeting Dinner (\$50 x 3)	150	1	150
Total 4515 - Meetings & Travel	Mac Meeting Diffier (200 x 3)	1,425	2	1,425
Total 4313 - Meetings & Havei		1,425		1,425
4750 - Telecommunications				
4750 - Telecommunications	Fax Line Shared	150	1	150
4750 - Telecommunications	Land Line Phone Allocation	360	1	360
4750 - Telecommunications	Sonic Shared	200	12	2,400
Total 4750 - Telecommunications		710	14	

ADMINISTRATIVE SERVICES (FINANCE) DEPARTMENT

Mission Statement

The Department of Administrative Services is responsible for the divisions of Finance & Accounting, Budgeting, Human Resources and Information Technology.

- 1. <u>Finance & Accounting</u> Performing the accounting for all of the City's financial transactions and coordinating preparation of the annual audit.
- 2. <u>Budgeting</u> Coordinating the annual operating and capital budget process, including the development of the fee schedule, assist departments with reports and analysis to ensure expenditures are within budgeted appropriations. Track and report on budget status to City Council.
- 3. <u>Human Resources</u> Process bi-weekly payroll for all City employees, reporting and paying tax obligations, and completing all reporting requirements.
- 4. <u>Information Technology</u> Work collaboratively with all City departments to deliver the IT services and infrastructure.



Major Accomplishments in 2023-24:

- ✓ Filled the Accountant position
- ✓ Completed Cost Allocation Plan (CAP)
- ✓ Created a 115 Pension Trust to improve returns from funds set aside for future retirement costs
- ✓ Supported Public Works & Engineering with water and sewer rate study
- ✓ Transitioned citywide email domain name from dot.org to dot.gov for security reasons
- ✓ Continue to be the recipient of the Distinguished Budget Presentation Award
- ✓ Continue to be recipient of Certificate of Achievement for Excellence in Financial Reporting

- Prepare an RFP for audit services
- ❖ In coordination with the City Manager, provide administrative support of sales tax measure
- * Explore auditing to ensure compliance with business license requirements
- ❖ Continue to be recipient of Certificate of Achievement for Excellence in Financial Reporting
- ❖ Improve budget tracking and reporting to City Council

SUMMARY - ADMINISTRATIVE SERVI									
						6 to - //D>	0/ Ch = = = =		
		2023-24		2023-24	2024-25	\$ Inc/(Dec) Adopted vs.	% Change Adopted vs.		
	2022-23	Adopted	2023-24	Estimated	Adopted	Adjusted	Adjusted		
EXPENSE	Actual	Budget	Adjusted Budget	Actual	Budget	Budget	Budget		
Salaries & Wages	390,733	497,993	497,993	414,100	493,652	(4,342)	-0.9%		
Benefits	227,184	252,886	252,886	211,587	313,692	60,806	24.0%		
Contracted Services	442,528	441,400	441,400	484,625	418,884	(22,516)	-5.1%		
Technology Maintenance	38,914	47,400	47,400	47,400	60,100	12,700	26.8%		
Services & Supplies	22,061	31,715	31,715	42,850	22,715	(9,000)	-28.4%		
Equipment Rental/Maintenance	7,292	7,300	7,300	7,070	8,140	840	11.5%		
Conference & Training Expense	4,042	3,250	3,250	2,415	5,450	2,200	67.7%		
Telecommunications	5,941	6,740	6,740	6,000	6,740	-	0.0%		
Allocated Insurance	80,111	112,496	112,496	112,496	107,550	(4,946)	-4.4%		
Total Expense	1,218,805	1,401,180	1,401,180	1,328,543	1,436,923	35,743	2.6%		

Administrative Services							
Budget Expenditures							
Account Number	2022-23 Actual	2023-24 Adopted Budget	2023-24 Adjusted Budget	2023-24 Estimated Actual	2024-25 Adopted Budget	\$ Inc/(Dec) Adopted vs. Adjusted Budget	% Change Adopted vs. Adjusted Budget
Salaries & Wages							
4010 - Salaries - Full Time	363,304	488,118	488,118	407,500	493,652	5,533	1.1%
4011 - Salaries - Part Time	7,518	-	-		-	-	0.0%
4012 - Overtime 4017 - Salaries - COVID-19	305	-	-	100	-	-	0.0%
4017 - Salaries - COVID-19 4023 - One Time Payment	6,071 14,750	9,875	9,875	7,500	-	(9,875)	-100.0%
4990 - Contra-Salaries/Projects	(1,215)	-		(1,000)	_	(3,673)	0.0%
Total Salaries & Wages	390,733	497,993	497,993	414,100	493,652	(4,342)	-0.9%
Benefits							
4104 - Accrual in Lieu	_	_		1,004	_	_	0.0%
4105 - Medicare & Fica	5,708	7,078	7,078	6,200	7,158	80	1.1%
4110 - CalPERS Employer Rate	123,863	106,673	106,673	100,200	52,438	(54,235)	-50.8%
4111 - CalPERS UAL Cost	-	-	-	_	103,756	103,756	0.0%
4130 - Health Insurance	80,672	114,214	114,214	86,600	125,440	11,226	9.8%
4140 - Retiree Health Insurance OPEB	3,733	7,600	7,600	3,733	7,600	-	0.0%
4150 - Dental Insurance 4151 - Vision Insurance	9,346 994	12,498 1,375	12,498 1,375	9,800 1,100	12,872 1,363	375 (12)	3.0% -0.8%
4181 - Vision fisurance 4181 - Long Term Disability Insurance	1,866	2,084	2,084	1,100	1,690	(394)	-18.9%
4182 - Short Term Disability Insurance	663	901	901	750	911	10	1.1%
4183 - EAP (Employee Asst Prog)	101	140	140	100	140	-	0.0%
4184 - Life Insurance	239	324	324	150	324	-	0.0%
Total Benefits	227,184	252,886	252,886	211,587	313,692	60,806	24.0%
Contracted Services							
4210 - Professional Contract Services	346,643	352,900	352,900	397,800	306,884	(46,016)	-13.0%
4211 - Banking Fees	20,618	22,000	22,000	22,000	22,000	-	0.0%
4212 - Internet & Network /Technology Maint	38,914	47,400	47,400	47,400	60,100	12,700	26.8%
4220 - Audit & Accounting Services	43,079	46,000	46,000	40,000	46,000	-	0.0%
4221 - Property Tax Services	2.016			2 500	25,000	25,000	0.0%
4222 - Sales Tax Audit 4223 - UUT Audit	3,016 25,000	5,500 15,000	5,500 15,000	3,500 15,000	4,000 15,000	(1,500)	-27.3% 0.0%
4230 - Recruitment Services	4,172	-	13,000	6,325	-	-	0.0%
Total Contracted Services	481,442	488,800	488,800	532,025	478,984	(9,816)	-2.0%
Services & Supplies							
4300 - Short/Over	(19)	-	-	-	_	-	0.0%
4310 - Office Supplies	4,788	3,850	3,850	3,850	3,850	-	0.0%
4330 - Misc Supplies & Services	8,437	3,500	3,500	5,000	5,900	2,400	68.6%
4340 - Postage & Printing	2,744	6,600	6,600	6,000	6,600	-	0.0%
4345 - Dues & Subscriptions	5,386	5,765	5,765	13,000	6,365	600	10.4%
4351 - Computer Equip (under \$10 K) Total Services & Supplies	725 22,061	12,000 31,715	12,000 31,715	15,000 42,850	22,715	(12,000) (9,000)	-100.0% - 28.4 %
	·		,		,	, , ,	
Equipment Rental/Maintenance	7.000	7.000			0.440	2.12	44.50
4375 - Equipment Rental/Expenses Total Equipment Rental/Maintenance	7,292 7,292	7,300 7,300	7,300 7,300	7,070 7,070	8,140 8,140	840 840	11.5% 11.5 %
Conference & Training Expense							
4510 - Conference & Training	3,029	1,750	1,750	715	3,650	1,900	108.69
4515 - Meetings & Travel	1,013	1,500	1,500	1,700	1,800	300	20.0%
Total Conference & Training Expense	4,042	3,250	3,250	2,415	5,450	2,200	67.7%
Telecommunications							
4750 - Telecommunications	5,941	6,740	6,740	6,000	6,740	-	0.0%
Total Telecommunications	5,941	6,740	6,740	6,000	6,740	-	0.0%
Allocated Insurance							
4996 - Allocated Liability Insurance	44,988	64,030	64,030	64,030	60,265	(3,765)	-5.9%
4997 - Allocated Wrkrs Comp Insurance	35,123	48,466	48,466	48,466	47,285	(1,181)	-2.49
Total Allocated Insurance	80,111	112,496	112,496	112,496	107,550	(4,946)	-4.4%
Total Operation	1,218,805	1,401,180	1,401,180	1,328,543	1,436,923	35,743	2.6%

Administrative Services				
Object Details				
Object Details				
		Worksheet		
	Worksheet	Unit	Worksheet	Worksheet
Object	Description	Price	Quantity	Total
Grand Total		297,185	130	313,045
4210 - Professional Contract Services				
4210 - Professional Contract Services	IT Contract	64,084	1	64,084
4210 - Professional Contract Services	Human Resource Contract	85,000	1	85,000
4210 - Professional Contract Services	Compensation Study	30,000	1	30,000
4210 - Professional Contract Services	Staffing Assessement Refresh	10,000	1	10,000
4210 - Professional Contract Services	Labor Negotiation Contract	30,000	1	30,000
4210 - Professional Contract Services 4210 - Professional Contract Services	Ballot Measure/Poll/Strategist Business License Annual Maintenance	15,000 10,000	1	15,000 10,000
4210 - Professional Contract Services	Springbrook Annual Maintenance	35,000	1	35,000
4210 - Professional Contract Services	Springbrook Affilial Maintenance Springbrook Budget Module Maintenance	10,000	1	10,000
4210 - Professional Contract Services	CalOPPS Recruitment Annual Contract	4,000	1	4,000
4210 - Professional Contract Services	Express Evaluation	2,500	1	2,500
4210 - Professional Contract Services	Government Job Posting Annual Contract	800	1	800
4210 - Professional Contract Services	CAP/UFS Annual Updates	10,500	1	10,500
Total 4210 - Professional Contract Services	. ,	306,884	13	306,884
		230,004	1	220,004
4211 - Banking Fees				
-	Annual Banking Fee for merchant credit cards and			
4211 - Banking Fees	cash/check	22,000	1	22,000
Total 4211 - Banking Fees		22,000	1	22,000
4212 - Internet & Network /Technology Maint				
4212 - Internet & Network / Technology Maint	Connect-wise 24/7 Monitoring Alerts	23,500	1	23,500
4212 - Internet & Network /Technology Maint	Licensing Renewal	3,500	1	3,500
4212 - Internet & Network /Technology Maint	O365 Service	12,000	1	12,000
4212 - Internet & Network /Technology Maint	Offsite Hosting Backup Support (Barracuda)	4,000	1	4,000
4212 - Internet & Network /Technology Maint	Website Plug in	4,000	1	4,000
4212 - Internet & Network /Technology Maint	Website Maintenance	12,600	1	12,600
	Website Notification Features (Text/Email			
4212 - Internet & Network / Technology Maint	Messages)	500	1	500
Total 4212 - Internet & Network /Technology Maint		60,100	7	60,100
4220 - Audit & Accounting Services				
4220 - Audit & Accounting Services	Annual Audit	25,000	1	25,000
4220 - Audit & Accounting Services	Annual OPEB Calculations (GASB75)	5,000	1	5,000
4220 - Audit & Accounting Services	Annual Stats Section Tables	4,000	1	4,000
4220 - Audit & Accounting Services	Annual Pension Calculations (GASB-68)	5,000	1	5,000
4220 - Audit & Accounting Services	Annual Debt Calculation (GASB-96)	7,000	1	7,000
Total 4220 - Audit & Accounting Services	/ IIII da Dese calculation (criss so)	46,000	5	
		10,000		10,000
4221 - Property Tax Services				
4221 - Property Tax Services	Property Tax Services	25,000	1	25,000
Total 4221 - Property Tax Services		25,000	1	25,000
4222 - Sales Tax Audit				
4222 - Sales Tax Audit	Annual Sales Tax Audit	4,000	1	4,000
Total 4222 - Sales Tax Audit		4,000	1	4,000
4223 - UUT Audit				
4223 - UUT Audit	Annual UUT Audit	15,000	1	15,000
Total 4223 - UUT Audit		15,000	1	15,000
4240 000 000 000			1	
	The state of the s			
4310 - Office Supplies	Deutine Consilier (Deute Teure College Consilier Consilier Consilier (Deute Teure College Coll			1
	Routine Supplies (Paper, Toners, Calendars, Banker	2.55	-	
4310 - Office Supplies	Boxes	2,500	1	2,500
4310 - Office Supplies 4310 - Office Supplies	Boxes Secured Envelops	1,000	1	1,000
4310 - Office Supplies 4310 - Office Supplies 4310 - Office Supplies	Boxes	1,000 350	1 1	1,000 350
4310 - Office Supplies 4310 - Office Supplies	Boxes Secured Envelops	1,000	1	1,000 350
4310 - Office Supplies 4310 - Office Supplies 4310 - Office Supplies Total 4310 - Office Supplies	Boxes Secured Envelops	1,000 350	1 1	1,000 350
4310 - Office Supplies 4310 - Office Supplies 4310 - Office Supplies Total 4310 - Office Supplies 4330 - Misc Supplies & Services	Boxes Secured Envelops Various Annual Tax Forms (W2 & 1099)	1,000 350 3,850	1 1 3	1,000 350 3,850
4310 - Office Supplies 4310 - Office Supplies 4310 - Office Supplies Total 4310 - Office Supplies	Boxes Secured Envelops	1,000 350	1 1	

Administrative Services				
Object Details				
		Worksheet		
	Worksheet	Unit	Worksheet	Worksheet
Object	Description	Price	Quantity	Total
4330 - Misc Supplies & Services	Shredding Services	2,400		,
Total 4330 - Misc Supplies & Services		5,900	4	5,900
4340 - Postage & Printing				
4340 - Postage & Printing	Annual BL Mailing	2,200	1	2,200
4340 - Postage & Printing	Bi-weekly AP Checks Mailing	2,200	1	2,200
4340 - Postage & Printing	Late Notices Mailing	2,200	1	2,200
Total 4340 - Postage & Printing		6,600	3	6,600
4345 - Dues & Subscriptions				
4345 - Dues & Subscriptions	Adobe Annual Subscription (7)	200	<u> </u>	1,400
4345 - Dues & Subscriptions	Annual DocuSign Subscription (5 seats)	650		
4345 - Dues & Subscriptions	CalGovHR Annual Membership (1)	65		,
4345 - Dues & Subscriptions	COBRA Annual Subscription	850		
4345 - Dues & Subscriptions	CSMFO Annual Membership (2)	150		
4345 - Dues & Subscriptions	GFOA Annual Membership (1)	200		
4345 - Dues & Subscriptions	MMANC Membership	100		
4345 - Dues & Subscriptions	PARM Membership	300		
Total 4345 - Dues & Subscriptions	Traum membersing	2,515	19	
·				,
4351 - Computer Equip (under \$10 K)				
4351 - Computer Equip (under \$10 K)	DC1/DC1/DC4 (Fire)	-	(-
Total 4351 - Computer Equip (under \$10 K)		-	(-
4375 - Equipment Rental/Expenses				
4375 - Equipment Rental/Expenses	Insert Machine Lease	400	4	1,600
4375 - Equipment Rental/Expenses	Postage Machine Lease	600	4	2,400
4375 - Equipment Rental/Expenses	Copier Lease Shared	265	12	,
4375 - Equipment Rental/Expenses	Printer Lease	960	:	-
Total 4375 - Equipment Rental/Expenses		2,225	2:	8,140
AF10. Conference 9 Training				
4510 - Conference & Training	CSMFO Conference	750		750
4510 - Conference & Training	CSIMFO Conference	750	-	750
4510 - Conference & Training	Various online/webinar training + chapter meetings	500	1	500
4510 - Conference & Training	CIRA Certificate Training (Risk Management)	2,400	1	2,400
Total 4510 - Conference & Training		3,650	3	3,650
4515 - Meetings & Travel				
4515 - Meetings & Travel	Airfare	250		250
4515 - Meetings & Travel	CSMFO Hotel	1,300		
4515 - Meetings & Travel	Meals	100		
4515 - Meetings & Travel	Mileage Reimbursement	150		
Total 4515 - Meetings & Travel		1,800		
4750 - Telecommunications	A const Call Black Const			
4750 - Telecommunications	Annual Cell Phone Service	60	12	
4750 - Telecommunications	Annual Desk Phone Contract eFax Secured Fax Line Service for HR Confidential	265	12	3,180
4750 - Telecommunications	Matters	20	12	240
4750 - Telecommunications	Sonic Internet (Shared Allocation)	200		
4750 - Telecommunications	Zoom Conference Service	200		
Total 4750 - Telecommunications		745	49	+

PLANNING DEPARTMENT

Mission Statement



Major Accomplishments in 2023-24:

- ✓ Completed implementation of projects funded by \$165,000 State SB2 (Senate Bill 2) and \$65,000 LEAP planning grants
- ✓ Adopted Objective Design Guidelines
- ✓ Adopted Vehicle Mile Travel (VMT) standards
- ✓ Applied for and received \$250,000 Association of Bay Area Government (ABAG) grant to initiate Sixth Cycle Housing Element implementation project.
- ✓ Received \$230,000 Caltrans Sustainable Transportation Grant
- ✓ Completed new call for public art at Joe Rodota Trail trailhead marking the south entry to Downtown Sebastopol.

- ❖ Adopt Updated Subdivision Ordinance that addresses new State Law "SB9" to provide standards for single family zoning lot splits
- ❖ Complete and Adopt Bicycle and Pedestrian Master Plan Update
- ❖ Contract and begin work on Caltrans Sustainable Transportation Grant
- Contract and begin work on ABAG grant to review zoning requirements along Highway 116 and revitalization planning for Redwood Marketplace
- * Recruit Community Development Director

						SUMMARY	- PLANNING
						\$ Inc/(Dec)	% Change
		2023-24	2023-24	2023-24	2024-25	Adopted vs.	Adopted vs.
	2022-23	Adopted	Adjusted	Estimated	Adopted	Adjusted	Adjusted
EXPENSE	Actual	Budget	Budget	Actual	Budget	Budget	Budget
Salaries & Wages	208,753	367,884	367,884	319,750	252,384	(115,500)	-31.4%
Benefits	109,666	134,278	134,278	109,562	177,302	43,024	32.0%
Contracted Services	207,368	55,340	55,340	28,750	104,270	48,930	88.4%
Services & Supplies	10,673	12,700	12,700	13,468	11,750	(950)	-7.5%
Equipment Rental/Maintenance	3,220	3,500	3,500	3,050	3,050	(450)	-12.9%
Conference & Training Expense	1,060	2,100	2,100	500	1,075	(1,025)	-48.8%
Telecommunications	5,927	3,500	3,500	3,200	3,200	(300)	-8.6%
Allocated Insurance	49,448	64,154	64,154	64,154	63,395	(759)	-1.2%
Total Expense	596,114	643,456	643,456	542,434	616,426	(27,030)	-4.2%

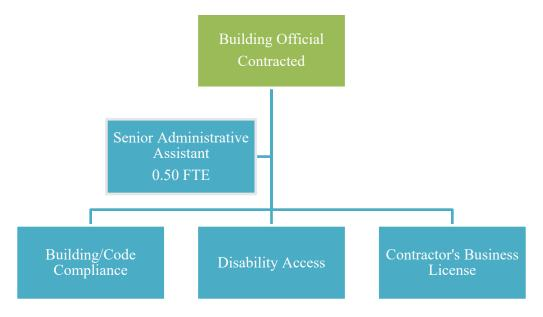
Planning							
Budget Expenditures							
Account Number	2022-23 Actual	2023-24 Adopted Budget	2023-24 Adjusted Budget	2023-24 Estimated Actual	2024-25 Adopted Budget	\$ Inc/(Dec) Adopted vs. Adjusted Budget	% Change Adopted vs. Adjusted Budget
Salaries & Wages							
4010 - Salaries - Full Time	250,053	356,384	356,384	338,000	340,184	(16,200)	-4.5%
4011 - Salaries - Part Time	9,240	4 000	4 000	4.350	4.000	-	0.0%
4012 - Overtime 4023 - One Time Payment	2,956 15,000	4,000 7,500	4,000 7,500	4,250 2,500	4,000	(7,500)	-100.0%
4990 - Staff Time Projects Reimbursement	(68,497)			(25,000)	(91,800)	(91,800)	0.0%
Total Salaries & Wages	208,753	367,884	367,884	319,750	252,384	(115,500)	-31.4%
Benefits							
4104 - Accrual in Lieu	296	- 5 160	- 5 100	4.015	4.022	- (225)	0.0%
4105 - Medicare & Fica 4110 - CalPERS Employer Rate	4,615 56,691	5,168 60,042	5,168 60,042	4,815 60,042	4,933 34,427	(235) (25,615)	-4.5% -42.7%
4111 - CalPERS UAL Cost	-	-	-		74,235	74,235	0.0%
4130 - Health Insurance	40,112	58,338	58,338	37,000	54,141	(4,197)	-7.2%
4140 - Retiree Health Insurance OPEB	1,184	1,600	1,600	1,600	1,600	-	0.0%
4150 - Dental Insurance	4,302	5,883	5,883	3,375	5,181	(702)	-11.9%
4151 - Vision Insurance	481	660	660	400	418	(242)	-36.7%
4181 - Long Term Disability Insurance	1,220	1,582	1,582	1,450	1,392	(190)	-12.0%
4182 - Short Term Disability Insurance 4183 - EAP (Employee Asst Prog)	504 85	658 105	658 105	550 105	627 105	(31)	-4.7% 0.0%
4184 - Life Insurance	175	243	243	225	243		0.0%
Total Benefits	109,666	134,278	134,278	109,562	177,302	43,024	32.0%
Contracted Services							
4210 - Professional Contract Services	178,745	52,840	52,840	26,000	97,470	44,630	84.5%
4211 - Banking Fees 4212 - Internet & Network /Technology Maint	4,864	-	-			-	0.0%
4214 - Litigation Expense	30	-	-	950	_	-	0.0%
4226 - Façade Improvement Programs	17,500	-	-	-	-	-	0.0%
4230 - Recruitment Services	2,082	-	-	-	5,000	5,000	0.0%
4250 - Publications/Legal Notices	4,114	2,500	2,500	1,800	1,800	(700)	-28.0%
Total Contracted Services	207,368	55,340	55,340	28,750	104,270	48,930	88.4%
Services & Supplies							
4310 - Office Supplies	863	3,000	3,000	2,800	1,200	(1,800)	-60.0%
4330 - Misc Supplies & Services	217	-	-	68	250	250	0.0%
4340 - Postage & Printing	1,147	1,000	1,000	1,900	1,600	600	60.0%
4345 - Dues & Subscriptions	8,446	8,700	8,700	8,700	8,700	-	0.0%
Total Services & Supplies	10,673	12,700	12,700	13,468	11,750	(950)	-7.5%
Equipment Rental/Maintenance							
4375 - Equipment Rental/Expenses	3,220	3,500	3,500	3,050	3,050	(450)	-12.9%
Total Equipment Rental/Maintenance	3,220	3,500	3,500	3,050	3,050	(450)	-12.9%
Conference & Training Expense	255	1 505	4.505	400	07-	/===\	25.5-1
4510 - Conference & Training 4515 - Meetings & Travel	850 210	1,500 600	1,500 600	400 100	975 100	(525) (500)	-35.0% -83.3%
Total Conference & Training Expense	1,060	2,100	2,100	500	1,075	(1,025)	-83.3% - 48.8%
. U	,	,,	-,		,	(-,)	
Telecommunications							
4750 - Telecommunications	5,927	3,500	3,500	3,200	3,200	(300)	-8.6%
Total Telecommunications	5,927	3,500	3,500	3,200	3,200	(300)	-8.6%
Allocated Insurance							
4996 - Allocated Liability Insurance	25,551	29,475	29,475	29,475	29,550	75	0.3%
4997 - Allocated Wrkrs Comp Insurance	23,897	34,679	34,679	34,679	33,845	(834)	-2.4%
Total Allocated Insurance	49,448	64,154	64,154	64,154	63,395	(759)	-1.2%
Total Operation	F0C 444	C42 45C	C42 450	F42 424	C4C 42C	(37.000)	4.00/
Total Operation	596,114	643,456	643,456	542,434	616,426	(27,030)	-4.2%

Planning				
Object Details				
-				
Object	Worksheet Description	Worksheet Unit Price	Worksheet Quantity	Worksheet Total
Grand Total		105,780	34	107,495
4990 - Staff Time Project Reimbursement				
	Main Street STG Planning and Redesign Project (note:			
4990 - Staff Time Project Reimb	total grant \$230,178, FY24-25 \$13K)	(3,178)	1	(3,178)
	Main Street Planning and Redesign Project (note: this is			
	not a CIP but in Planning project budget-local match			
4990 - Staff Time Project Reimb	\$30,000)	(19,822)	1	(19,822)
	Active Transporation Plan Update (Planning project			
4990 - Staff Time Project Reimb	budget-local share \$7,800)	(7,800)		())
4990 - Staff Time Project Reimb	PDA Land Use Housing Project Staff Time	(40,000)		· · · ·
4990 - Staff Time Project Reimb	Various Developer Deposit Accounts	(21,000)		, , ,
Total 4990 - Staff Time Project Reimb		(91,800)	5	(91,800)
4210 - Professional Contract Services				
4210 - Professional Contract Services	City Arborist	2,400	1	
4210 - Professional Contract Services	Affordable Housing Monitoring (Rental)	22,000	1	. 22,000
	Tech Support - Planning Commission Meetings (PCA			
4210 - Professional Contract Services	only)	18,700	1	-,
4210 - Professional Contract Services	Vacation rental compliance contract	3,500	1	-,
4210 - Professional Contract Services	Tree deposits relinquished (per tree)	75	12	
4210 - Professional Contract Services	EIFD Contract (carryover)	49,970	1	- ,
Total 4210 - Professional Contract Services		96,645	17	97,470
4220 Mice Supplies 9 Services				
4330 - Misc Supplies & Services	Business cards	50	2	100
4330 - Misc Supplies & Services	Dusiness cards	50	1	. 100
4330 - Misc Supplies & Services	Name plaques for new board/commission members	50	3	150
Total 4330 - Misc Supplies & Services	watte plaques for flew board/commission members	100	5	
Total 4000 - Mile Supplies & Sel Vices		100		250
4345 - Dues & Subscriptions				
4345 - Dues & Subscriptions	American Planning Association, AEP, etc.	1,500	1	1,500
4345 - Dues & Subscriptions	LAFCO	7,200	1	· · · · · · · · · · · · · · · · · · ·
Total 4345 - Dues & Subscriptions		8,700	2	· · · · · · · · · · · · · · · · · · ·
		2,100		2,2.50
4510 - Conference & Training				
4510 - Conference & Training	Planning Commissioner training/SSU conference	35	5	175
4510 - Conference & Training	Staff training	200	4	
Total 4510 - Conference & Training		235	9	
<u> </u>				
4515 - Meetings & Travel				
4515 - Meetings & Travel	Travel for mtgs - to/from Santa rosa, etc	100	1	. 100
Total 4515 - Meetings & Travel	,	100	1	100

BUILDING INSPECTION DEPARTMENT

Mission Statement

The Building Department of City of Sebastopol strives to implement State and City codes in a fair and equitable manner.



Major Accomplishments in 2023-24:

- ✓ Improve coordination with other Departments in project permitting/inspection process
- Enhance City's Emergency Disaster Response Plan
 Adopt and Implement Local Hazard Mitigation Plan
- ✓ Purchase and install Permit Issuance and Tracking Software
- ✓ Permitted and inspected 44-unit affordable housing project including dealing with neighbor complaints. Estimated completion August 24
- ✓ Brought many of our plan checks in house to speed the process and make us more customer friendly and saving the City costs.
- ✓ Issued and inspected about 500 permits-many larger projects.

- ❖ Work with developer in the entitlement process for two downtown hotels.
- Permit and inspect 80 new homes at the north end of town, being responsive to neighbors as much as possible through the process.
- * Facilitate the move in process with Woodmark. Numerious neighbor complaints anticipated.
- Continue to refine our new computer based permitting software.
- * Minimize number of days between code compliance complaints and initial action.

						SUMMARY	- BUILDING
EXPENSE	2022-23 Actual	2023-24 Adopted Budget	2023-24 Adjusted Budget	2023-24 Estimated Actual	2024-25 Adopted Budget	\$ Inc/(Dec) Adopted vs. Adjusted Budget	% Change Adopted vs. Adjusted Budget
Salaries & Wages	47,474	48,027	48,027	48,032	46,781	(1,246)	-2.6%
Benefits	22,430	25,885	25,885	26,090	28,994	3,109	12.0%
Contracted Services	148,236	146,100	146,100	136,100	197,900	51,800	35.5%
Services & Supplies	5,895	5,200	5,200	4,200	5,200	-	0.0%
Equipment Rental/Maintenance	3,508	3,900	3,900	3,600	4,600	700	17.9%
Conference & Training Expense	2,145	500	500	-	-	(500)	-100.0%
Telecommunications	1,914	2,000	2,000	2,000	2,000	-	0.0%
Allocated Insurance	16,450	17,667	17,667	17,667	16,745	(922)	-5.2%
Total Expense	248,051	249,279	249,279	237,689	302,220	52,941	21.2%

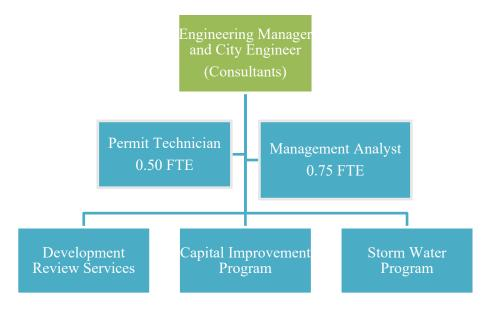
Building							
Budget Expenditures							
- anger - p en anne							
Account Number	2022-23 Actual	2023-24 Adopted Budget	2023-24 Adjusted Budget	2023-24 Estimated Actual	2024-25 Adopted Budget	\$ Inc/(Dec) Adopted vs. Adjusted Budget	% Change Adopted vs. Adjusted Budget
Salaries & Wages							
4010 - Salaries - Full Time	44,373	46,777	46,777	46,782	46,781	4	0.0%
4012 - Overtime	-	-	-	-	-	-	0.0%
4017 - Salaries - COVID-19	601	-	-	-	-	-	0.0%
4023 - One Time Payment	2,500	1,250	1,250	1,250	-	(1,250)	-100.0%
Total Salaries & Wages	47,474	48,027	48,027	48,032	46,781	(1,246)	-2.6%
Benefits							
4101 - Health in Lieu	2,728	3,023	3,023	1,232	_	(3,023)	-100.0%
4105 - Medicare & Fica	730	678	678	697	678	0	0.0%
4110 - CalPERS Employer Rate	16,952	20,025	20,025	17,500	5,857	(14,168)	-70.8%
4111 - CalPERS UAL Cost	-	-	-	-	9,745	9,745	0.0%
4130 - Health Insurance	-	-	-	5,100	11,222	11,222	0.0%
4150 - Dental Insurance	1,584	1,582	1,582	1,050	919	(663)	-41.9%
4151 - Vision Insurance	172	174	174	125	104	(70)	-40.2%
4181 - Long Term Disability Insurance	147	232	232	232	298	66	28.3%
4182 - Short Term Disability Insurance	59	54	54	38	54	-	0.0%
4183 - EAP (Employee Asst Prog)	17	35	35	35	35	-	0.0%
4184 - Life Insurance	40	81	81	81	81	-	0.0%
Total Benefits	22,430	25,885	25,885	26,090	28,994	3,109	12.0%
Contracted Services							
4210 - Professional Contract Services	148,236	146,100	146,100	136,100	197,900	51,800	35.5%
4230 - Recruitment Services	-	-	-	-	-	-	0.0%
Total Contracted Services	148,236	146,100	146,100	136,100	197,900	51,800	35.5%
Services & Supplies							
4310 - Office Supplies	1,595	1,500	1,500	1,500	1,500	-	0.0%
4330 - Misc Supplies & Services	4,098	3,200	3,200	2,500	3,200	-	0.0%
4340 - Postage & Printing	109	-	-	-	-	-	0.0%
4345 - Dues & Subscriptions	93	500	500	200	500	-	0.0%
Total Services & Supplies	5,895	5,200	5,200	4,200	5,200		0.0%
Equipment Rental/Maintenance							
4375 - Equipment Rental/Expenses	3,508	3,900	3,900	3,600	4,600	700	17.9%
Total Equipment Rental/Maintenance	3,508	3,900	3,900	3,600	4,600	700	17.9%
Conference & Training Expense							
4510 - Conference & Training	2,145	500	500	_	_	(500)	-100.0%
Total Conference & Training Expense	2,145	500	500	-	-	(500)	-100.0%
Telecommunications							
4750 - Telecommunications	1,914	2,000	2,000	2,000	2,000	_	0.0%
Total Telecommunications	1,914	2,000	2,000	2,000	2,000	-	0.0%
Allocated Insurance							
4996 - Allocated Liability Insurance	13,259	13,115	13,115	13,115	12,300	(815)	-6.2%
4997 - Allocated Wrkrs Comp Insurance	3,191	4,552	4,552	4,552	4,445	(107)	-2.4%
Total Allocated Insurance	16,450	17,667	17,667	17,667	16,745	(922)	-5.2%
Total Operation	248,051	2/0 270	240 270	227 600	302,220	E2 0/4	21 20/
rotal Operation	248,051	249,279	249,279	237,689	302,220	52,941	21.2%

Building					
Object Details					
Object	Worksheet Description	Worksheet Unit Price	Worksheet Quantity	Worksh Total	neet
Grand Total		205,700		8	205,700
4210 - Professional Contract Services	Corelogic Information Solutions - Property Data				
4210 - Professional Contract Services	Information	2,400		1	2,400
4210 - Professional Contract Services	Flood Gauge (US Geological)	10,000		1	10,000
4210 - Professional Contract Services	Local Hazard Mitigation Plan (LHMP) Contract	10,000		1	10,000
4210 - Professional Contract Services	Phillips & Seabrook Contract	175,000		1	175,000
4210 - Professional Contract Services	Planeteria - ADA Annual Website Review	500		1	500
Total 4210 - Professional Contract Services		197,900		5	197,900
4330 - Misc Supplies & Services					
4330 - Misc Supplies & Services	ADT Security Monitoring	700		1	700
4330 - Misc Supplies & Services	Routine Department	2,500		1	2,500
Total 4330 - Misc Supplies & Services		3,200		2	3,200
4375 - Equipment Rental/Expenses					
4375 - Equipment Rental/Expenses	Canon Lease	4,600		1	4,600
Total 4375 - Equipment Rental/Expenses		4,600		1	4,600

ENGINEERING DEPARTMENT

Mission Statement

The Department of Engineering provides core services for mandated permit compliance, engineering support for the City's public infrastructure system, and private development review that affects the public right of way.



Major Accomplishments in 2023-24:

- ✓ Bodega Avenue Bike Lanes and Pavement Rehabilitation project:
 - Begin construction of Phase 1 from High Street to Robinson Road/Nelson Way
 - Complete environmental and design of Phase 2
 - Secure grant funding for Phase 2 work from Robinson Road to Pleasant Hill Road
- Continue grant funding pursuits for: ATP (Active Transportation Program) grant for Ragle Road/West Side bicycle trail, Citywide pavement resurfacing, additional grant funding for the Burbank Farm restroom facility, and Calder Creek re-naturalization.
- ✓ Complete construction of ADA curb ramps along SR 116 and intersection improvements at Bodega/Robinson and Bodega/Florence upon authorization of award of Quick Strike grant funding.
- ✓ Continue support of the Santa Rosa Plain Groundwater Sustainability Agency GSA) via participating in the GSA TAC, and the GSA Board and monitor/review potential rate increases.
- ✓ Continue to participate in the MS4 stormwater permit renewal process.
- Continue to search for grant and funding opportunities to continue moving forward with the Citywide Pavement and Repairs Program to improve and maintain the city's street and road network.
- ✓ Establish an undergrounding district for overhead utilities to utilize existing Rule 20A monies.
- ✓ In coordination with the Planning Department, continue to develop and implement parklets framework for permanent parklets on Caltrans right of way.
- ✓ Continue to coordinate with Caltrans on the ongoing projects listed in FY 2023-24 to completion and other Caltrans-initiated projects in the city: pedestrian crossing beacons at SR 116/McKinley and SR 116/Danmar.
- ✓ Continue to support and develop prioritized sewer service improvements to areas within the City that pose a threat to public health and the environment as a result of deficiencies in existing sewer systems, including Zimpher Creek Sewer replacement / relocation and others list in FY 2022-23 CIP.

SUMMARY - ENGINEERING							NGINEERING
						\$ Inc/(Dec)	% Change
		2023-24	2023-24	2024-25	2024-25	Adopted vs.	Adopted vs.
	2022-23	Adopted	Adjusted	Estimated	Adopted	Adjusted	Adjusted
EXPENSE	Actual	Budget	Budget	Actual	Budget	Budget	Budget
Salaries & Wages	89,238	124,686	124,686	124,686	214,472	89,786	72.0%
Benefits	34,427	53,037	53,037	56,788	95,073	42,036	79.3%
Contracted Services	316,077	293,200	293,200	298,800	139,380	(153,820)	-52.5%
Services & Supplies	38,439	60,630	60,630	54,630	56,300	(4,330)	-7.1%
Equipment Rental/Maintenance	5,974	6,400	6,400	6,400	6,800	400	6.3%
Conference & Training Expense	127	250	250	200	250	-	0.0%
Telecommunications	2,575	3,600	3,600	3,000	3,600	-	0.0%
Allocated Insurance	28,911	42,394	42,394	42,394	37,145	(5,249)	-12.4%
Total Expense	515,766	584,197	584,197	586,898	553,020	(31,177)	-5.3%

Engineering							
Budget Expenditures							
Account Number	2022-23 Actual	2023-24 Adopted Budget	2023-24 Adjusted Budget	2023-24 Estimated Actual	2024-25 Adopted Budget	\$ Inc/(Dec) Adopted vs. Adjusted Budget	% Change Adopted vs. Adjusted Budget
Salaries & Wages							
4010 - Salaries - Full Time	65,353	121,561	121,561	121,561	214,472	92,911	76.4%
4011 - Salaries - Part Time	19,315	-	-	-	-	-	0.0%
4017 - Salaries - COVID-19	819	-	-	-	-	-	0.0%
4023 - One Time Payment	3,750	3,125	3,125	3,125	-	(3,125)	-100.0%
Total Salaries & Wages	89,238	124,686	124,686	124,686	214,472	89,786	72.0%
Benefits							
4105 - Medicare & Fica	1,199	1,763	1,763	1,763	3,110	1,347	76.4%
4110 - CalPERS Employer Rate	19,716	25,672	25,672	25,672	21,482	(4,190)	-16.3%
4111 - CalPERS UAL Cost	-		,	,-:-	25,320	25,320	0.0%
4130 - Health Insurance	8,416	22,120	22,120	22,120	35,984	13,864	62.7%
4140 - Retiree Health Insurance OPEB	3,733	-	,	3,750	3,750	3,750	0.0%
4150 - Dental Insurance	903	2,282	2,282	2,282	3,270	988	43.3%
4151 - Vision Insurance	93	255	255	255	352	97	38.0%
4181 - Long Term Disability Insurance	184	521	521	521	1,088	567	109.0%
4182 - Short Term Disability Insurance	92	193	193	193	369	176	90.8%
4183 - EAP (Employee Asst Prog)	28	70	70	70	105	35	50.1%
4184 - Life Insurance	62	162	162	162	243	81	50.0%
Total Benefits	34,427	53,037	53,037	56,788	95,073	42,036	79.3%
Contracted Services							
4210 - Professional Contract Services	315,691	291,700	291,700	297,300	132,700	(159,000)	-54.5%
4212 - Internet & Network /Technology Maint		1,500	1,500	1,500	1,680	180	12.0%
4230 - Recruitment Services	385		1,500		5,000	5,000	0.0%
Total Contracted Services	316,077	293,200	293,200	298,800	139,380	(153,820)	-52.5%
Control Constitut							
Services & Supplies	4.000	2.450	2,150	1 100	1 100	(4.050)	40.00
4330 - Misc Supplies & Services	4,966	2,150	2,150	1,100	1,100	(1,050)	-48.8%
4340 - Postage & Printing	32.465	- 50.400		30	-	(2.200)	0.0%
4345 - Dues & Subscriptions	33,465	58,480	58,480	53,500	55,200	(3,280)	-5.6%
Total Services & Supplies	38,439	60,630	60,630	54,630	56,300	(4,330)	-7.1%
Equipment Rental/Maintenance							
4375 - Equipment Rental/Expenses	5,974	6,400	6,400	6,400	6,800	400	6.3%
Total Equipment Rental/Maintenance	5,974	6,400	6,400	6,400	6,800	400	6.3%
Conference & Training Expense							
4515 - Meetings & Travel	127	250	250	200	250	-	0.0%
Total Conference & Training Expense	127	250	250	200	250	-	0.0%
Telecommunications							
4750 - Telecommunications	2,575	3,600	3,600	3,000	3,600	-	0.0%
Total Telecommunications	2,575	3,600	3,600	3,000	3,600	-	0.0%
Allocated Insurance							
4996 - Allocated Liability Insurance	22,454	30,565	30,565	30,565	25,600	(4,965)	-16.2%
4997 - Allocated Wrkrs Comp Insurance	6,457	11,829	11,829	11,829	11,545	(284)	-2.4%
Total Allocated Insurance	28,911	42,394	42,394	42,394	37,145	(5,249)	-12.4%
Total Operation	515,766	584,197	584,197	586,898	553,020	(31,177)	-5.3%
Total Operation	313,700	JU4,131	J04,137	300,030	333,020	(31,111)	-3.3/

Engineering					
Object Details					
•					
		Worksheet			
	Worksheet	Unit	Worksheet	Worksheet	
ALFRE	Description	Price	Quantity	Total	
Grand Total	- 5550, p. 150	189.580	13	189.580	
			_	,	
4210 - Professional Contract Services					
4210 - Professional Contract Services	Annual storm water report assistance	25,700	1	25,700	
	Engineering Management Services: 7/1 to 12/31/24 reduce level of	,		,	
4210 - Professional Contract Services	service by 25%; eliminate service from 1/1 to 6/30/25	45,000	1	45,000	
	Interim City Engineer - same explanation of reduction and				
4210 - Professional Contract Services	elimination of services as above	45,000	1	45,000	
	Engineering Management Services: Provide as-needed technical				
4210 - Professional Contract Services	support for Franchise Agreement renewal	5,000		5,000	
	Mandate storm water creek sampling-RWQCB suspended September				
4210 - Professional Contract Services	2022/Est. update Sep 2024	500	1	500	
4210 - Professional Contract Services	Public outreach services for engineering activities	1,500	1	1,500	
	RRWA technical support and MS4 co-permittee support to assist City				
4210 - Professional Contract Services	staff to attend RRWA meetings in lieu of Engineering oncall.	10,000	1	10,000	
4210 - Professional Contract Services	Traffic Engineering Services (Shift to Police Dept)	-	1	-	
Total 4210 - Professional Contract Services		132,700	7	132,700	
		,			
4212 - Internet & Network /Technology Maint					
Expense	Breeze Software (CIP)	1,680	1	1,680	
Total 4212 - Internet & Network /Technology Maint		1,680	1	1,680	
4345 - Dues & Subscriptions					
4345 - Dues & Subscriptions	5-year permit renewal technical support	5,000	1	-,	
4345 - Dues & Subscriptions	Adobe Acrobat	200	1	200	
4345 - Dues & Subscriptions	Russian River Water Shed work plan	36,000	1	36,000	
4345 - Dues & Subscriptions	SCTA Annual Fee	6,000	1	6,000	
4345 - Dues & Subscriptions	State Water Resources Control Board annual permit fee	8,000	1	8,000	
Total 4345 - Dues & Subscriptions		55,200	5	55,200	
4330 - Misc. Supplies & Services					
4330 - Misc Supplies & Services	Office supplies-reduced amount based on actual estimate	1,100	1	1,100	
4000 Iviiot Supplies & Sel vices	office supplies reduced amount based on actual estimate	1,100	1	1,100	
4375 - Equipment Rental & Maint.					
4375 - Equipment rental & maint.	Copier lease (managed by Admin Services) slight increase	6.800	1	6,800	

FIRE DEPARTMENT

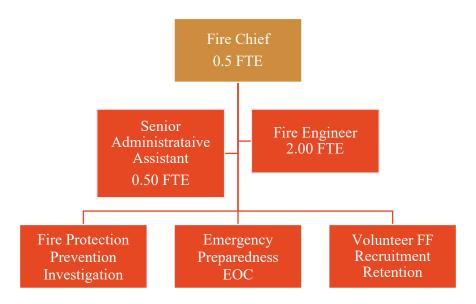
Mission Statement

Sebastopol Volunteer Fire Department's mission is to be a leading emergency service organization that:

- Meets the service requirements of our community in fire prevention, fire suppression, emergency medical services, rescue, and education.
- Utilizes and improves the dedication and skills of our people.
- Continually improves all of our services and operations.

In carrying out this Mission, the Sebastopol Volunteer Fire Department will:

- Give top priority to firefighter safety and environmental concerns
- Encourage the professional and personal development of our members
- Work as teams to take full advantage of our skills, knowledge, and creativity
- Communicate openly and honestly to our members and community in order to inspire trust and confidence



Major Accomplishments in 2023-24:

- ✓ Make forward progress on challenges related to staffing, including hiring a second Fire Engineer
- ✓ Continue to improve the fire safety inspection program
- ✓ Provide In-County and Out-of-County Upstaffing and Wildland Strike Teams
- ✓ Replacement of outdated Recuse with new engine.

Goals and Objectives for 2024-25:

- 1. **Emergency Response Efficiency**: Using NFPA 1720 as a goal, optimizing emergency response protocols, training, and equipment to minimize response times and maximize effectiveness in saving lives and property.
- 2. **Successful Fire Service Merger:** Ensure an efficient merger with the Gold Ridge Fire Protection District by July 1, 2025.
- 3. **Training Programs**: Investing in ongoing training for firefighters to enhance their skills and adapt to evolving firefighting and emergency medical techniques and technologies.
- 4. **Maintenance**: Ensuring all firefighting apparatus, equipment, and personal protective equipment is well-maintained to respond effectively to emergencies without incurring unnecessary exposures/injuries to responders or significant repair costs.
- 5. **Community Outreach**: Implementing cost-effective public education campaigns to promote fire/life safety and prevention, reducing the occurrence of emergencies

						SUMI	MARY - FIRE
		2023-24	2023-24	2023-24	2024-25	\$ Inc/(Dec) Adopted vs.	% Change Adopted vs.
	2022-23	Adopted	Adjusted	Estimated	Adopted	Adjusted	Adjusted
EXPENSE	Actual	Budget	Budget	Actual	Budget	Budget	Budget
Salaries & Wages	615,204	693,879	390,079	231,050	233,856	(156,223)	-40.0%
Benefits	241,900	305,098	305,098	153,782	181,460	(123,637)	-40.5%
Contracted Services	128,225	138,000	441,800	532,600	752,849	311,049	70.4%
Services & Supplies	64,217	91,700	91,700	76,600	90,200	(1,500)	-1.6%
Special Programs	10,050	2,000	2,000	7,100	-	(2,000)	-100.0%
Equipment (under \$10K)	30,304	-	-	-	20,000	20,000	0.0%
Equipment Rental/Maintenance	8,849	29,600	29,600	25,000	39,600	10,000	33.8%
Vehicle Expense	47,103	77,500	77,500	75,000	66,500	(11,000)	-14.2%
Conference & Training Expense	9,989	10,000	10,000	10,000	13,000	3,000	30.0%
Utilities	20,651	11,000	11,000	11,000	16,345	5,345	48.6%
Telecommunications	9,944	9,200	9,200	9,700	9,200	-	0.0%
Allocated Insurance	100,054	115,926	115,926	115,926	100,900	(15,026)	-13.0%
Capital Outlay	16,214	70,000	70,000	40,000	12,000	(58,000)	-82.9%
Total Expense	1,302,704	1,553,903	1,553,903	1,287,758	1,535,910	(17,993)	-1.2%

Fire							
Budget Expenditures							
Account Number	2022-23 Actual	2023-24 Adopted Budget	2023-24 Adjusted Budget	2023-24 Estimated Actual	2024-25 Adopted Budget	\$ Inc/(Dec) Adopted vs. Adjusted Budget	% Change Adopted vs. Adjusted Budget
Salaries & Wages							
4010 - Salaries - Full Time	257,600	382,329	382,329	220,150	218,856	(163,473)	-42.8%
4011 - Salaries - Part Time	562	-	-	-		-	0.0%
4012 - Overtime	3,653	1,500	1,500	9,650	15,000	13,500	900.0%
4013 - VFF Duty Shift	97,400	85,000	-	-	- ,	-	0.0%
4014 - Part Time (Calls/Drills)	132,932	150,000	-	-	-	-	0.0%
4015 - Part Time (Captain Weekends) 4016 - Part-Time (Retention)	28,200	28,800 40,000	-	-	- ·	-	0.0%
4017 - Salaries - COVID-19	80,000 2,357	40,000		-	_		0.0%
4023 - One Time Payment	12,500	6,250	6,250	1,250		(6,250)	-100.0%
Total Salaries & Wages	615,204	693,879	390,079	231,050	233,856	(156,223)	-40.0%
	0.20,200	555,515				(===,===,	10107
Benefits							
4100 - Employee Benefits	-	17,000	17,000	-	-]	(17,000)	-100.0%
4101 - Health in Lieu	2,728	3,023	3,023	1,232	6,046	3,023	100.0%
4104 - Accrual in Lieu	36,799	-	-	-	-	-	0.0%
4105 - Medicare & Fica	37,724	5,544	5,544	6,400	3,173	(2,371)	-42.8%
4110 - CalPERS Employer Rate	117,535	170,650	170,650	115,000	41,353	(129,297)	-75.8%
4111 - CalPERS UAL Cost	- 27.277	- 06.276	- 00.270	45.000	88,591	88,591	0.0%
4130 - Health Insurance 4140 - Retiree Health Insurance OPEB	27,377	86,276	86,276	15,000	22,443	(63,833) 4,000	-74.0% 0.0%
4150 - Dental Insurance	3,949 4,669	11,074	11,074	4,000 2,000	4,000 5,139	(5,934)	-53.6%
4151 - Vision Insurance	515	1,218	1,218	2,000	550	(668)	-54.8%
4170 - Fire Service CSFA Award	5,350	4,200	4,200	5,350	5,350	1,150	27.4%
4180 - Fire LTD Disability Insurance	3,021	3,200	3,200	3,200	3,200	-	0.0%
4181 - Long Term Disability Insurance	860	1,775	1,775	500	895	(881)	-49.6%
4182 - Short Term Disability Insurance	322	673	673	200	372	(301)	-44.8%
4183 - EAP (Employee Asst Prog)	925	140	140	500	105	(35)	-25.0%
4184 - Life Insurance	126	324	324	150	243	(81)	-25.0%
Total Benefits	241,900	305,098	305,098	153,782	181,460	(123,637)	-40.5%
Contracted Services							
4210 - Professional Contract Services	116 815	112.000	112.000	202.000	402.700	200 700	256.5%
4230 - Recruitment Services	116,815 11,411	113,000 25,000	113,000 25,000	203,800 25,000	402,799 6,250	289,799 (18,750)	-75.0%
4413 - VFF Duty Shift	11,411	25,000	85,000	85,000	85,000	(18,750)	0.0%
4414 - VFF Calls/Drills	_	-	150,000	150,000	150,000	_	0.0%
4415 - VFF Captain Weekends	-	-	28,800	28,800	28,800	-	0.0%
4416 - VFF Expanded Coverage	-	-	40,000	40,000	80,000	40,000	100.0%
Total Contracted Services	128,225	138,000	441,800	532,600	752,849	311,049	70.4%
Services & Supplies	4 000	3.500	3.500	4 000	2.000	500	20.00
4310 - Office Supplies	1,908	2,500	2,500	1,800	3,000	500	20.0%
4330 - Misc Supplies & Services 4340 - Postage & Printing	47,708 57	75,700	75,700	61,700 100	71,700	(4,000)	-5.3% 0.0%
4340 - Postage & Printing 4345 - Dues & Subscriptions	14,544	13,500	13,500	13,000	15,500	2,000	14.8%
Total Services & Supplies	64,217	91,700	91,700	76,600	90,200	(1,500)	-1.6%
Special Programs	10.000	2 222	2.225	7.105		(0.005)	400.5
4890 - Other Community Support	10,050	2,000	2,000	7,100	-	(2,000)	-100.0%
Total Special Programs	10,050	2,000	2,000	7,100	-	(2,000)	-100.0%
Equipment (under \$10K)							
					20,000	20,000	0.0%
4370 - Equipment(under \$10K) Total Equipment (under \$10K)	30,304 30,304	-	-	-	20,000	20,000	0.0%

Fire							
Budget Expenditures							
	2022-23	2023-24 Adopted	2023-24 Adjusted	2023-24 Estimated	2024-25 Adopted	\$ Inc/(Dec) Adopted vs. Adjusted	% Change Adopted vs. Adjusted
Account Number	Actual	Budget	Budget	Actual	Budget	Budget	Budget
Equipment Rental/Maintenance							
4375 - Equipment Rental/Expenses	3,509	4,600	4,600	-	4,600	-	0.0%
4378 - Equipment Maintenance	5,341	25,000	25,000	25,000	35,000	10,000	40.0%
Total Equipment Rental/Maintenance	8,849	29,600	29,600	25,000	39,600	10,000	33.8%
Vehicle Expense							
4380 - Vehicle Maintenance	34,952	44,500	44,500	42,000	33,500	(11,000)	-24.7%
4390 - City Vehicle Fuel Expense	12,151	33,000	33,000	33,000	33,000	-	0.0%
Total Vehicle Expense	47,103	77,500	77,500	75,000	66,500	(11,000)	-14.2%
Conference & Training Expense							
4510 - Conference & Training	8,119	10,000	10,000	10,000	13,000	3,000	30.0%
4515 - Meetings & Travel	1,870	-	-	-	-	-	0.0%
Total Conference & Training Expense	9,989	10,000	10,000	10,000	13,000	3,000	30.0%
Utilities							
4710 - Utilities - Gas & Electric	19,079	8,000	8,000	8,000	8,000	-	0.0%
4711 - Utilities - City Bill	1,572	3,000	3,000	3,000	8,345	5,345	178.2%
Total Utilities	20,651	11,000	11,000	11,000	16,345	5,345	48.6%
Telecommunications							
4750 - Telecommunications	9,944	9,200	9,200	9,700	9,200	-	0.0%
Total Telecommunications	9,944	9,200	9,200	9,700	9,200	-	0.0%
Allocated Insurance							
4996 - Allocated Liability Insurance	55,747	60,460	60,460	60,460	64,600	4,140	6.8%
4997 - Allocated Wrkrs Comp Insurance	44,307	55,466	55,466	55,466	36,300	(19,166)	-34.6%
Total Allocated Insurance	100,054	115,926	115,926	115,926	100,900	(15,026)	-13.0%
Capital Outlay							
5100 - Capital Outlay	16,214	70,000	70,000	40,000	12,000	(58,000)	-82.9%
Total Capital Outlay	16,214	70,000	70,000	40,000	12,000	(58,000)	-82.9%
Total Operation	1,302,704	1,553,903	1,553,903	1,287,758	1,535,910	(17,993)	-1.2%

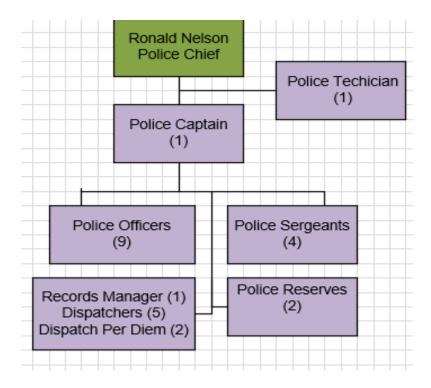
Fire				
Object Details				
- Coject Details		Worksheet		
	Worksheet	Unit	Worksheet	Worksheet
Object	Description	Price	Quantity	Total
Grand Total				
4170 - Fire Service CSFA Award				
4170 - Fire Service CSFA Award	Cetera Retirement Plan/First Allied Retirement	5,350	1	5,350
Total 4170 - Fire Service CSFA Award		5,350	1	5,350
4180 - Fire LTD Disability Insurance				
4180 - Fire LTD Disability Insurance	Payment of Disability Ins	3,200	1	3,200
Total 4180 - Fire LTD Disability Insurance		3,200	1	3,200
4210 - Professional Contract Services				
4210 - Professional Contract Services	Redcom Dispatch Services	59,000	1	· · · · · · · · · · · · · · · · · · ·
4210 - Professional Contract Services	Plan Review Consulting	1,000	1	
4210 - Professional Contract Services	LAFCO Study	30,000	1	
4210 - Professional Contract Services	Community relations related to consolidation	15,000	1	
4210 - Professional Contract Services	Consolidation Negotiation Advising	50,000	1	,
4210 - Professional Contract Services 4210 - Professional Contract Services	GoldRidge Contract (Fire Chief Support) MYN/SNCU Contract	136,799 11,000	1	•
4210 - Professional Contract Services	Explore CERT and Fall Prevention	100,000	1	
Total 4210 - Professional Contract Services	Explore CERT and Full Free Childin	402,799	8	
		.02,755		102,755
4230 - Recruitment Services				
4230 - Recruitment Services	Recruitment of new volunteers	6,250	1	6,250
Total 4230 - Recruitment Services		6,250	1	
4310 - Office Supplies				
4310 - Office Supplies	Office Depot	3,000	1	3,000
Total 4310 - Office Supplies		3,000	1	3,000
4330 - Misc Supplies & Services - Operations				
4330 - Misc Supplies & Services - Operations	ADT Camera Security Monitoring	700	1	
4330 - Misc Supplies & Services - Operations	Aim Mail Center	250	1	+
4330 - Misc Supplies & Services - Operations	City of Healdsburg (CUPA/CERS)	1,500	1	
4330 - Misc Supplies & Services - Operations	County OP Area Emergency Services Contract	2,000	1	
4330 - Misc Supplies & Services - Operations	Hardware and Small Parts	7,500	1	· · · · · · · · · · · · · · · · · · ·
4330 - Misc Supplies & Services - Operations 4330 - Misc Supplies & Services - Operations	Kaiser Medicals/Physicals	5,000 500	1	
4330 - Misc Supplies & Services - Operations 4330 - Misc Supplies & Services - Operations	Life Assist Medical Supplies Major Alarm FD Monitoring	750	1	
4330 - Misc Supplies & Services - Operations	Medical Supplies	5,000	1	
4330 - Misc Supplies & Services - Operations	OS System Water Rescue Dry Suits	2,000	1	
4550 Mise supplies & services Operations	os system water nescue bry suits	2,000		2,000
4330 - Misc Supplies & Services - Operations	Replacement PPE (structural, wildland, and EMS) for 10% of staff	30,000	1	30,000
4330 - Misc Supplies & Services - Operations	Station/Living Area Supplies	10,500	1	
4330 - Misc Supplies & Services - Operations	Uniform and Apparel	6,000	1	
Total 4330 - Misc Supplies & Services		71,700	13	71,700
4345 - Dues & Subscriptions				
4345 - Dues & Subscriptions	Active 911	150	1	
4345 - Dues & Subscriptions	Cal Chief's Membership	500	1	
4345 - Dues & Subscriptions	CSFA FF Membership	2,700	1	-
4345 - Dues & Subscriptions	I Am Responding	700	1	
4345 - Dues & Subscriptions	IAFC Membership	300	1	
4345 - Dues & Subscriptions	Image Trend	2,500	1	
4345 - Dues & Subscriptions	National Fire Codes (Electronic Version)	1,700	1	
4345 - Dues & Subscriptions	NFPA Membership	450	1	
4345 - Dues & Subscriptions 4345 - Dues & Subscriptions	Norcal FPO Membership	100 400	1	
4345 - Dues & Subscriptions 4345 - Dues & Subscriptions	SCFCA Dues Tablet Command	6,000		
Total 4345 - Dues & Subscriptions	rusice communu	15,500	11	-
. Sta. 1343 Bucs & Subscriptions		13,300		13,300

Fire				
Object Details				
Object Details		Worksheet		
	Worksheet	Unit	Worksheet	Worksheet
Object	Description	Price	Quantity	Total
4370 - Equipment(under \$10K)		11100	Quantity	1000
4370 - Equipment(under \$10K)	Portable Radios	20,000	1	20,000
Total 4370 - Equipment(under \$10K)		20,000	1	
The second secon		.,		.,
4375 - Equipment Rental/Expenses				
4375 - Equipment Rental/Expenses	Copier	4,600	1	4,600
Total 4375 - Equipment Rental/Expenses		4,600	1	4,600
4378 - Equipment Maintenance				
4370 - Equipment(under \$10K)	Breathing Air Systems, Mallory Safety, Flow Tests, SCBA	5,000	1	5,000
4370 - Equipment(under \$10K)	Communications	5,000	1	
4378 - Equipment Maintenance	Air Exchange (Plymovent)	2,000	1	
4378 - Equipment Maintenance	Fire Safety Supply	1,500	1	
4378 - Equipment Maintenance	Misc Small Tools and Equipment	19,000	1	
4378 - Equipment Maintenance	Physio Control (AEDs)	1,500	1	,
4378 - Equipment Maintenance	Sign Dynamics	1,000	1	
Total 4378 - Equipment Maintenance		35,000	5	35,000
4380 - Vehicle Maintenance				
4380 - Vehicle Maintenance	BAAQM Permits (Air Quality Permits)	1,000	1	
4380 - Vehicle Maintenance	Ladder and Pump Testing	4,000	1	-
4380 - Vehicle Maintenance Total 4380 - Vehicle Maintenance	Vehicle Repairs & Maintenance	28,500	1 3	
Total 4380 - Venicie Maintenance		33,500	3	33,500
4390 - City Vehicle Fuel Expense				
4390 - City Vehicle Fuel Expense	Flyers Energy (Fuel)	30,000	1	30,000
4390 - City Vehicle Fuel Expense	Stroupe Petroleum (ConVault Fuel Tank)	3,000	1	
Total 4390 - City Vehicle Fuel Expense	Stroupe retroieum (convuut ruer rum)	33,000	2	
			_	
4510 - Conference & Training				
4510 - Conference & Training	Fire Service Bookstore	500	1	500
4510 - Conference & Training	Member Training & Target Solution software	11,500	1	-
4510 - Conference & Training	SR Training Tower	1,000	1	1,000
Total 4510 - Conference & Training		13,000	3	13,000
4710 - Utilities				
4710 - Utilities	PG&E	8,000	1	-
4711 - Utilities	City Water/Sewer	8,345	1	
Total 4711 - Utilities - City Bill		8,345	1	8,345
				1
4750 - Telecommunications - Operations				
4750 - Telecommunications - Operations	AT&T FOC DD Pax	750	1	
4750 - Telecommunications - Operations	AT&T EOC PD Router	750	1	
4750 - Telecommunications - Operations	Comcast (TV Service)	600	1	
4750 - Telecommunications - Operations	Dias Phone Systems	2,400	1	
4750 - Telecommunications - Operations	Sonic Fiber	1,300	1	-
4750 - Telecommunications - Operations	Verizon iPad (Fire Engines)/ (2) Cell Phones	3,400	6	
Total 4750 - Telecommunications		9,200	6	9,200
F100 - Capital Outlay				+
5100 - Capital Outlay 5100 - Capital Outlay	Garage Bay Door	12,000	1	12,000
Total 5100 - Capital Outlay	Garage bay Door	12,000	1	

POLICE DEPARTMENT

Mission Statement

The Sebastopol Police Department is committed to preserving life, peace, and property by providing policing that embodies integrity, professionalism, humanity, and service to the community.



Major Accomplishments in 2023-24:

- ✓ Delivered effective, collaborative policing services to the Sebastopol community.
- ✓ Improved visibility with proactive foot and vehicle patrols, and community engagement and outreach in the Sebastopol business and downtown areas. Focused enforcement on traffic, unhoused issues, and community policing that are required daily duties of patrol officers.
- ✓ Major progress in meeting best practice standards outlined in our Training Program Manual.
- ✓ Initiated a wellness program.
- ✓ Development of a Citizen's Police Experience to be held in Fall 2024 to increase community engagement and solicit volunteers for the police department.

Goals and Objectives for 2024-25:

- * Revitalize the Citizen Volunteer Program.
- **Section** Establish a Community Advisory Panel to the Chief of Police.
- ❖ Continue to evaluate and modify service delivery models and operational costs to best align with budgetary constraints, while maintaining adequate safety levels.

						SUMMA	RY - POLICE
EXPENSE	2022-23 Actual	2023-24 Adopted Budget	2023-24 Adjusted Budget	2023-24 Estimated Actual	2024-25 Adopted Budget	\$ Inc/(Dec) Adopted vs. Adjusted Budget	% Change Adopted vs. Adjusted Budget
Salaries & Wages	2,294,233	2,512,529	2,512,529	2,323,916	2,398,398	(114,131)	-4.5%
Benefits	1,717,569	1,967,541	1,967,541	1,925,055	1,995,311	27,770	1.4%
Contracted Services	289,071	155,450	155,450	150,151	271,565	116,115	74.7%
Services & Supplies	114,489	38,450	38,450	44,243	35,952	(2,499)	-6.5%
Special Programs	7,669	6,000	6,000	6,000	-	(6,000)	-100.0%
Equipment (under \$10K)	7,092	-	-	4,357	-	-	0.0%
Equipment Rental/Maintenance	20,348	11,300	11,300	8,300	10,540	(760)	-6.7%
Vehicle Expense	47,273	36,000	36,000	32,000	37,000	1,000	2.8%
Conference & Training Expense	24,141	31,660	31,660	29,679	32,745	1,085	3.4%
Utilities	33,504	33,000	33,000	31,425	37,650	4,650	14.1%
Telecommunications	31,051	30,000	30,000	26,500	31,700	1,700	5.7%
Allocated Insurance	416,260	482,972	482,972	482,970	465,630	(17,342)	-3.6%
Capital Outlay	-	172,830	172,830	147,830	50,000	(122,830)	
Total Expense	5,002,699	5,477,732	5,477,732	5,212,426	5,366,490	(111,241)	-2.0%

Police							
Budget Expenditures							
Account Number	2022-23 Actual	2023-24 Adopted Budget	2023-24 Adjusted Budget	2023-24 Estimated Actual	2024-25 Adopted Budget	\$ Inc/(Dec) Adopted vs. Adjusted Budget	% Change Adopted vs. Adjusted Budget
Salaries & Wages							
4010 - Salaries - Full Time	1,659,593	2,291,529	2,291,529	2,000,000	2,188,398	(103,131)	-4.5%
4011 - Salaries - Part Time	10,952	18,000	18,000	42,000	35,000	17,000	94.4%
4012 - Overtime	299,944	143,000	143,000	210,000	175,000	32,000	22.4%
4017 - Salaries - COVID-19	4,310	-	-	-	- '	-	0.0%
4019 - WC- 4850/Temp Disb	11,907	-	-	-	-]	i i	0.0%
4020 - ADPP	11,917	-	-	11,916		-	0.0%
4022 - Overtime-R12	97,360	-	-	-		-	0.0%
4023 - One Time Payment	198,250	60,000	60,000	60,000	. .	(60,000)	-100.0%
Total Salaries & Wages	2,294,233	2,512,529	2,512,529	2,323,916	2,398,398	(114,131)	-4.5%
Benefits							
4100 - Employee Benefits	23,674	44,000	44,000	44,000	20,000	(24,000)	-54.5%
4101 - Health in Lieu	9,311	12,092	12,092	9,855	6,046	(6,046)	-50.0%
4102 - Uniform Allowance	17,800	18,000	18,000	16,800	19,000	1,000	5.6%
4103 - Holiday Pay	159,818	243,683	243,683	145,313	232,109	(11,574)	-4.7%
4104 - Accrual in Lieu	44,200	65,000	65,000	33,553	77,300	12,300	18.9%
4105 - Medicare & Fica	38,742	33,227	33,227	39,192	31,732	(1,495)	-4.5%
4110 - CalPERS Employer Rate	955,604	963,828	963,828	1,126,312	337,576	(626,252)	-65.0%
4111 - CalPERS UAL Cost	-	-	-	-	627,273	627,273	0.0%
4122 - Reitrement Health Savings Plan	31,233	35,000	35,000	46,985	40,000	5,000	14.3%
4130 - Health Insurance	324,888	427,555	427,555	351,842	473,827	46,272	10.8%
4140 - Retiree Health Insurance OPEB	57,528	59,480	59,480	51,987	59,500	20	0.0%
4145 - PORAC LTD Insurance 4150 - Dental Insurance	3,079 41,888	6,378 50,126	6,378 50,126	2,520	6,280 54,498	(98) 4,372	-1.5% 8.7%
4150 - Dental insurance 4151 - Vision Insurance	41,000	5,592	5,592	45,172 4,754	5,759	167	3.0%
4181 - Long Term Disability Insurance	2,901	795	795	4,734	1,460	665	83.6%
4182 - Short Term Disability Insurance	222	314	314	415	561	247	78.8%
4183 - EAP (Employee Asst Prog)	614	770	770	641	770	(0)	0.0%
4184 - Life Insurance	1,427	1,701	1,701	1,500	1,620	(81)	-4.8%
Total Benefits	1,717,569	1,967,541	1,967,541	1,925,055	1,995,311	27,770	1.4%
Contracted Services	122 221	442.000	112.000		204 245	22.24	70 70
4210 - Professional Contract Services	130,301	112,000	112,000	90,000	201,315	89,315	79.7%
4212 - Internet & Network /Technology Maint 4214 - Litigation Expense	33,253 95,296	23,450 20,000	23,450	28,151 25,000	30,250	6,800 (20,000)	29.0% -100.0%
4230 - Recruitment Services	30,221	20,000	20,000	7,000	40,000	40,000	0.0%
Total Contracted Services	289,071	155,450	155,450	150,151	271,565	116,115	74.7%
		-	•			-	
Services & Supplies							
4310 - Office Supplies	4,259	9,700	9,700	9,100	6,000	(3,700)	-38.1%
4330 - Misc Supplies & Services	107,594	24,750	24,750	24,750	26,300	1,550	6.3%
4340 - Postage & Printing	519	1,000	1,000	550	750	(250)	-25.0%
4345 - Dues & Subscriptions Total Services & Supplies	2,118 114,489	3,000	3,000	9,843	2,902 35,952	(99)	-3.3% - 6.5 %
Total Services & Supplies	114,469	38,450	38,450	44,243	33,332	(2,499)	-0.3%
Special Programs					•		
4215 - Casino Mitigation Program	7,669	6,000	6,000	6,000	-	(6,000)	-100.0%
Total Special Programs	7,669	6,000	6,000	6,000	- [(6,000)	-100.0%
Foreign and Armadon (1014)							
Equipment (under \$10K) 4370 - Equipment(under \$10K)	7,092	_		4,357		_	0.0%
Total Equipment (under \$10K)	7,092	-	-	4,357 4,357	-	-	0.0%
	,			,			
Equipment Rental/Maintenance							
4375 - Equipment Rental/Expenses	20,348	11,300	11,300	8,300	10,540	(760)	-6.7%
Total Equipment Rental/Maintenance	20,348	11,300	11,300	8,300	10,540	(760)	-6.7%

Police							
Budget Expenditures							
Account Number	2022-23 Actual	2023-24 Adopted Budget	2023-24 Adjusted Budget	2023-24 Estimated Actual	2024-25 Adopted Budget	\$ Inc/(Dec) Adopted vs. Adjusted Budget	% Change Adopted vs. Adjusted Budget
Vehicle Expense		Junger	2 a a got	710000	2 anger	Saaget	- Janger
4380 - Vehicle Maintenance	24,622	18,000	18,000	17,000	18,000	_	0.0%
4390 - City Vehicle Fuel Expense	22,651	18,000	18,000	15,000	19,000	1,000	5.6%
Total Vehicle Expense	47,273	36,000	36,000	32,000	37,000	1,000	2.8%
Conference & Training Expense							
4510 - Conference & Training	14,861	11,660	11,660	11,679	13,745	2,085	17.9%
4515 - Meetings & Travel	9,280	20,000	20,000	18,000	19,000	(1,000)	-5.0%
Total Conference & Training Expense	24,141	31,660	31,660	29,679	32,745	1,085	3.4%
Utilities							
4710 - Utilities - Gas & Electric	28,981	26,000	26,000	25,000	22,000	(4,000)	-15.4%
4711 - Utilities - City Bill	4,523	7,000	7,000	6,425	15,650	8,650	123.6%
Total Utilities	33,504	33,000	33,000	31,425	37,650	4,650	14.1%
Telecommunications							
4750 - Telecommunications	31,051	30,000	30,000	26,500	31,700	1,700	5.7%
Total Telecommunications	31,051	30,000	30,000	26,500	31,700	1,700	5.7%
Allocated Insurance							
4996 - Allocated Liability Insurance	254,248	259,985	259,985	259,983	248,010	(11,975)	-4.6%
4997 - Allocated Wrkrs Comp Insurance	162,012	222,987	222,987	222,987	217,620	(5,367)	-2.4%
Total Allocated Insurance	416,260	482,972	482,972	482,970	465,630	(17,342)	-3.6%
Capital Outlay							
5100 - Capital Outlay	-	172,830	172,830	147,830	50,000	(122,830)	-71.1%
Total Capital Outlay	-	172,830	172,830	147,830	50,000	(122,830)	-71.1%
Total Operation	5,002,699	5,477,732	5,477,732	5,212,426	5,366,490	(111,241)	-2.0%

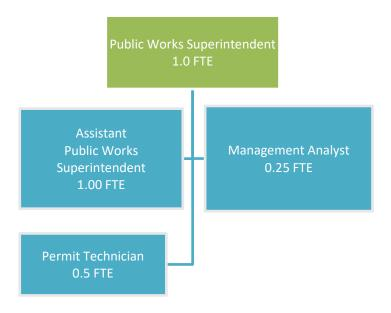
Police				
Object Details				
	+			
		Worksheet		
	Worksheet	Unit	Worksheet	Worksheet
Object	Description	Price	Quantity	Total
Grand Total	- Section - Sect	420,954	118	457,417
		1.20,001		101,121
4100 - Employee Benefits				
4100 - Employee Benefits	Unemployment Benefit (1)	2,500	4	10,000
4100 - Employee Benefits	Unemployment Benefit (2)	2,500	4	10,000
Total 4100 - Employee Benefits		5,000	8	20,000
4145 - PORAC LTD Insurance				
4145 - PORAC LTD Insurance	Police Dispatchers	1,035	1	1,035
4145 - PORAC LTD Insurance	Police Officers/Sergeant	4,630	1	4,630
Total 4145 - PORAC LTD Insurance		5,665	2	5,665
4210 - Professional Contract Services				
4210 - Professional Contract Services	Language Line	750	1	750
4210 - Professional Contract Services	Psych Evals	775	3	2,325
4210 - Professional Contract Services	Scheduling Software	775	1	775
4210 - Professional Contract Services	Lexis Nexis	2,400	1	2,400
4210 - Professional Contract Services	Background Investigations	2,500	3	7,500
4210 - Professional Contract Services	Sonoma County Sheriff's Bomb Squad Annual Fee	4,500	1	4,500
4210 - Professional Contract Services	AMR Blood Draws	5,000	1	5,000
4210 - Professional Contract Services	RV Tows	16,000	1	16,000
4210 - Professional Contract Services	SoCo ISD IJS Access and line	8,500	1	8,500
4210 - Professional Contract Services	Traffic Engineer Support	11,500	1	11,500
4210 - Professional Contract Services	DOJ Fingerprints	14,600	1	14,600
4210 - Professional Contract Services	Axon Taser 7 Annual Maintenance (Equipment,cloud)	15,000	1	15,000
4210 - Professional Contract Services	Axon Body Cams Annual Maintenance (Equip, cloud)	16,000	1	16,000
4210 - Professional Contract Services	Animal Control Contract Support (North Bay Animal Svs)	20,000	1	20,000
4210 - Professional Contract Services	Homeless Outreach Support	40,000	1	40,000
4210 - Professional Contract Services	Warming Center (carryover)	14,465	1	14,465
4210 - Professional Contract Services	EOC Assesments Study	20,000	1	20,000
4210 - Professional Contract Services	County Op Area Emergency Services Contract	2,000	1	2,000
Total 4210 - Professional Contract Services		194,765	22	201,315
4212 - Internet & Network /Technology Maint				
4212 - Internet & Network /Technology Maint	Carousel - Storage Battery	400	1	400
4212 - Internet & Network /Technology Maint	Marin IT - PD Server Maintenance Only	1,250	1	1,250
4212 - Internet & Network /Technology Maint	Marin IT - Network Maintenance Equipment Replacement	2,500	1	2,500
4212 - Internet & Network /Technology Maint	Vertiv Battery Backup	2,500	1	2,500
4212 - Internet & Network /Technology Maint	CLETS Line Fee	3,100	1	3,100
4212 - Internet & Network /Technology Maint	Sun Ridge Systems- Annual Support Services CAD/RMS	20,500	1	20,500
Total 4212 - Internet & Network / Technology Maint		30,250	6	30,250
4220 - Pacruitment Services				
4230 - Recruitment Services	Police Chief/Captain Recruitment	25,000	1	25,000
4230 - Recruitment Services 4230 - Recruitment Services	Police Officer or Civilian Staff Recruitment	15,000	1	15,000
Total 4230 - Recruitment Services	ronce officer of Civilian stan Recruitment	40,000	2	40,000
4310 - Office Supplies	0 " 6 "			
4310 - Office Supplies	Routine Supplies	6,000	1	6,000
Total 4310 - Office Supplies		6,000	1	6,000
4330 - Misc Supplies & Services				
4330 - Misc Supplies & Services	Ammunition	12,000	1	12,000
4330 - Misc Supplies & Services	Citations	1,300	1	1,300
4330 - Misc Supplies & Services	Evidence/Crime Scene Supplies	2,000	1	2,000
	eWaste, Records & Haz Mat Destruction	5,000	1	5,000
4330 - Misc Supplies & Services				-,
4330 - Misc Supplies & Services 4330 - Misc Supplies & Services	Firearms, Holsters, Duty Equipment	5,000	1	5,000
		5,000 1,000	1 1	5,000 1,000

Police				
Object Details				
		Worksheet		
	Worksheet	Unit	Worksheet	Worksheet
Object	Description	Price	Quantity	Total
4345 - Dues & Subscriptions				
4345 - Dues & Subscriptions	Adobe Subscriptions	288	2	576
4345 - Dues & Subscriptions	CA Association for Property and Evidence Technicians	50	1	50
4345 - Dues & Subscriptions	California Police Chief's Association	375	1	375
4345 - Dues & Subscriptions	CLEAR (CA Law Enforcement Assn. of Records Supervisors)	100	1	100
4345 - Dues & Subscriptions	Copware - Legal Sourcebook	705	1	705
4345 - Dues & Subscriptions	Critical Reach APD Net Annual Subscription	250	1	
4345 - Dues & Subscriptions	National Emergency Network Association Fee	147	1	147
4345 - Dues & Subscriptions	NBLETMA (North Bay Law Enforcement Training Managers Assn.)	250	1	
4345 - Dues & Subscriptions	Sonoma County Law Enforcement Chiefs Association	200	1	
4345 - Dues & Subscriptions	Zoom Subscriptions for Chief and Captain	124	2	
Total 4345 - Dues & Subscriptions		2,489	12	2,902
4375 - Equipment Rental/Expenses		+		
4375 - Equipment Rental/Expenses	Badges and Cases	250	4	1,000
4375 - Equipment Rental/Expenses 4375 - Equipment Rental/Expenses	Ballsitic Vests	1,575	4	,
4375 - Equipment Rental/Expenses	Canon Copier Lease	1,373	12	-,
4375 - Equipment Rental/Expenses	Florence Avenue Closure Equipment	900	1	· · · · · · · · · · · · · · · · · · ·
Total 4375 - Equipment Rental/Expenses	Trorence / Wende closure Equipment	2,920	21	
Total 4373 Equipment Rentally Expenses		2,520		10,540
4510 - Conference & Training				
4510 - Conference & Training	Cal Chiefs- Annual Chief's Conference, 4 Days, Out of town	875	1	875
4510 - Conference & Training	Collision Investigation- 6 Officers, 5 days	200	6	1,200
4510 - Conference & Training	Crisis Intervention Training- 4 Officers, 5 days local	125	3	375
4510 - Conference & Training	CSI School- 3 Officers, 5 days likely out of town	1,135	3	3,405
4510 - Conference & Training	First Aid/CPR Instructor- 1 Officer, 5 days, Out of town	430	1	430
4510 - Conference & Training	FTO Program Coordinator- 1 Sergeant, 3 day course out of town	80	1	80
	Internal Affairs Investigations - 3 Sergeants. 3 day course out of			
4510 - Conference & Training	town	300	1	300
4510 - Conference & Training	Interview and Interrogation- 5 officers, 5 days out of town	575	3	1,725
	Officer Involved Shooting Investigations - 3 Sergeants. 2 day			
4510 - Conference & Training	course out of town	250	2	
4510 - Conference & Training	Radar and Lidar- 4 Officers, 4 days possibly local	320	4	1,280
AF10 Conference & Testistics	RIMS Conference- Dispatch System Conference Annually, Out of	4 350		4 350
4510 - Conference & Training	town	1,350	1	
4510 - Conference & Training 4510 - Conference & Training	Supervisor School- 1 Sergeant, 10 days likely local Women Law Enforcement Leadership Symposioum	225 1,000	2	
Total 4510 - Conference & Training	Women Law Emorcement Leadership Symposiodin	6.865	29	,
10th 4010 - Comerence & Haming		0,803	23	13,743
4515 - Meetings & Travel				
4515 - Meetings & Travel	Estimated Lodging for identified Courses	12,000	1	12,000
4515 - Meetings & Travel	Estimated Per Diem Costs	7,000	1	
Total 4515 - Meetings & Travel		19,000	2	
0			_	,
4750 - Telecommunications				
4750 - Telecommunications	Police Department Land Lines (AT&T)	14,000	1	14,000
4750 - Telecommunications	Police Department Cell Phone & MDT (AT&T Mobility)	12,800	1	12,800
4750 - Telecommunications	EOC Cable Service (Comcast)	3,200	1	
4750 - Telecommunications	EOC Fax Line & Router (AT&T)	1,700	1	1,700
4750 - Telecommunications		31,700	4	31,700
5100 - Capital Outlay				
5100 - Capital Outlay	Safety Helmet (carryover)	10,000	1	10,000
5100 - Capital Outlay	Repair & Replace Secured Entry System (Endowment Fund)	25,000	1	
5100 - Capital Outlay	Replace Security Camera System (carryover)	15,000	1	
Total 5100 - Capital Outlay		50,000	3	50,000

PUBLIC WORKS DEPARTMENT

Mission Statement

The Department of Public Works is dedicated to serving our community by providing exceptional service. Our core responsibility lies in the economical, efficient planning, design, construction, operation, and maintenance of our city's essential infrastructure.



Major Accomplishments in 2023-24:

- ✓ Maintained regulatory compliance with water, sewer, storm water, air quality, and ADA standards.
- ✓ Maintained City facilities per long term maintenance plan.
- ✓ Maintained Cal/OSHA regulatory compliance safety and training policies program.
- ✓ Replaced Sebastopol Library roof
- ✓ Installed new Solar PV system at Sebastopol Library
- ✓ Purchased two replacement small equipment trailers

Goals and Objectives for 2024-25:

- Maintain clean, safe and accessible outdoor recreation spaces that encourage healthy community activities
- Enhance and respect natural habitat areas and wildlife spaces through well maintained and defined public corridors
- ❖ Implement water conservation measures and utilize native tree and plant species replacement whenever applicable
- ❖ In partnership with the West County Community Swimmers, replace the Ives Pool heater to maintain uninterrupted access to therapeutic exercise and pool safety programs provided by the facility
- * Address vandalism repairs and debris removal promptly to discourage compounding associated issues related to these activities

		PUI	BLIC WOR	KS - FULL T	TIME (FTE)	STAFFING A	ALLOCATIO	N					
Budgeted Staffing	Senior Center 40-02	Corp Yard 41-02	Gas Tax Streets 200-41-03	General Fund Streets 41-03	Parks & Landscaping 41-04	Parking Lots 41-05	Government Building 41-06	Community Center 42-02	Ives Pool 43-02	Water Fund 500-44-02	Sewer Fund 510-44-02	LAD 215-41-03	FTE - Total
Public Works													
Superintendent		0.97										0.03	1.00
Assistant Superintendent		0.05		0.15	0.1					0.45	0.25		1.00
Management Analyst ¹		0.25											0.25
Permit Technician ¹		0.5											0.50
Water System Treatment Operator				0.2						0.6	0.2		1.00
Sanitary Sewer System Operator			0.2							0.2	0.6		1.00
Senior Maintenance Worker			0.2							0.4	0.4		1.00
Senior Parks & Facilities/Maintenance Worker III			0.2		0.25	0.05	0.1	0.05	0.2	0.05	0.05	0.05	1.00
Maintenance Worker II				0.25	0.25	0.25	0.25						1.00
Maintenance Worker II	0.05			0.05	0.05	0.05				0.4	0.4		1.00
Maintenance Worker I					0.05	0.1		0.05		0.4	0.4		1.00
Maintenance Worker I			0.1		0.05	0.05		0.05		0.5	0.25		1.00
Laborer										0.5	0.5		1.00
Laborer			0.05		0.85	0.05		0.05					1.00
Laborer			0.05		0.85	0.05	0.05						1.00
Total	0.05	1.77	0.80	0.65	2.45	0.60	0.40	0.20	0.20	3.50	3.05	0.08	13.75
Engineering													
Engineering Manager		1											1
Management Analyst ¹		0.75											0.75
Permit Technician ¹		0.5											0.5
Total		2.25		0.00	0.00	0.00	0.00			0.00	0.00	0.00	2.25
Grand Total													
¹ Designates employee sharing between departments													<u> </u>

					SI	JMMARY - PU	BLIC WORKS
						\$ Inc/(Dec)	% Change
EXPENSES	2022-23 Actual	2023-24 Adopted Budget	2023-24 Adjusted Budget	2023-24 Estimated Actual	2024-25 Adopted Budget	Adopted vs. Adjusted Budget	Adopted vs. Adjusted Budget
					400 500	(2.1.2.2.1.2)	22.52/
Salaries & Wages	564,024	651,721	651,721	642,512	433,508	(218,213)	-33.5%
Benefits	318,429	387,285	387,285	387,284	409,433	22,148	5.7%
Contracted Services	220,526	206,875	206,875	163,175	232,843	25,968	12.6%
Services & Supplies	220,360	261,350	261,350	188,000	227,205	(34,145)	-13.1%
Equipment Rental/Maintenance	5,974	5,200	5,200	5,350	5,450	250	4.8%
Vehicle Expense	63,714	67,900	67,900	68,400	70,525	2,625	3.9%
Conference & Training Expense	527	1,000	1,000	100	300	(700)	-70.0%
Utilities	51,955	50,450	50,450	47,200	64,412	13,962	27.7%
Utilities-City	54,009	67,200	67,200	65,640	170,475	103,275	153.7%
Telecommunications	12,618	14,000	14,000	13,000	13,650	(350)	-2.5%
Allocated Insurance	117,549	148,213	148,213	148,213	141,280	(6,933)	-4.7%
Capital Outlay	43,210	12,600	12,600	9,100	-	(12,600)	-100.0%
Total Expense	1,672,896	1,873,794	1,873,794	1,737,974	1,769,081	(104,713)	-5.6%

Public Works - Consolidated							
Budget Expenditures							
Account Number	2022-23 Actual	2023-24 Adopted Budget	2023-24 Adjusted Budget	2023-24 Estimated Actual	2024-25 Adopted Budget	\$ Inc/(Dec) Adopted vs. Adjusted Budget	% Change Adopted vs. Adjusted Budget
Salaries & Wages							
4010 - Salaries - Full Time	488,113	601,946	601,946	601,947	472,318	(129,628)	-21.5%
4011 - Salaries - Part Time	19,321	-	-	-	-	-	0.0%
4012 - Overtime	23,319	25,700	25,700	18,570	19,340	(6,360)	-24.7%
4013 - Standby/Shift	5,867	9,150	9,150	7,070	7,850	(1,300)	-14.2%
4017 - Salaries - COVID-19	1,133	-	-	-		-	0.0%
4019 - WC- 4850/Temp Disb	1,171	-	-	-		- (4.4.005)	0.0%
4023 - One Time Payment	25,100	14,925	14,925	14,925	(66,000)	(14,925) (66,000)	-100.0% 0.0%
4990 - Staff Time Project Reimbursement Total Salaries & Wages	564,024	651,721	651,721	642,512	433,508	(218,213)	-33.5%
- 0.							
Benefits 4100 Employee Penefits		_				_	0.004
4100 - Employee Benefits 4101 - Health in Lieu	1,000	1,209	1,209	1,210	-	(1,209)	-100.0%
4101 - Health III Lieu 4102 - Uniform Allowance	4,250	3,750	3,750	3,750	5,235	1,485	39.6%
4104 - Accrual in Lieu	757	-	-	-	67,680	67,680	0.0%
4105 - Medicare & Fica	8,343	8,728	8,728	8,728	6,849	(1,879)	-21.5%
4110 - CalPERS Employer Rate	154,364	193,244	193,244	193,243	48,860	(144,384)	-74.7%
4111 - CalPERS Employer Rate	-	-	-	-	125,385	125,385	0.0%
4130 - Health Insurance	121,573	146,477	146,477	146,477	119,411	(27,066)	-18.5%
4140 - Retiree Health Insurance OPEB	9,405	9,400	9,400	9,400	12,600	3,200	34.0%
4150 - Dental Insurance	14,055	16,254	16,254	16,254	11,554	(4,700)	-28.9%
4151 - Vision Insurance 4181 - Long Term Disability Insurance	1,512 1,806	1,766 2,847	1,766 2,847	1,766 2,847	1,220 7,129	(546) 4,282	-30.9% 150.4%
4182 - Short Term Disability Insurance	750	825	825	825	610	(215)	-26.1%
4183 - EAP (Employee Asst Prog)	194	840	840	840	875	35	4.2%
4184 - Life Insurance	420	1,944	1,944	1,944	2,025	81	4.2%
Total Benefits	318,429	387,285	387,285	387,284	409,433	22,148	5.7%
Contracted Services							
4210 - Professional Contract Services	171,828	168,000	168,000	133,400	197,390	29,390	17.5%
4212 - Internet & Network /Technology Maint	-	1,575	1,575	1,575	1,653	78	5.0%
4213 - Building/Grounds Maintenance	38,000	32,300	32,300	25,000	31,300	(1,000)	-3.1%
4230 - Recruitment Services	10,697	5,000	5,000	3,200	2,500	(2,500)	-50.0%
Total Contracted Services	220,526	206,875	206,875	163,175	232,843	25,968	12.6%
Services & Supplies							
4310 - Office Supplies	635	2,000	2,000	600	630	(1,370)	-68.5%
4330 - Misc Supplies & Services	212,262	236,650	236,650	173,600	212,600	(24,050)	-10.2%
4332 - Janitorial & Safety Supplies	6,983	22,200	22,200	13,500	13,675	(8,525)	-38.4%
4340 - Postage & Printing	402	300	300	300	300	-	0.0%
4345 - Dues & Subscriptions	78	200	200		· · · · · · ·	(200)	-100.0%
Total Services & Supplies	220,360	261,350	261,350	188,000	227,205	(34,145)	-13.1%
Equipment (under \$10K)							
4370 - Equipment(under \$10K)	-	-	-	-	-	-	0.0%
Total Equipment (under \$10K)	-	-	-	-	-	-	0.0%
Equipment Rental/Maintenance							
4375 - Equipment Rental/Expenses	5,974	5,200	5,200	5,350	5,450	250	4.8%
Total Equipment Rental/Maintenance	5,974	5,200	5,200	5,350	5,450	250	4.8%
Vehicle Expense							
4380 - Vehicle Maintenance	25,769	31,100	31,100	31,600	31,885	785	2.5%
4390 - City Vehicle Fuel Expense Total Vehicle Expense	37,946 63,714	36,800 67,900	36,800 67,900	36,800 68,400	38,640 70,525	1,840 2,625	5.0% 3.9%
·		- /	- ,	,	,,	-,3	/-
Conference & Training Expense	400	F00	F00		200	(200)	60.00/
4510 - Conference & Training 4515 - Meetings & Travel	400 127	500 500	500 500	100	200 100	(300)	-60.0% -80.0%
Total Conference & Training Expense	527	1,000	1,000	100	300	(700)	-80.0% - 70.0 %
Ÿ ,							

Public Works - Consolidated							
Budget Expenditures							
Account Number	2022-23 Actual	2023-24 Adopted Budget	2023-24 Adjusted Budget	2023-24 Estimated Actual	2024-25 Adopted Budget	\$ Inc/(Dec) Adopted vs. Adjusted Budget	% Change Adopted vs. Adjusted Budget
4710 - Utilities - Gas & Electric	41,209	40,850	40,850	36,350	51,359	10,509	25.7%
4711 - Utilities - City Bill	54,009	67,200	67,200	65,640	170,475	103,275	153.7%
4712 - Utilities(Elec Vehicle Charging Stations)	9,058	7,300	7,300	9,050	10,408	3,108	42.6%
4721 - Utilities-Little League Elec	1,689	2,300	2,300	1,800	2,645	345	15.0%
Total Utilities	105,965	117,650	117,650	112,840	234,887	117,237	99.6%
Telecommunications							
4750 - Telecommunications	12,618	14,000	14,000	13,000	13,650	(350)	-2.5%
Total Telecommunications	12,618	14,000	14,000	13,000	13,650	(350)	-2.5%
Allocated Insurance							
4996 - Allocated Liability Insurance	77,621	88,450	88,450	88,450	82,960	(5,490)	-6.2%
4997 - Allocated Wrkrs Comp Insurance	39,928	59,763	59,763	59,763	58,320	(1,443)	-2.4%
Total Allocated Insurance	117,549	148,213	148,213	148,213	141,280	(6,933)	-4.7%
Capital Outlay							
5100 - Capital Outlay	43,210	12,600	12,600	9,100	- 1	(12,600)	-100.0%
Total Capital Outlay	43,210	12,600	12,600	9,100	-	(12,600)	-100.0%
Total Operation	1,672,896	1,873,794	1,873,794	1,737,974	1,769,081	(104,713)	-5.6%

Corporation Yard							
Budget Expenditures							
Account Number	2022-23 Actual	2023-24 Adopted Budget	2023-24 Adjusted Budget	2023-24 Estimated Actual	2024-25 Adopted Budget	\$ Inc/(Dec) Adopted vs. Adjusted Budget	% Change Adopted vs. Adjusted Budget
Salaries & Wages							
4010 - Salaries - Full Time	218,599	272,803	272,803	272,803	165,494	(107,309)	-39.3%
4011 - Salaries - Part Time	19,321	-	-	_	-	-	0.0%
4012 - Overtime	247	500	500	250	240	(260)	-52.0%
4017 - Salaries - COVID-19 4023 - One Time Payment	273	4.550	4.550	4.550	-	(4,550)	0.0% -100.0%
4990 - Staff Time Project Reimbursement	6,100	4,550	4,550	4,550	(66,000)	(66,000)	-100.0%
Total Salaries & Wages	244,540	277,853	277,853	277,603	99,734	(178,119)	-64.1%
Bonofita							
Benefits 4102 - Uniform Allowance	_	_	_		1,285	1,285	0.0%
4104 - Accrual in Lieu	757	-	_		67,680	67,680	0.0%
4105 - Medicare & Fica	3,471	3,956	3,956	3,956	2,400	(1,556)	-39.3%
4110 - CalPERS Employer Rate	65,811	73,878	73,878	73,878	17,422	(56,456)	-76.4%
4111 - CalPERS UAL Cost	-	-	-	-	56,825	56,825	0.0%
4130 - Health Insurance	32,837	47,951	47,951	47,951	31,485	(16,466)	-34.3%
4140 - Retiree Health Insurance OPEB 4150 - Dental Insurance	9,405 3,825	9,400 5,201	9,400 5,201	9,400 5,201	12,600 2,903	3,200 (2,298)	34.0% -44.2%
4151 - Vision Insurance	411	573	573	573	314	(259)	-45.2%
4181 - Long Term Disability Insurance	828	1,211	1,211	1,211	1,099	(112)	-9.3%
4182 - Short Term Disability Insurance	340	446	446	446	256	(190)	-42.6%
4183 - EAP (Employee Asst Prog)	47	140	140	140	140	(0)	0.0%
4184 - Life Insurance Total Benefits	109 117,841	324 143,080	324 143,080	324 143,080	324 194,733	51,653	0.0% 36.1%
	227,612	2.0,000	2.0,000	_ 10,000	25 .,, 50	52,000	551275
Contracted Services							
4210 - Professional Contract Services	19,705	17,400	17,400	15,500	10,740	(6,660) 78	-38.3%
4212 - Internet & Network /Technology Maint 4230 - Recruitment Services	10,697	1,575 5,000	1,575 5,000	1,575 3,200	1,653 2,500	(2,500)	5.0% -50.0%
Total Contracted Services	30,402	23,975	23,975	20,275	14,893	(9,082)	-37.9%
Services & Supplies							
4310 - Office Supplies	635	2,000	2,000	600	630	(1,370)	-68.5%
4330 - Misc Supplies & Services	11,984	15,800	15,800	13,500	12,700	(3,100)	-19.6%
4332 - Janitorial & Safety Supplies	499	2,500	2,500	2,500	2,625	125	5.0%
4340 - Postage & Printing	402	300	300	300	300	-	0.0%
4345 - Dues & Subscriptions	78	200	200	16.000	46.355	(200)	-100.0% -21.9%
Total Services & Supplies	13,598	20,800	20,800	16,900	16,255	(4,545)	-21.9%
Equipment (under \$10K)							
4370 - Equipment(under \$10K)	-	-	-		-	-	0.0%
Total Equipment (under \$10K)	-	-	-	•	-	-	0.0%
Equipment Rental/Maintenance							
4375 - Equipment Rental/Expenses	5,974	5,200	5,200	5,100	5,200	-	0.0%
Total Equipment Rental/Maintenance	5,974	5,200	5,200	5,100	5,200	-	0.0%
Vehicle Expense							
4380 - Vehicle Maintenance	25,769	28,700	28,700	30,000	30,135	1,435	5.0%
4390 - City Vehicle Fuel Expense	37,946	36,800	36,800	36,800	38,640	1,840	5.0%
Total Vehicle Expense	63,714	65,500	65,500	66,800	68,775	3,275	5.0%
Conference & Training Expense							
4510 - Conference & Training	400	500	500	-	200	(300)	-60.0%
4515 - Meetings & Travel	127	500	500	100	100	(400)	-80.0%
Total Conference & Training Expense	527	1,000	1,000	100	300	(700)	-70.0%
Utilities							
4710 - Utilities - Gas & Electric	3,223	6,000	6,000	3,600	6,900	900	15.0%
4711 - Utilities - City Bill	3,437	5,500	5,500	5,900	10,645	5,145	93.5%
Total Utilities	6,660	11,500	11,500	9,500	17,545	6,045	52.6%

Corporation Yard							
Budget Expenditures							
Account Number	2022-23 Actual	2023-24 Adopted Budget	2023-24 Adjusted Budget	2023-24 Estimated Actual	2024-25 Adopted Budget	\$ Inc/(Dec) Adopted vs. Adjusted Budget	% Change Adopted vs. Adjusted Budget
Telecommunications							
4750 - Telecommunications	12,618	14,000	14,000	13,000	13,650	(350)	-2.5%
Total Telecommunications	12,618	14,000	14,000	13,000	13,650	(350)	-2.5%
Allocated Insurance							
4996 - Allocated Liability Insurance	22,938	30,875	30,875	30,875	27,860	(3,015)	-9.8%
4997 - Allocated Wrkrs Comp Insurance	16,847	27,734	27,734	27,734	27,060	(674)	-2.4%
Total Allocated Insurance	39,785	58,609	58,609	58,609	54,920	(3,689)	-6.3%
Capital Outlay							
5100 - Capital Outlay	26,310	-	-	-	-	-	0.0%
Total Capital Outlay	26,310	-	-	-	-	-	0.0%
Total Operation	561,970	621,516	621,516	610,967	486,005	(135,511)	-21.8%

Corporation Yard					
Object Details					
		Worksheet			
	Worksheet	Unit	Worksheet	Morle	sheet
Object		Price		Total	sneet
Object Grand Total	Description		Quantity	\$	/42 FC0\
Grand Total		(42,560)	111	,	(42,560)
4990 - Staff Time Project Reimbursement					
	0903 Joe Rodota Trail third art commission - staff time for				
4990 - Staff Time Project Reimb	implementation	(6,000)	1	\$	(6,000)
4990 - Staff Time Project Reimb	0214-20.07 City Hall ADA Upgrades Staff Time (CDBG)	(40,000)	1	\$	(40,000)
	0214-20.07 City Hall ADA Upgrades (Building Reserve Fund)	(20,000)	1	\$	(20,000)
Total 4990 - Staff Time Project Reimb		(66,000)	3	\$	(66,000)
4210 - Professional Contract Services					
4210 - Professional Contract Services	Generator Air Quality Permitting	735	1	\$	735
4210 - Professional Contract Services	Generator Service and Repairs	4,725	1	\$	4,725
4210 - Professional Contract Services	HVAC Service and Repairs	1,500	1	\$	1,500
4210 - Professional Contract Services	Security Monitoring	3,780	1	\$	3,780
Total 4210 - Professional Contract Services	, ,	10,740	4	\$	10,740
4330 - Misc Supplies & Services					
4330 - Misc Supplies & Services	Above Ground Fuel Tanks Inspections and Maintenance	3,200	1	\$	3,200
4330 - Misc Supplies & Services	Aerial Utility Equipment Safety Certification	2,000	1	\$	2,000
4330 - Misc Supplies & Services	Building Repairs and Upgrades	4,000	1	\$	4,000
4330 - Misc Supplies & Services	Safety Supplies	3,500	1	\$	3,500
Total 4330 - Misc Supplies & Services		12,700	4	Ś	12,700

Streets Maintenance							
Budget Expenditures							
Account Number	2022-23 Actual	2023-24 Adopted Budget	2023-24 Adjusted Budget	2023-24 Estimated Actual	2024-25 Adopted Budget	\$ Inc/(Dec) Adopted vs. Adjusted Budget	% Change Adopted vs. Adjusted Budget
Salaries & Wages							
4010 - Salaries - Full Time	64,409	66,220	66,220	66,220	71,217	4,997	7.5%
4012 - Overtime	16,006	16,000	16,000	9,000	9,450	(6,550)	-40.9%
4013 - Standby/Shift	1,421	3,400	3,400	2,200	2,300	(1,100)	-32.4%
4017 - Salaries - COVID-19	540	-	-	-	-	-	0.0%
4023 - One Time Payment	6,000	1,375	1,375	1,375	-	(1,375)	-100.0%
Total Salaries & Wages	88,375	86,995	86,995	78,795	82,967	(4,028)	-4.6%
Benefits							
4102 - Uniform Allowance	300	300	300	300	650	350	116.7%
4105 - Medicare & Fica	1,236	960	960	960	1,033	73	7.6%
4110 - CalPERS Employer Rate	25,585	11,942	11,942	11,942	7,787	(4,155)	-34.8%
4111 - CalPERS UAL Cost	-	-	-	· -	13,795	, , ,	
4130 - Health Insurance	16,438	15,055	15,055	15,055	20,642	5,587	37.1%
4150 - Dental Insurance	1,845	1,602	1,602	1,602	2,118	516	32.2%
4151 - Vision Insurance	202	177	177	177	224	47	26.6%
4181 - Long Term Disability Insurance	168	329	329	329	1,193	864	262.4%
4182 - Short Term Disability Insurance	80	76	76	76	82	6	7.3%
4183 - EAP (Employee Asst Prog)	23	105	105	105	140	35	33.3%
4184 - Life Insurance	55	243	243	243	324	81	33.3%
Total Benefits	45,930	30,791	30,791	30,789	47,988	3,402	11.0%
Contracted Services							
4210 - Professional Contract Services	73,913	64,000	64,000	51,000	48,150	(15,850)	-24.8%
Total Contracted Services	73,913	64,000	64,000	51,000	48,150	(15,850)	-24.8%
Services & Supplies							
4330 - Misc Supplies & Services	139,188	143,400	143,400	98,000	106,000	(37,400)	-26.1%
4332 - Janitorial & Safety Supplies	1,995	2,200	2,200	1,500	1,500	(700)	-31.8%
Total Services & Supplies	141,183	145,600	145,600	99,500	107,500	(38,100)	-26.2%
Utilities							
4710 - Utilities - Gas & Electric	13,645	15,750	15,750	15,250	16,775	1,025	6.5%
4711 - Utilities - City Bill	6,967	10,100	10,100	10,000	18,475	8,375	82.9%
Total Utilities	20,612	25,850	25,850	25,250	35,250	9,400	36.4%
Allocated Insurance							
4996 - Allocated Liability Insurance	20,421	25,420	25,420	25,420	19,700	(5,720)	-22.5%
4997 - Allocated Wrkrs Comp Insurance	7,125	6,444	6,444	6,444	6,300	(144)	-2.2%
Total Allocated Insurance	27,546	31,864	31,864	31,864	26,000	(5,864)	-18.4%
Capital Outlay							
5100 - Capital Outlay	-	6,300	6,300	4,000	-	(6,300)	-100.0%
Total Capital Outlay	-	6,300	6,300	4,000	-	(6,300)	-100.0%
Total Operation	397,560	391,400	391,400	321,198	347,855	(43,545)	-11.1%

Streets Maintenance					
Object Details					
•					
		Worksheet			
	Worksheet	Unit	Worksheet	Work	sheet
Object	Description	Price	Quantity	Total	
Grand Total		154,150	15	\$	154,150
4210 - Professional Contract Services					
4210 - Professional Contract Services	Asset Management Software Maintenance Contract	3,050		\$	3,050
4210 - Professional Contract Services	Pedestrian Crosswalk Lighting Safety Inspection	14,200		\$	14,200
4210 - Professional Contract Services	Street Light Pole Repairs and Replacement	6,400		\$	6,400
4210 - Professional Contract Services	Traffic Signal Inspections and Maintenance (CALTRANS)	16,500	1	\$	16,500
	Traffic Signal Lighting Safety Inspections (Bodega at Jewell and				
4210 - Professional Contract Services	Bodega at Pleasent Hill	8,000	1	\$	8,000
Total 4210 - Professional Contract Services		48,150	5	\$	48,150
4330 - Misc Supplies & Services					
4330 - Misc Supplies & Services		_	0	\$	
4330 - Misc Supplies & Services	Flood Sand and Sandbags	5.500	-	Ś	5,500
4330 - Misc Supplies & Services	Hazardous Materials Disposal	3,000		\$	3,000
4330 - Misc Supplies & Services	OSHA Compliance Safety Equipment	2,500		\$	2,500
.,	Pedestrian Crosswalk and Traffic Signal Lighting and Controls	,			
4330 - Misc Supplies & Services	Repairs	16,500	1	\$	16,500
4330 - Misc Supplies & Services	Storm Water Systems Repair materials	7,500		\$	7,500
4330 - Misc Supplies & Services	Street and Sidewalk Repair Materials	39,500	1	\$	39,500
4330 - Misc Supplies & Services	Street Landscaping Materials- Compost Plants and Irrigation	10,500	1	\$	10,500
4330 - Misc Supplies & Services	Street Marking Maintenance Materials	5,500	1	\$	5,500
4330 - Misc Supplies & Services	Street Sign Pole Reflective Safety Enhancements	5,000	1	\$	5,000
4330 - Misc Supplies & Services	Street Sign Maintenance and Replacement Materials	10,500	1	\$	10,500
Total 4330 - Misc Supplies & Services		106,000	10	\$	106,000
5100 - Capital Outlay					
5100 - Capital Outlay 5100 - Capital Outlay		_	0	\$	
Total 5100 - Capital Outlay		-	0	\$	<u>-</u>

Parks & Landscape Maintenance							
Budget Expenditures							
						\$ Inc/(Dec)	% Change
	2022-23	2023-24 Adopted	2023-24 Adjusted	2023-24 Estimated	2024-25 Adopted	Adopted vs. Adjusted	Adopted vs.
Account Number	Actual	Budget	Budget	Actual	Budget	Budget	Budget
Salaries & Wages							
4010 - Salaries - Full Time	133,154	175,454	175,454	175,454	157,771	(17,683)	-10.19
4012 - Overtime	4,584	6,000	6,000	5,500	6,000	(17,003)	0.09
4013 - Standby/Shift	2,182	3,500	3,500	2,600	3,000	(500)	-14.39
4017 - Salaries - COVID-19	160	-	-	-	-	- (300)	0.09
4019 - WC- 4850/Temp Disb	878	-	-	-	-	-	0.09
4023 - One Time Payment	7,500	6,250	6,250	6,250	_	(6,250)	-100.09
Total Salaries & Wages	148,457	191,204	191,204	189,804	166,771	(24,433)	-12.8%
Benefits							
4101 - Health in Lieu	500	605	605	605	_	(605)	-100.09
4102 - Uniform Allowance	2,750	2,350	2,350	2,350	2,350	0	0.09
4105 - Medicare & Fica	2,346	2,544	2,544	2,544	2,288	(256)	-10.19
4110 - CalPERS Employer Rate	44,497	78,031	78,031	78,031	14,754	(63,277)	-81.19
4111 - CalPERS UAL Cost	,	-		-	36,545	36,545	0.0%
4130 - Health Insurance	51,336	60,492	60,492	60,492	40,565	(19,927)	-32.9%
4150 - Dental Insurance	5,878	6,784	6,784	6,784	3,821	(2,963)	-43.79
4151 - Vision Insurance	630	729	729	729	398	(331)	-45.4%
4181 - Long Term Disability Insurance	548	872	872	872	2,154	1,282	147.09
4182 - Short Term Disability Insurance	224	202	202	202	182	(20)	-10.19
4183 - EAP (Employee Asst Prog)	86	280	280	280	280	0	0.0%
4184 - Life Insurance	176	648	648	648	648	-	0.0%
Total Benefits	108,972	153,537	153,537	153,537	103,985	(49,552)	-32.3%
Contracted Services							
4210 - Professional Contract Services	7,179	15,000	15,000	12,000	5,500	(9,500)	-63.3%
Total Contracted Services	-	,			•	,	
Total Contracted Services	7,179	15,000	15,000	12,000	5,500	(9,500)	-63.3%
Services & Supplies							
4330 - Misc Supplies & Services	50,670	55,000	55,000	44,800	67,800	12,800	23.3%
4332 - Janitorial & Safety Supplies	2,494	14,000	14,000	7,500	7,500	(6,500)	-46.4%
Total Services & Supplies	53,164	69,000	69,000	52,300	75,300	6,300	9.1%
Equipment Rental/Maintenance							
4375 - Equipment Rental/Expenses	-	-	-	250	250	250	0.0%
Total Equipment Rental/Maintenance	-	-	-	250	250	250	0.0%
Vehicle Expense							
4380 - Vehicle Maintenance	-	2,400	2,400	1,600	1,750	(650)	-27.19
Total Vehicle Expense	-	2,400	2,400	1,600	1,750	(650)	-27.1%
Utilities							
4710 - Utilities - Gas & Electric	4,372	6,400	6,400	5,500	7,360	960	15.0%
4711 - Utilities - City Bill	39,688	45,000	45,000	44,000	122,610	77,610	172.5%
4721 - Utilities-Little League Elec	1,689	2,300	2,300	1,800	2,645	345	15.0%
Total Utilities	45,749	53,700	53,700	51,300	132,615	78,915	147.0%
Allocated Incurance							
Allocated Insurance 4996 - Allocated Liability Insurance	19,551	18,125	18,125	18,125	19,500	1,375	7.69
4997 - Allocated Ulability Insurance	10,093	17,073	17,073	17,073	16,660	(413)	-2.49
Total Allocated Insurance	29,644	35,198	35,198	35,198	36,160	962	-2.49 2.7 9
Capital Outlay 5100 - Capital Outlay	_	6,300	6,300	5,100	_	(6,300)	-100.09
Total Capital Outlay	-	6,300	6,300	5,100 5,100		(6,300)	-100.09 - 100.0 9
Total Operation	393,165	526,339	526,339	501,089	522,331	(4,008)	-0.8%

Parks & Landscape Maintenance					
Object Details					
		Worksheet			
	Worksheet	Unit	Worksheet	Work	sheet
Object	Description	Price	Quantity	Total	
Grand Total		73,300	10	\$	73,300
4210 - Professional Contract Services					
4210 - Professional Contract Services	Annual Biological Surveys	1,500	1	\$	1,500
4210 - Professional Contract Services	Burbank Farm Tree Safety Survey Maintenance	4,000	1	\$	4,000
Total 4210 - Professional Contract Services		5,500	2	\$	5,500
4330 - Misc Supplies & Services					
4330 - Misc Supplies & Services	Libby Park Pond Fencing materials	20,000	1	\$	20,000
4330 - Misc Supplies & Services	Irrigation Supplies	4,100	1	\$	4,100
4330 - Misc Supplies & Services	Ives Park Improvements-Parks Commission Plan	3,100	1	\$	3,100
4330 - Misc Supplies & Services	Landscaping Supplies-Compost, Mulch, Plants	23,500	1	\$	23,500
4330 - Misc Supplies & Services	Park Restroom Facility Repairs	5,500	1	\$	5,500
4330 - Misc Supplies & Services	Park Site Furnishings Repair and Replacement	3,000	1	\$	3,000
4330 - Misc Supplies & Services	Pet Waste Bags and Dispensers	2,600	1	\$	2,600
4330 - Misc Supplies & Services	Playground Fall Zone Safety Fiber	6,000	1	\$	6,000
Total 4330 - Misc Supplies & Services		67,800	8	\$	67,800
5100 - Capital Outlay					
5100 - Capital Outlay		-	0	\$	-
Total 5100 - Capital Outlay		-	0	\$	-

Parking Lot Maintenance							
Budget Expenditures							
Account Number	2022-23 Actual	2023-24 Adopted Budget	2023-24 Adjusted Budget	2023-24 Estimated Actual	2024-25 Adopted Budget	\$ Inc/(Dec) Adopted vs. Adjusted Budget	% Change Adopted vs. Adjusted Budget
Salaries & Wages							
4010 - Salaries - Full Time	48,589	57,989	57,989	57,989	45,114	(12,875)	-22.2%
4012 - Overtime	1,194	1,400	1,400	1,750	1,750	350	25.0%
4013 - Standby/Shift	1,494	1,400	1,400	1,120	1,400	-	0.0%
4017 - Salaries - COVID-19	160	-	-	-	-	-	0.0%
4019 - WC- 4850/Temp Disb	146	-	-	-	-	-	0.0%
4023 - One Time Payment	4,000	2,000	2,000	2,000	-	(2,000)	-100.0%
Total Salaries & Wages	55,583	62,789	62,789	62,859	48,264	(14,525)	-23.1%
Benefits							
4101 - Health in Lieu	500	605	605	605	-	(605)	-100.0%
4102 - Uniform Allowance	900	800	800	800	600	(200)	-25.0%
4105 - Medicare & Fica	859	841	841	841	654	(187)	-22.2%
4110 - CalPERS Employer Rate	10,583	17,201	17,201	17,201	4,800	(12,401)	-72.1%
4111 - CalPERS UAL Cost	-	-	-	·	12,080	12,080	0.0%
4130 - Health Insurance	14,297	16,001	16,001	16,001	16,535	534	3.3%
4150 - Dental Insurance	1,749	1,918	1,918	1,918	1,674	(244)	-12.7%
4151 - Vision Insurance	191	209	209	209	176	(33)	-15.7%
4181 - Long Term Disability Insurance	193	288	288	288	2,087	1,799	624.0%
4182 - Short Term Disability Insurance	77	67	67	67	52	(15)	-22.3%
4183 - EAP (Employee Asst Prog)	28	245	245	245	245	(0)	0.0%
4184 - Life Insurance	61	567	567	567	567	-	0.0%
Total Benefits	29,439	38,740	38,740	38,742	39,470	730	1.9%
Contracted Services							
4210 - Professional Contract Services	16,304	7,700	7,700	6,900	7,700	-	0.0%
Total Contracted Services	16,304	7,700	7,700	6,900	7,700	-	0.0%
Services & Supplies							
4330 - Misc Supplies & Services	686	9,500	9,500	6,500	6,500	(3,000)	-31.6%
Total Services & Supplies	686	9,500	9,500	6,500	6,500	(3,000)	-31.6%
Utilities							
4710 - Utilities - Gas & Electric	10,592	8,300	8,300	8,000	9,545	1,245	15.0%
4711 - Utilities - City Bill	2,719	4,500	4,500	3,700	12,000	7,500	166.7%
4712 - Utilities(Elec Vehicle Charging Stations)	9,058	7,300	7,300	9,050	10,408	3,108	42.6%
Total Utilities	22,369	20,100	20,100	20,750	31,953	11,853	59.0%
Allocated Insurance							
4996 - Allocated Liability Insurance	5,323	5,630	5,630	5,630	6,600	970	17.2%
4997 - Allocated Wrkrs Comp Insurance	3,785	5,643	5,643	5,643	5,500	(143)	-2.5%
Total Allocated Insurance	9,108	11,273	11,273	11,273	12,100	827	7.3%
Total Operation	133,488	150,103	150,103	147,024	145,987	(4,116)	-2.7%
rotal Operation	133,468	130,103	130,103	147,024	145,36/	(4,116)	-2.1%

Parking Lot Maintenance					
Object Details					
		Worksheet			
	Worksheet	Unit	Worksheet	Works	heet
Object	Description	Price	Quantity	Total	
Grand Total		14,200	4	\$	14,200
4210 - Professional Contract Services					
	EV Charging Station Maintenance Contract (City				
4210 - Professional Contract Services	Owned)	7,700	1	\$	7,700
Total 4210 - Professional Contract Services		7,700	1	\$	7,700
4330 - Misc Supplies & Services					
4330 - Misc Supplies & Services	Landscape Maintenance Supplies	3,500	1	\$	3,500
4330 - Misc Supplies & Services	Street Markings- Paint and Thermoplastic	500	1	\$	500
4330 - Misc Supplies & Services	Tree Maintenance and Replacement	2,500	1	\$	2,500
Total 4330 - Misc Supplies & Services		6,500	3	\$	6,500

Government Building							
Budget Expenditures							
Account Number	2022-23 Actual	2023-24 Adopted Budget	2023-24 Adjusted Budget	2023-24 Estimated Actual	2024-25 Adopted Budget	\$ Inc/(Dec) Adopted vs. Adjusted Budget	% Change Adopted vs. Adjusted Budget
Salaries & Wages							
4010 - Salaries - Full Time	23,363	29,481	29,481	29,481	32,722	3,241	11.0%
4012 - Overtime	1,289	1,800	1,800	2,070	1,900	100	5.6%
4013 - Standby/Shift	770	850	850	1,150	1,150	300	35.3%
4017 - Salaries - COVID-19	-	-	-		-	-	0.0%
4019 - WC- 4850/Temp Disb	146	-	_	· _	-	-	0.0%
4023 - One Time Payment	1,500	750	750	750	_	(750)	-100.0%
Total Salaries & Wages	27,069	32,881	32,881	33,451	35,772	2,891	8.8%
Benefits							
4102 - Uniform Allowance	300	300	300	300	350	50	16.7%
4105 - Medicare & Fica	431	427	427	427	474	47	10.7%
4110 - CalPERS Employer Rate	7,888	12,191	12,191	12,191	4,097	(8,094)	-66.4%
4111 - CalPERS UAL Cost	7,888	12,191	12,191	12,191	6,140	6,140	0.0%
4111 - Cair ERS OAL Cost 4130 - Health Insurance	6,665	6,978	6,978	6,978	10,184	3,206	45.9%
4150 - Peatth Insurance	758	749	749	749		289	38.5%
4151 - Vision Insurance	738	749	78	749	1,038 108	30	38.5%
	69	147			596	449	
4181 - Long Term Disability Insurance			147	147			306.8%
4182 - Short Term Disability Insurance	28	34	34	34	38	4	11.9%
4183 - EAP (Employee Asst Prog)	10	70	70	70	70	0	0.1%
4184 - Life Insurance	20	162	162	162	162		0.0%
Total Benefits	16,247	21,137	21,137	21,136	23,257	2,120	10.0%
Contracted Services							
4210 - Professional Contract Services	54,728	63,900	63,900	48,000	125,300	61,400	96.1%
4213 - Building/Grounds Maintenance	38,000	32,300	32,300	25,000	31,300	(1,000)	-3.1%
Total Contracted Services	92,728	96,200	96,200	73,000	156,600	60,400	62.8%
Services & Supplies							
4330 - Misc Supplies & Services	9,733	12,950	12,950	10,800	19,600	6,650	51.4%
4332 - Janitorial & Safety Supplies	1,995	3,500	3,500	2,000	2,050	(1,450)	-41.4%
Total Services & Supplies	11,728	16,450	16,450	12,800	21,650	5,200	31.6%
Utilities							
4710 - Utilities - Gas & Electric	9,377	4,400	4,400	4,000	10,779	6,379	145.0%
4711 - Utilities - City Bill	1,198	2,100	2,100	2,040	6,745	4,645	221.2%
Total Utilities	10,575	6,500	6,500	6,040	17,524	11,024	169.6%
Allocated Insurance							
4996 - Allocated Liability Insurance	9,388	8,400	8,400	8,400	9,300	900	10.7%
4997 - Allocated Clability Insurance	2,078	2,869	2,869	2,869	2,800	(69)	-2.4%
Total Allocated Insurance	11,466	11,269	11,269	11,269	12,100	831	7.4%
Capital Outlay							
5100 - Capital Outlay	16,900	-					0.0%
Total Capital Outlay	16,900	-	-	-		-	0.0%
Table Committee	400 740	404.40-	404.40-	4== 665	255.055	00.465	
Total Operation	186,713	184,437	184,437	157,696	266,903	82,466	44.7%

Government Building					
Object Details					
•					
		Worksheet			
	Worksheet	Unit	Worksheet	Worksheet	
Object	Description	Price	Quantity	Total	
Grand Total		176,200	20	\$	176,200
4210 - Professional Contract Services					
4210 - Professional Contract Services	Generator Air Quality Permitting	1,300	1	\$	1,300
4210 - Professional Contract Services	HVAC Maintenance Service and Repairs	17,200	1	\$	17,200
4210 - Professional Contract Services	Janitorial Cleaning Services (CH & PW)	17,400	1	\$	17,400
4211 - Professional Contract Services	Janitorial Cleaning Services (Police)	13,000	1	\$	13,000
4210 - Professional Contract Services	Pest Control and Exclusion	6,800	1	\$	6,800
	Police Dept. and Fire Dept. Generator Maintenance				
4210 - Professional Contract Services	Testing and Repairs	9,500	1	\$	9,500
	Security System Monitoring and Maintenance - Public				·
4210 - Professional Contract Services	Works	1,500	1	\$	1,500
		,,,,,,		<u> </u>	,
4210 - Professional Contract Services	Security System Monitoring and Maintenance - City Hall	4,100	1	\$	4,100
4210 - Professional Contract Services	Solar PV Maintenance Agreement	2,500		\$	2,500
4210 - Professional Contract Services	Park Village Management Contract	52,000		\$	52,000
Total 4210 - Professional Contract Services		125,300		\$	125,300
4213 - Building/Grounds Maintenance					
4213 - Building/Grounds Maintenance	Facility Improvements and Grounds Maintenance	4,500	1	\$	4,500
4213 - Building/Grounds Maintenance	Fire Department Dry rot and Gutter Repairs	20,000		\$	20,000
4213 - Building/Grounds Maintenance	Park Village Maintenance and Repairs	4,500		\$	4,500
4213 - Building/Grounds Maintenance	Library Maintenance and Repairs	1,000		\$	1,000
4213 - Building/Grounds Maintenance	Museum Maintenance and Repairs	800		\$	800
4213 - Building/Grounds Maintenance	Burbank Cottage Maintenance and Repairs	500	1	\$	500
Total 4213 - Building/Grounds Maintenance	Sursum cottage maintenance and nepans	31,300	6	\$	31,300
4330 - Misc Supplies & Services					
4330 - Misc Supplies & Services	Electrical and Lighting Repairs	3,500	1	\$	3,500
	General Building Maintenance- Paint, Plumbing, Roof	İ			
4330 - Misc Supplies & Services	Repairs	10,500	1	\$	10,500
4330 - Misc Supplies & Services	Work Space Improvements	4,100		\$	4,100
	Landscape Maintenance Supplies- Compost, Mulch,	.,=00			.,
4330 - Misc Supplies & Services	Plants	1,500	1	\$	1,500
Total 4330 - Misc Supplies & Services		19,600		\$	19,600

SUMMARY - SENIOR CENTER										
						\$ Inc/(Dec)	% Change			
		2023-24	2023-24	2023-24	2024-25	Adopted vs.	Adopted vs.			
	2022-23	Adopted	Adjusted	Estimated	Adopted	Adjusted	Adjusted			
EXPENSE	Actual	Budget	Budget	Actual	Budget	Budget	Budget			
Salaries & Wages	9,312	9,427	9,427	10,027	5,325	(4,702)	-88.3%			
Benefits	2,952	3,265	3,265	3,265	4,363	1,098	25.2%			
Contracted Services	2,448	5,900	5,900	15,200	6,100	(9,100)	-149.2%			
Services & Supplies	1,189	8,950	8,950	4,200	6,250	2,050	32.8%			
Special Programs	45,000	38,250	38,250	38,250	-	(38,250)	0.0%			
Allocated Insurance	3,832	3,780	3,780	3,780	4,000	220	5.5%			
Capital Outlay	-	-	-	-	15,000	15,000	100.0%			
Total Expense	64,732	69,572	69,572	74,722	41,038	(33,684)	-82.1%			

Senior Center							
Budget Expenditures							
Duaget Experiantales							
Account Number	2022-23 Actual	2023-24 Adopted Budget	2023-24 Adjusted Budget	2023-24 Estimated Actual	2024-25 Adopted Budget	\$ Inc/(Dec) Adopted vs. Adjusted Budget	% Change Adopted vs. Adjusted Budget
Salaries & Wages							
4010 - Salaries - Full Time	7,583	8,277	8,277	8,277	4,305	(3,972)	-48.0%
4010 - Salaries - Full Tillie	562	450	450	1,100	570	120	26.7%
4012 - Overtime 4013 - Standby/Shift	506	450	450	400	450	120	0.0%
4013 - Standby/Smit 4017 - Salaries - COVID-19	160	430	- 430	400	430		0.0%
4023 - One Time Payment	500	250	250	250		(250)	-100.0%
Total Salaries & Wages	9,312	9,427	9,427	10,027	5,325	(4,102)	-43.5%
Total Salaries & Wages	3,312	3,421	3,421	10,027	3,323	(4,102)	-43.376
Benefits							
4102 - Uniform Allowance	100	100	100	100	50	(50)	-49.9%
4105 - Medicare & Fica	137	120	120	120	62	(58)	-48.0%
4110 - CalPERS Employer Rate	1,036	636	636	636	339	(297)	-46.7%
4111 - CalPERS UAL Cost	-	-	-	-	1,725	1,725	0.0%
4130 - Health Insurance	1,475	2,043	2,043	2,043	1,588	(456)	-22.3%
4150 - Dental Insurance	138	179	179	179	163	(16)	-8.7%
4151 - Vision Insurance	16	20	20	20	17	(3)	-15.3%
4181 - Long Term Disability Insurance	28	41	41	41	298	257	624.5%
4182 - Short Term Disability Insurance	11	10	10	10	5	(5)	-48.8%
4183 - EAP (Employee Asst Prog)	3	35	35	35	35	-	0.0%
4184 - Life Insurance	8	81	81	81	81	_	0.0%
Total Benefits	2,952	3,265	3,265	3,265	4,363	1,099	33.6%
Contracted Services							
4210 - Professional Contract Services	2,448	5,900	5,900	15,200	6,100	200	3.4%
Total Contracted Services	2,448	5,900	5,900	15,200	6,100	200	3.4%
Services & Supplies							
4330 - Misc Supplies & Services	1,189	8,950	8,950	4,200	6,250	(2,700)	-30.2%
Total Services & Supplies	1,189	8,950	8,950	4,200	6,250	(2,700)	-30.2%
Special Programs							
4880 - Contr to Living Wages Ops	45,000	38,250	38,250	38,250	-	(38,250)	-100.0%
Total Special Programs	45,000	38,250	38,250	38,250	-	(38,250)	-100.0%
Allocated Insurance							
4996 - Allocated Liability Insurance	3,387	2,975	2,975	2,975	3,200	225	7.6%
4997 - Allocated Wrkrs Comp Insurance	445	805	805	805	800	(5)	-0.6%
Total Allocated Insurance	3,832	3,780	3,780	3,780	4,000	220	5.8%
Constant Contant							
Capital Outlay					15.000	15.000	0.00/
5100 - Capital Outlay	-	-	-	-	15,000	15,000	0.0%
Total Capital Outlay	-	-	-	-	15,000	15,000	0.0%
Total Operation	64,732	69,572	69,572	74,722	41,038	(28,534)	-41.0%

Senior Center				
Object Details				
Object	Worksheet Description	Worksheet Unit Price	Worksheet Quantity	Worksheet Total
Grand Total		12,350	6	12,350
4210 - Professional Contract Services				
4210 - Professional Contract Services	HVAC, Electrical, Service and Repairs	2,600	1	2,600
4210 - Professional Contract Services	HVAV Service	1,700	1	1,700
4210 - Professional Contract Services	Pest Control and Exclusion	1,800	1	1,800
Total 4210 - Professional Contract Services		6,100	3	6,100
4330 - Misc Supplies & Services				
4330 - Misc Supplies & Services		-	-	-
4330 - Misc Supplies & Services	General Building Maintenance	6,000	1	6,000
4330 - Misc Supplies & Services	Lighting and Electrical	250	1	250
Total 4330 - Misc Supplies & Services		6,250	2	6,250
4880 - Contr to Living Wages Ops				
4880 - Contr to Living Wages Ops		-	-	-
4880 - Contr to Living Wages Ops	General Operating Costs	-	1	-
Total 4880 - Contr to Living Wages Ops		-	1	-
5100- Capital Outlay	Rain Gutter Replacement	15,000	1	. 15,000

SUMMARY - COMMUNITY CEN									
EXPENSE	2022-23 Actual	2023-24 Adopted Budget	2023-24 Adjusted Budget	2023-24 Estimated Actual	2024-25 Adopted Budget	\$ Inc/(Dec) Adopted vs. Adjusted Budget	% Change Adopted vs. Adjusted Budget		
Salaries & Wages	48,865	42,254	42,254	41,124	19,534	(22,720)	-53.8%		
Benefits	22,914	25,382	25,382	25,382	18,031	(7,351)	-29.0%		
Contracted Services	40,419	73,015	73,015	53,200	5,885	(67,130)	-91.9%		
Services & Supplies	9,628	11,500	11,500	7,500	11,586	86	0.7%		
Special Programs	170,000	135,000	135,000	152,900	58,300	(76,700)	-56.8%		
Utilities	15,757	17,000	17,000	19,680	30,820	13,820	81.3%		
Allocated Insurance	12,528	18,679	18,679	18,679	25,570	6,891	36.9%		
Capital Outlay	122,417	-	-	-	-	-	0.0%		
Total Expense	442,528	322,830	322,830	318,465	169,726	(153,104)	-47.4%		

Community Center							
Budget Expenditures							
		2022 24	2022 24	2022 24	2024 25	\$ Inc/(Dec)	% Change
	2022 22	2023-24	2023-24	2023-24	2024-25	Adopted vs.	Adopted vs.
	2022-23	Adopted	Adjusted	Estimated	Adopted	Adjusted	Adjusted
Account Number	Actual	Budget	Budget	Actual	Budget	Budget	Budget
Salaries & Wages							
4010 - Salaries - Full Time	42,689	37,604	37,604	37,604	16,934	(20,670)	-55.0%
4012 - Overtime	1,577	1,600	1,600	1,430	1,600	-	0.0%
4013 - Standby/Shift	1,439	1,800	1,800	840	1,000	(800)	-44.49
4017 - Salaries - COVID-19	160	-	-	-	-	-	0.0%
4023 - One Time Payment	3,000	1,250	1,250	1,250	-	(1,250)	-100.0%
Total Salaries & Wages	48,865	42,254	42,254	41,124	19,534	(22,720)	-53.8%
Benefits							
4101 - Health in Lieu	500	605	605	605	_	(605)	-100.09
4102 - Uniform Allowance	700	500	500	500	250	(250)	-50.0%
4105 - Medicare & Fica	733	545	545	545	246	(299)	-54.9%
4110 - CalPERS Employer Rate	9,771	12,523	12,523	12,523	1,605	(10,918)	-87.2%
4111 - CalPERS UAL Cost	-	-	-	, -	7,830	7,830	0.0%
4130 - Health Insurance	9,538	9,022	9,022	9,022	5,420	(3,602)	-39.9%
4150 - Dental Insurance	1,242	1,244	1,244	1,244	534	(710)	-57.1%
4151 - Vision Insurance	135	133	133	133	55	(78)	-58.7%
4181 - Long Term Disability Insurance	161	187	187	187	1,491	1,304	698.0%
4182 - Short Term Disability Insurance	64	43	43	43	20	(23)	-54.0%
4183 - EAP (Employee Asst Prog)	21	175	175	175	175	0	0.0%
4184 - Life Insurance	50	405	405	405	405	-	0.0%
Total Benefits	22,914	25,382	25,382	25,382	18,031	(7,351)	-29.0%
Contracted Services							
4210 - Professional Contract Services	40,419	73,015	73,015	53,200	5,885	(67,130)	-91.9%
Total Contracted Services	40,419	73,015	73,015	53,200	5,885	(67,130)	-91.9%
Services & Supplies 4330 - Misc Supplies & Services	9,628	11,500	11,500	7,500	11,586	86	0.7%
Total Services & Supplies	9,628	11,500	11,500	7,500	11,586	86	0.7%
Total Screecs & Supplies	3,020	11,500	11,500	7,500	11,300	00	0.77
Special Programs							
4880 - Contr to Living Wages Ops	65,000	50,000	50,000	50,000	-	(50,000)	-100.0%
4881 - Contr to General Ops	70,000	50,000	50,000	50,000	58,300	8,300	16.6%
4882 - Contr to Time Bank	4,000	4,000	4,000	4,000	-	(4,000)	-100.0%
4883 - Contr to Teen Club	14,000	14,000	14,000	14,000	-	(14,000)	-100.0%
4885 - Concert Series	17,000	17,000	17,000	17,000	-	(17,000)	-100.0%
4886 - SCCC-Flood Reimbursement	-	-	-	17,900		-	0.09
Total Special Programs	170,000	135,000	135,000	152,900	58,300	(76,700)	-56.8%
Utilities							
4710 - Utilities - Gas & Electric	9,895	9,500	9,500	12,400	14,260	4,760	50.1%
4711 - Utilities - City Bill	5,862	7,500	7,500	7,280	16,560	9,060	120.8%
Total Utilities	15,757	17,000	17,000	19,680	30,820	13,820	81.3%
Allocated Incurance							
Allocated Insurance 4996 - Allocated Liability Insurance	9,485	15,020	15.020	15.020	22,000	6,980	46.5%
4996 - Allocated Liability Insurance 4997 - Allocated Wrkrs Comp Insurance	3,043	3,659	15,020	15,020 3,659	3,570	(89)	-2.4%
Total Allocated Insurance	3,043 12,528	18,679	3,659 18,679	3,659 18,679	3,570 25,570	6,891	36.9%
		,	, .	,		,	
Capital Outlay	422.44-						0.00
5100 - Capital Outlay	122,417	-	-	-	-	-	0.0%
Total Capital Outlay	122,417	-	-	-	•	-	0.0%
Total Operation	442,528	322,830	322,830	318,465	169,726	(153,104)	-47.4%
·	<i>i</i>	,	,	,		, , . ,	

Community Center				
Object Details				
		Worksheet		
	Worksheet	Unit	Worksheet	Worksheet
Object	Description	Price	Quantity	Total
Grand Total		17,471	8	17,471
4210 - Professional Contract Services				
4210 - Professional Contract Services	HVAC Inspections and Maintenance Garzot Building	475	1	475
4210 - Professional Contract Services	HVAC Inspections and Maintenance SCCC	1,575	1	1,575
4210 - Professional Contract Services	HVAC Inspections and Maintenance Youth Annex	580	1	580
4210 - Professional Contract Services	Pest Control and Exclusion	3,255	1	3,255
Total 4210 - Professional Contract Services		5,885	4	5,885
4330 - Misc Supplies & Services				
4330 - Misc Supplies & Services	Building Maintenance-Paint, Plumbing, Roof Repairs	3,750	1	3,750
4330 - Misc Supplies & Services	Landscape Maintenance Supplies	1,500	1	1,500
4330 - Misc Supplies & Services	Lighting and Electrical Repairs	2,500	1	2,500
4330 - Misc Supplies & Services	Security System Monitoring and Maintenance	3,836	1	3,836
Total 4330 - Misc Supplies & Services		11,586	4	11,586

						SUMMARY	- IVES POOL
	2022-23	2023-24 Adopted	2023-24 Adjusted	2024-25 Estimated	2024-25 Adopted	\$ Inc/(Dec) Adopted vs. Adjusted	% Change Adopted vs. Adjusted
EXPENSE	Actual	Budget	Budget	Actual	Budget	Budget	Budget
Salaries & Wages	29,355	33,031	33,031	34,251	26,226	(6,805)	-20.6%
Benefits	11,233	18,283	18,283	18,883	16,476	(1,807)	-9.9%
Contracted Services	2,715	9,100	9,100	6,500	8,000	(1,100)	-12.1%
Services & Supplies	6,694	20,400	20,400	10,960	14,700	(5,700)	-27.9%
Equipment Rental/Maintenance	6,219	17,400	2,200	2,200	2,300	100	4.5%
Utilities	82,831	99,000	99,000	104,720	136,680	37,680	38.1%
Allocated Insurance	7,878	13,141	13,141	13,141	10,120	(3,021)	-23.0%
Capital Outlay	-	65,000	80,200	91,000	82,800	2,600	3.2%
Total Expense	146,925	275,356	275,357	281,658	297,306	21,949	8.0%

Ives Pool							
Budget Expenditures							
budget Experialtures							
						\$ Inc/(Dec)	% Change
		2023-24	2023-24	2023-24	2024-25	Adopted vs.	Adopted vs.
	2022-23	Adopted	Adjusted	Estimated	Adopted	Adjusted	Adjusted
Account Number	Actual	Budget	Budget	Actual	Budget	Budget	Budget
Account Number	Actual	buuget	Duuget	Actual	Duuget	Duuget	Duuget
Salaries & Wages							
4010 - Salaries - Full Time	26,758	29,706	29,706	29,706	23,386	(6,320)	-21.3%
4012 - Overtime	1,597	2,700	2,700	3,920	2,840	140	5.2%
4023 - Overtime 4023 - One Time Payment	1,000	625	625	625	2,040	(625)	-100.0%
,	29,355	33,031	33,031		26.226	, ,	-100.0%
Total Salaries & Wages	29,333	33,031	33,031	34,251	26,226	(6,805)	-20.6%
Benefits							
	063	900	900	1 400	1 400	C00	75.00/
4013 - Standby/Shift	963	800	800	1,400	1,400	600	75.0%
4102 - Uniform Allowance	250	250	250	250	200	(50)	-20.0%
4105 - Medicare & Fica	474	431	431	431	339	(92)	-21.3%
4110 - CalPERS Employer Rate	4,109	10,800	10,800	10,800	2,928	(7,872)	-72.9%
4111 - CalPERS UAL Cost	-	-	-	-	6,190	6,190	0.0%
4130 - Health Insurance	4,730	5,109	5,109	5,109	4,489	(620)	-12.1%
4150 - Dental Insurance	529	541	541	541	446	(95)	-17.6%
4151 - Vision Insurance	53	54	54	54	43	(11)	-20.4%
4181 - Long Term Disability Insurance	67	148	148	148	298	150	101.9%
4182 - Short Term Disability Insurance	29	34	34	34	27	(7)	-21.3%
4183 - EAP (Employee Asst Prog)	8	35	35	35	35	(0)	-0.1%
4184 - Life Insurance	20	81	81	81	81	-	0.0%
Total Benefits	11,233	18,283	18,283	18,883	16,476	(1,807)	-9.9%
Contracted Services							
4210 - Professional Contract Services	2,715	9,100	9,100	6,500	8,000	(1,100)	-12.1%
Total Contracted Services	2,715	9,100	9,100	6,500	8,000	(1,100)	-12.1%
Services & Supplies							
4330 - Misc Supplies & Services	5,097	9,900	9,900	7,500	10,900	1,000	10.1%
4331 - Chlorination & Chemicals Reimb	1,597	10,500	10,500	3,460	3,800	(6,700)	-63.8%
Total Services & Supplies	6,694	20,400	20,400	10,960	14,700	(5,700)	-27.9%
Equipment Rental/Maintenance							
4378 - Equipment Maintenance	6,219	17,400	2,200	2,200	2,300	100	4.5%
Total Equipment Rental/Maintenance	6,219	17,400	2,200	2,200	2,300	100	4.5%
Utilities							
4710 - Utilities - Gas & Electric	80,029	95,000	95,000	101,500	116,725	21,725	22.9%
4711 - Utilities - City Bill	2,802	4,000	4,000	3,220	19,955	15,955	398.9%
4720 - Utilities PG&E	-	-	-	-	-	-	0.0%
Total Utilities	82,831	99,000	99,000	104,720	136,680	37,680	38.1%
Allocated Insurance							
4996 - Allocated Liability Insurance	6,097	10,250	10,250	10,250	7,300	(2,950)	-28.8%
4997 - Allocated Wrkrs Comp Insurance	1,781	2,891	2,891	2,891	2,820	(71)	-2.5%
Total Allocated Insurance	7,878	13,141	13,141	13,141	10,120	(3,021)	-23.0%
Capital Outlay							
5100 - Capital Outlay	-	65,000	80,200	91,000	82,800	2,600	3.2%
Total Capital Outlay	-	65,000	80,200	91,000	82,800	2,600	3.2%
Total Operation	146,925	275,355	275,355	281,655	297,302	21,947	8.0%

Ives Pool				
Object Details				
	Worksheet	Worksheet Unit	Worksheet	Worksheet
Object	Description	Price	Quantity	Total
Grand Total		21,200	11	21,200
4210 - Professional Contract Services				
4210 - Professional Contract Services	California Environmental Reporting System (CERS) Fees	800	1	800
4210 - Professional Contract Services	Certified Unified Program Agencies (CUPA) Reporting Fees	800	1	800
4210 - Professional Contract Services	HVAC Pool Building Inspections and Maintenance Service Pool Heater and Pool Building Shower Heater Inspections and	1,300	1	1,300
4210 - Professional Contract Services	Maintenance Service	4,500	1	4,500
4210 - Professional Contract Services	Solar Array Inspections, Monitoring and Maintenance Repairs	600	1	600
Total 4210 - Professional Contract Services		8,000	5	8,000
4330 - Misc Supplies & Services				
4330 - Misc Supplies & Services	Facility Maintenance Repairs- Paint, Plumbing, Roof Repairs	5,800	1	5,800
4330 - Misc Supplies & Services	Landscape Maintenance Supplies	1,200	1	1,200
4330 - Misc Supplies & Services	Lighting and Electrical Repairs and Maintenance	1,300	1	1,300
4330 - Misc Supplies & Services	Security Fencing Maintenance and Repairs	2,600	1	2,600
Total 4330 - Misc Supplies & Services		10,900	4	10,900
4378 - Equipment Maintenance				
4378 - Equipment Maintenance	Chloring Generator Maintenance and Supplies	1,800	1	1,800
4378 - Equipment Maintenance	Direct Current Cell Maintenance and Servicing	500	1	500
Total 4378 - Equipment Maintenance	-	2,300	2	2,300
5100 - Capital Outlay				
5100 - Capital Outlay	Pool Heater - City portion	41,400	1	41,400
5100 - Capital Outlay	Pool Heater - Ives Pool Board portion	41,400	1	41,400
Total 5100 - Capital Outlay		82,800	2	82,800

					SUMMARY	- NON DEPA	RTMENTAL
EXPENSE	2022-23 Actual	2023-24 Adopted Budget	2023-24 Adjusted Budget	2023-24 Estimated Actual	2024-25 Adopted Budget	\$ Inc/(Dec) Adopted vs. Adjusted Budget	% Change Adopted vs. Adjusted Budget
Benefits	132,315	121,800	121,800	74,375	74,520	(47,280)	-38.8%
Contracted Services	140,134	154,100	154,100	151,979	-	(154,100)	-100.0%
Services & Supplies	7,908	13,100	13,100	13,100	117,125	104,025	794.1%
Transfers Out	228,163	251,500	251,500	2,158,277	-	(251,500)	-100.0%
Total Expense	508,520	540,500	540,500	2,397,731	191,645	(348,855)	-64.5%

Account Number	Non Departmental							
Account Number 2022-23	Budget Expenditures							
## 4104 - Accrual in Lieu	Account Number		Adopted	Adjusted	Estimated	Adopted	Adopted vs. Adjusted	% Change Adopted vs. Adjusted Budget
## 4105 - Medicare & Fica	Benefits							
A110 - CalPERS Employer Rate	4104 - Accrual in Lieu	127,258	120,000	120,000	70,000	68,220	(51,780)	-43.2%
A140 - Retiree Health Insurance OPEB	4105 - Medicare & Fica	1,888	1,800	1,800	4,375	6,300	4,500	250.0%
A170 - Fire Service CSFA Award 3,170 - - -	4110 - CalPERS Employer Rate	0	-	-	-	-	-	0.0%
Total Benefits	4140 - Retiree Health Insurance OPEB				-	-		0.0%
Contracted Services 4210 - Professional Contract Services 115,895 127,100 127,100 27,000 27,000 27,000 27,000 37,000 151,979 Contracted Services 140,134 154,100 154,100 154,100 151,979 Contracted Services 140,134 154,100 154,100 151,979 Contracted Services 140,134 154,100 154,100 151,979 Contracted Services 140,134 154,100 154,100 151,979 Contracted Services 151,979 Contracted Servic	4170 - Fire Service CSFA Award	3,170	-	-	-	-		0.0%
4210 - Professional Contract Services 115,895 127,100 127,100 124,979 - (127,100) - (27,000)	Total Benefits	132,315	121,800	121,800	74,375	74,520	(47,280)	-38.8%
4221 - Property Tax Services 24,240 27,000 27,000 27,000 - (27,000) - (27,000) - (27,000) - (154,100)	Contracted Services							
Total Contracted Services 140,134 154,100 154,100 151,979 - (154,100) - Services & Supplies 7,908 13,100 13,100 13,100 117,125 104,025 Total Services & Supplies 7,908 13,100 13,100 13,100 117,125 104,025 Transfers Out - (251,500)	4210 - Professional Contract Services	115,895	127,100	127,100	124,979	-	(127,100)	-100.0%
Services & Supplies 4330 - Misc Supplies & Services 7,908 13,100 13,100 13,100 117,125 104,025 Total Services & Supplies 7,908 13,100 13,100 13,100 117,125 104,025 Transfers Out 4999 - Transfers Out 167,572 251,500 251,500 - (251,500) - 4999a - Transfers Out - Enterprise Fund Loan - - - 1,100,000 - - 4999b - Transfers Out - Library Project - Phase 1 60,591 - 294,902 - - 4999c - Transfers Out - Library Project - Phase 2 - - 351,663 - - 4999d - Transfer Out - Police Donation - - 260,212 - - Total Transfers Out 228,163 251,500 251,500 2,158,277 - (251,500) -	4221 - Property Tax Services	24,240	27,000	27,000	27,000	-	(27,000)	-100.0%
4330 - Misc Supplies & Services 7,908 13,100 13,100 13,100 117,125 104,025 Total Services & Supplies 7,908 13,100 13,100 13,100 117,125 104,025 Transfers Out 4999 - Transfers Out 167,572 251,500 251,500 - (251,500)	Total Contracted Services	140,134	154,100	154,100	151,979	-	(154,100)	-100.0%
Total Services & Supplies 7,908 13,100 13,100 13,100 117,125 104,025 Transfers Out 4999 - Transfers Out 167,572 251,500 251,500 151,500 - (251,500) - 4999a - Transfers Out - Enterprise Fund Loan - - - 1,100,000 - - 4999b - Transfers Out - Library Project - Phase 1 60,591 - 294,902 - - 4999c - Transfers Out - Library Project - Phase 2 - - 351,663 - - 4999d - Transfer Out - Police Donation - - 260,212 - - Total Transfers Out 228,163 251,500 251,500 2,158,277 - (251,500) -	Services & Supplies							
Transfers Out 4999 -Transfers Out 167,572 251,500 251,500 151,500 - (251,500) - (251,5	4330 - Misc Supplies & Services	7,908	13,100	13,100	13,100	117,125	104,025	794.1%
4999 - Transfers Out 167,572 251,500 251,500 151,500 - (251,500)	Total Services & Supplies	7,908	13,100	13,100	13,100	117,125	104,025	794.1%
4999a - Transfers Out - Enterprise Fund Loan - - 1,100,000 - - 4999b - Transfers Out - Library Project - Phase 1 60,591 - - 294,902 - - 4999c - Transfers Out - Library Project - Phase 2 - - - 351,663 - - 4999d - Transfer Out - Police Donation - - - 260,212 - - Total Transfers Out 228,163 251,500 251,500 251,500 - (251,500) -	Transfers Out							
4999b - Transfers Out - Library Project - Phase 1 60,591 - 294,902 - - 4999c - Transfers Out - Library Project - Phase 2 - - - 351,663 - - 4999d - Transfer Out - Police Donation - - - 260,212 - - Total Transfers Out 228,163 251,500 251,500 251,500 2,158,277 - (251,500) -	4999 -Transfers Out	167,572	251,500	251,500	151,500	-	(251,500)	-100.0%
4999c -Transfers Out - Library Project - Phase 2 - - 351,663 - - 4999d -Transfer Out - Police Donation - - - 260,212 - - Total Transfers Out 228,163 251,500 251,500 251,500 2,158,277 - (251,500) -	4999a -Transfers Out - Enterprise Fund Loan	-	-	-	1,100,000	-	-	0.0%
4999d -Transfer Out - Police Donation - - - 260,212 - - Total Transfers Out 228,163 251,500 251,500 251,500 - 2,158,277 - (251,500) -	4999b -Transfers Out - Library Project - Phase 1	60,591	-	-	294,902	-	-	0.0%
Total Transfers Out 228,163 251,500 251,500 2,158,277 - (251,500)	4999c - Transfers Out - Library Project - Phase 2	-	-	-	351,663	-		0.0%
7 7 7 7 7 7 7 7 7 7 7 7 7 7 7 7 7 7 7 7	4999d -Transfer Out - Police Donation				260,212	-		0.0%
Total Operation 508,520 540,500 540,500 2,397,731 191,645 (348,855)	Total Transfers Out	228,163	251,500	251,500	2,158,277	-	(251,500)	-100.0%
	Total Operation	508,520	540,500	540,500	2,397,731	191,645	(348,855)	-64.5%
NON DEPARTMENTAL GUIDELINE								

AThe purpose of the Non-Departmental account/program is to record expenditures for those items that are not directly associated with any one department or operating budget, but to the City as a whole.

[^]Non-Departmental operating expenses include, personnel payout cost (per MOUs provisions), unfunded accrual liability, and retiree medical contributions.

Non Departmental							
Object Details							
		Works	sheet				
	Worksheet	Unit		Worksheet		Wor	ksheet
Object	Description	Price		Quantity		Tota	ı
Grand Total		\$	117,125		5	\$	117,125
4330 - Misc Supplies & Services							
4330 - Misc Supplies & Services	DUO, 1 Password Login	\$	6,400		1	\$	6,400
4330 - Misc Supplies & Services	Laptops/Desktops Replacement	\$	54,420		1	\$	54,420
4330 - Misc Supplies & Services	PD Servers	\$	44,705		1	\$	44,705
4330 - Misc Supplies & Services	Cyber Indicent Respone Plan (CIRP) Development	\$	6,600		1	\$	6,600
4330 - Misc Supplies & Services	Arctic Wolf Manage of CIRP	\$	5,000		1	\$	5,000
Total 4330 - Misc Supplies & Services		\$	117,125		5	\$	117,125

DEBT SERVICE

The City record and disbursement of monies used to repay of annual principal and interest, fees, anticipated new debt, and administrative fees on city issued debt. Transaction Sales Tax Fund accounts for the payment of debt service on the City's General Obligation. The Utility Fund accounts for all debt associated with the Water utilities activity. These debts account for the accumulation of resources and payment of general long-term debt principal.

<u>Infrastructure Lease (99-71)</u>

On May 16, 2006 the City adopted a resolution authorizing the lease financing in the amount of \$2,880,000 for various public improvements. The lease cost of issuance was \$20,000, with an interest rate of 4.85% for 20 years. The semi-annual payments are \$113,284 and the lease will be paid in full on June 8, 2026. The projects included replacing the sewer force main; construction of the Skate Park; installation of a Water Booster Pump which will interconnect the low and high water zones; drilling a new Well No. 2 on the existing site of the old well; Street improvements; and install solar ponds on the roof of the Sewer pump station, City Hall and Library, and the Police Station.

On May 18, 2021 the City adopted a resolution authorizing the City 2006 Lease refinancing in the amount of \$1,109,000. The lease cost of issuance was \$31,000, with an interest rate of 1.1%, with annual payment of \$211,293 and the lease will be paid in full on June 30, 2026.

Village Mobile Home Park (99-72)

On September 18, 2007 the City entered into a purchase agreement in the amount of \$1,611,594 for the Village Mobile Home Park purchase. The lease financing was in the amount of \$817,500 with an interest rate of 4.90% per annum for 20 years, and a \$17,500 cost of issuance. The semi-annual payments are \$32,293 and the debt will be paid in full on July 1, 2027.

Fire Truck Lease (99-74)

On August 3, 2023, the City entered into a master equipment lease purchase agreement with Community First National Bank for financing a new Pierce Enforcer Type 1 Engine in the amount of \$638,745 and the annual debt service payment is \$238,050 with an interest rate of 1.84%. The lease will be paid in full on August 4, 2026.

Well 7 Arsenic Treatment System Construction Loan (99-77)

The City of Sebastopol needs to lower the arsenic level in Well 7, and construction plans and specifications for the Well 7 Water Treatment System has been completed by the consultant, and approved by the City Engineer. The City entered into 20 year loan from Muni Financing for the arsenic treatment system construction. The \$1,235,000 loan at 4.10% is for 20 years ending on June 30,2035.

On May 18, 2021 the City adopted a resolution authorizing the refinancing of Well 7 Loan in the amount of \$1,177,000. The lease cost of issuance was \$30,000, with an interest rate of 2.09%, with annual payment of \$84,065 and the lease will be paid in full on June 30, 2033.

Energy Conservation Measure Tax Exempt Lease Purchase (99-80)

The City of Sebastopol selected Syserco Energy Solution, Inc. to develop and implement a "Comprehensive Energy Efficiency, Water Conservation, and Solar PV Project" at City-owned facilities and water meter connections. The Project received unanimous approval from the City Council on October 19, 2021, and approval of the Tax-Exempt Lease Financing. The City entered into 15 year Equipment Lease Purchase Agreement with Signature Public Funding Corporation. The \$4,938,891 tax exempt lease purchase at 1.77% is for 15 years ending on July 1, 2036.

Debt Service							
Budget Expenditures							
Account Number	2022-23 Actual	2023-24 Adopted Budget	2023-24 Adjusted Budget	2023-24 Estimated Actual	2024-25 Adopted Budget	\$ Inc/(Dec)	% Change
70 - Woodstone Ctr Bond			g		g		
6100 - Principal							
401 - Woodstone Ctr Assess District DS	35,000	_	-	_	_	_	0.0%
Total 6100 - Principal	35,000	-	-	_	_	_	0.0%
·	,						
6200 - Interest							
401 - Woodstone Ctr Assess District DS	1,173	-	-	-	-	-	0.0%
Total 6200 - Interest	1,173	-	-	-	-	-	0.0%
Total 70 - Woodstone Ctr Bond	36,173	-	-	-	-	-	0.0%
71 - Infrastructure Lease							
6100 - Principal							
100 - General Fund	54,818	53,785	53,785	55,586	56,199	2,414	4.5%
212 - Park Development Fund	26,394	27,586	27,586	26,685	26,979	(607)	-2.2%
500 - Water Enterprise Fund	-	62,065	62,065	64,145	64,853	2,788	4.5%
510 - WasteWater Enterprise Fund	-	55,173	55,173	57,023	57,652	2,479	4.5%
Total 6100 - Principal	81,211	198,609	198,609	203,439	205,683	7,074	3.6%
6200 - Interest							
100 - General Fund	2,301	7,570	7,570	1,702	1,089	(6,481)	-85.6%
212 - Park Development Fund	1,108	3,884	3,884	873	558	(3,326)	-85.6%
500 - Water Enterprise Fund	2,734	8,737	8,737	1,964	1,256	(7,481)	-85.6%
510 - WasteWater Enterprise Fund	2,381	7,767	7,767	1,745	1,117	(6,650)	-85.6%
Total 6200 - Interest	8,524	27,958	27,958	6,284	4,020	(23,938)	-85.6%
Total 71 - Infrastructure Lease	89,735	226,567	226,567	209,723	209,703	(16,864)	-7.4%
72 - VMHP (Park Village) Lease							
6100 - Principal							
100 - General Fund	50,094	52,579	52,579	52,579	55,187	2,608	5.0%
Total 6100 - Principal	50,094	52,579	52,579	52,579	55,187	2,608	5.0%
6200 - Interest							
100 - General Fund	14,491	12,006	12,006	12,006	9,398	(2,608)	-21.7%
Total 6200 - Interest	14,491	12,006	12,006	12,006	9,398	(2,608)	-21.7%
Total 72 - VMHP (Park Village) Lease	64,585	64,585	64,585	64,585	64,585	(=,000)	0.0%
	04,363	04,383	04,363	04,363	04,363	-	0.0%
73 - CREBS Lease							
6100 - Principal	46.267	46 200	46 200			(46.200)	-100.0%
100 - General Fund 402 - CREBS DS Fund	46,267 20,298	46,300 40,597	46,300 40,597	-	-	(46,300) (40,597)	-100.0%
500 - Water Enterprise Fund	31,024	62,047	62,047	62,047		(62,047)	-100.0%
Total 6100 - Principal	97,589	148,944	148,944	62,047	-	(148,944)	-100.0%
Total 73 - CREBS Lease	97,589	148,944	148,944	62,047	_	(148,944)	-100.0%
	37,303	140,544	±-10,5-1 -1	32,047		(1-0,5-4)	200.070
74 - Fire Truck Lease							
6100 - Principal 100 - General Fund					201,042	201,042	0.0%
Total 6100 - Principal	-		-	_	201,042 201,042	201,042	0.0%
·	-	-	-		201,042	201,042	0.0%
6200 - Interest					27.000	27.000	0.001
100 - General Fund	-	-	-	-	37,009 27,00 9	37,009 37,009	0.0%
Total 6200 - Interest	-	-	-	-	37,009	37,009	0.0%
Total 74 - Fire Truck Lease	-	-	-	-	238,051	238,051	0.0%

Debt Service							
Budget Expenditures							
Account Number	2022-23 Actual	2023-24 Adopted Budget	2023-24 Adjusted Budget	2023-24 Estimated Actual	2024-25 Adopted Budget	\$ Inc/(Dec)	% Change
77 - Well 7 Loan		Duago:	Daagot	Hotaui	Buagot		Onlango
6100 - Principal							
500 - Water Enterprise Fund	_	66,021	66,021	66,021	67,415	1,394	2.1%
Total 6100 - Principal	_	66,021	66,021	66,021	67,415	1,394	2.1%
		00,022		00,022	0.7,120	2,00 :	
6200 - Interest							
500 - Water Enterprise Fund	19,299	17,934	17,934	17,934	16,539	(1,395)	-7.8%
Total 6200 - Interest	19,299	17,934	17,934	17,934	16,539	(1,395)	-7.8%
Total 77 - Well 7 Loan	19,299	83,955	83,955	83,955	83,954	(1)	0.0%
80 - Signature DS-Energy Project							
6100 - Principal							
100 - General Fund	75,670	73,264	73,264	67,403	68,596	(4,668)	-6.4%
500 - Water Enterprise Fund	-	109,895	109,895	131,875	134,209	24,314	22.1%
510 - WasteWater Enterprise Fund	_	109,895	109,895	93,777	95,437	(14,458)	-13.2%
Total 6100 - Principal	75,670	293,054	293,054	293,055	298,242	5,188	1.8%
6200 - Interest							
100 - General Fund	10,500	20,399	20,399	18,767	17,574	(2,825)	-13.8%
500 - Water Enterprise Fund	· · ·	30,599		36,718	34,384	3,785	12.4%
510 - WasteWater Enterprise Fund	20,543 14,609	30,599	30,599 30,599	26,110	24,450	(6,149)	-20.1%
Total 6200 - Interest	45,652	81,597	81,597	81,595	76,408	(5,149) (5,189)	-20.1% - 6.4 %
	,	,	•		·	, , ,	
Total 80 - Signature DS-Energy Project	121,321	374,651	374,651	374,650	374,650	(1)	0.0%
Total Debt Service	428,702	898,702	898,702	794,960	970,943	72,241	8.0%
RECAP SUMMARY							
100 - General Fund	254,140	265,903	265,903	208,043	446,094	180,191	67.8%
500 - Water Fund	73,600	357,298	357,298	380,704	318,656	(38,642)	-10.8%
510 - Sewer Fund	16,990	203,434	203,434	178,655	178,656	(24,778)	-12.2%
212 - Park Development Fund	27,501	31,470	31,470	27,558	27,537	(3,933)	-12.5%
401 - Woodstone Assessment	36,173	-	-	-	-	-	0.0%
402 - CREBS Fund	20,298	40,597	40,597	-	-	(40,597)	-100.0%
Total	428,702	898,702	898,702	794,960	970,943	72,241	8.0%

OTHER NON-MAJOR GOVERNMENTAL FUNDS

Non-major governmental funds are essential components of a city's financial structure, supporting specific activities and projects that fall outside the general fund's scope. It's important to note that while these funds are 'non-major' in the context of the city's overall budget, they play a significant role in maintaining the city's infrastructure and services to ensure transparency and accountability in their usage. The various funds and their sources include:

- a) Tree Replacement Fund (120) This fund is used for the removal and replacement of trees along City streets and City-owned properties (excluding City parks). Tree removal and replacement in City parks is paid from Measure M-Parks fund.
- b) Permit Technology Fund (122) is an integral part of the city's infrastructure, aimed at streamlining the permit process through the implementation of advanced technological solutions. This fund supports the development and maintenance of a digital platform that facilitates efficient permit issuance, tracking, and management, ensuring that the city's building and development standards are upheld while providing a user-friendly experience for residents and contractors.
- c) Street Pavement Reserve Fund (123) This fund is used for paving streets including associated improvements (such as curb and gutter). The fund is primarily used for CIP street paving project and not intended for general street maintenance activities.
- d) Vehicle Abatement Fund (125) was established to address the issue of abandoned vehicles within the city limits. It provides Sebastopol's share of a county pool of funds provided by the state based on city size and population to remove, store, and dispose of these vehicles in an environmentally responsible manner. The fund is a testament to the city's proactive approach to maintaining public safety and aesthetics. It ensures that abandoned vehicles, which can be eyesores and potential hazards, are promptly dealt with, thereby preserving the integrity of the city's streets and neighborhoods.
- e) Tobacco Management Program Fund (126) is a specialized fund dedicated to overseeing the management and regulation of tobacco-related activities within the city. The bulk of the funding was the result of a grant that was awarded by the Department of Justice. This fund is instrumental in implementing tobacco control measures, providing education and resources for cessation programs, and ensuring compliance with tobacco-related laws and regulations.
- f) Flood Mitigation Fund (127) is a financial reserve established to manage and mitigate the impacts of flooding within the city. This fund is a component of the city's emergency preparedness and response strategy, ensuring that resources are available to address the immediate and long-term effects of flood events and focus on its role in safeguarding the community against flood risks, detailing the measures and projects it supports, such as the construction of levees, improvement of drainage systems, and restoration of floodplains.
- g) Police Endowment Fund (128) is a fund that was established from an endowment donation from a donor who passed away but wanted a portion of their estate to go to the Sebastopol Police Department. The intention of the funds was for improvements and support for the police department that the employees would benefit from.



TREE REPLACEMENT FUND 120

DESCRIPTION	2022-23 Actual	2023-24 Adopted Budget	2023-24 Adjusted Budget	2023-24 Estimated Actual	2024-25 Adopted Budget	\$ Inc/(Dec) Adopted vs. Adjusted Budget	% Change Adopted vs. Adjusted Budget
OPERATING REVENUE							
Interest & Rents	89	500	500	1,700	1,700	1,200	240.0%
Miscellaneous Revenue	500	500	500	9,935	1,200	700	140.0%
TOTAL REVENUE	589	1,000	1,000	11,635	2,900	1,900	190.0%
OPERATING EXPENSES							
Contracted Services	-	ı	-	-		-0	0.0%
Services & Supplies	5,691	5,000	5,000	-	8,000	3,000	60.0%
Transfers Out	-	_	-	-	-	-0	0.0%
TOTAL OPERATING EXPENSE	5,691	5,000	5,000	-	8,000	3,000	60.0%
NET BUDGETARY RESULT	(5,102)	(4,000)	(4,000)	11,635	(5,100)		
Addition/(Use) of Reserves	(5,102)	(4,000)	(4,000)	11,635	(5,100)		
Beginning Fund Balance (Estimated)	14,564	9,462	9,462	9,462	21,097		
Ending Fund Balance (Estimated)	9,462	5,462	5,462	21,097	15,997		
Park Tree Replacement					4,000		
Street Tree Replacement Total					4,000 8,000		



PERMIT TECHNOLOGY FUND 122

DESCRIPTION	2022-23 Actual	2023-24 Adopted Budget	2023-24 Adjusted Budget	2023-24 Estimated Actual	2024-25 Adopted Budget	\$ Inc/(Dec) Adopted vs. Adjusted Budget	% Change Adopted vs. Adjusted Budget
OPERATING REVENUE							
Interest & Rents	-359	3,000	3,000	6,500	6,500	3,500	116.7%
Charges for Services	48,659	35,000	35,000	20,000	64,000	29,000	82.9%
TOTAL REVENUE	48,300	38,000	38,000	26,500	70,500	32,500	85.5%
OPERATING EXPENSES							
Contracted Services	1,003	19,100	19,100	19,100	19,100	-0	0.0%
Services & Supplies	254	-	-	500	500	500	0.0%
Conference & Training Expense	-	-	-	-	-	-0	0.0%
TOTAL OPERATING EXPENSE	1,257	19,100	19,100	19,600	19,600	500	-2.6%
NET BUDGETARY RESULT	47,043	18,900	18,900	6,900	50,900		
Addition/(Use) of Reserves	47,043	18,900	18,900	6,900	50,900		
Beginning Fund Balance (Estimated)	81,531	128,574	128,574	128,574	135,474		
Ending Fund Balance (Estimated)	128,574	147,474	147,474	135,474	186,374		
¹ Subscription Fee for e-permiting				2,100	2,100		
² Annual ePermit Software Cost				13,000	13,000		
³ Santa Rosa GIS Maintenance Cost				4,000	4,000		
⁴ Banking Fees				500	500		
Total				19,600	19,600		



STREET PAVEMENT RESERVE FUND 123

DESCRIPTION	2022-23 Actual	2023-24 Adopted Budget	2023-24 Adjusted Budget	2023-24 Estimated Actual	2024-25 Adopted Budget	\$ Inc/(Dec) Adopted vs. Adjusted Budget	% Change Adopted vs. Adjusted Budget
OPERATING REVENUE							
Intergovernmental Revenues	-0	2,232,500	2,232,500	-0	-0	-2,232,500	-100.0%
Interest & Rents	2,205	10,000	10,000	23,000	10,000	-0	0.0%
Transfers In	-0	-0	-0	-0	-0	-0	0.0%
TOTAL REVENUE	2,205	2,242,500	2,242,500	23,000	10,000	-2,232,500	-99.6%
OPERATING EXPENSES							
Transfers Out	3,684	2,367,500	2,367,500	109,721	55,000	2,312,500	97.7%
TOTAL OPERATING EXPENSE	3,684	2,367,500	2,367,500	109,721	55,000	2,312,500	97.7%
NET BUDGETARY RESULT	(1,479)	(125,000)	(125,000)	(86,721)	(45,000)		
Addition/(Use) of Reserves	(1,479)	(125,000)	(125,000)	(86,721)	(45,000)		
Beginning Fund Balance (Estimated)	432,565	431,086	431,086	431,086	344,365		
Ending Fund Balance (Estimated)	431,086	306,086	306,086	344,365	299,365		

Streets Pavement Res	erve			
Object Details				
			Worksheet	
	Worksheet	Worksheet	Unit	Worksheet
Object	Description	Quantity	Price	Total
Grand Total		2	55,000	55,000
4999 - Transfers Out				
	0513-74.09 Bodega Ave. Bike Lanes and Pavement			
	Rehabilitation Phase 1-Pavement Fund	1	5,000	5,000
	0513-74.09 Bodega Ave. Bike Lanes and Pavement			
	Rehabilitation Phase 1-Pavement Fund(OBAG2 Grant)	1	50,000	50,000
Total 4999 - Transfers Out		2	55,000	55,000



VEHICLE ABATEMENT FUND 125

DESCRIPTION	Footnote	2022-23 Actual	2023-24 Adopted Budget	2023-24 Adjusted Budget	2023-24 Estimated Actual	2024-25 Adopted Budget	\$ Inc/(Dec) Adopted vs. Adjusted Budget	% Change Adopted vs. Adjusted Budget
OPERATING REVENUE			J				J	<u> </u>
Interest & Rents		101	100	100	150	100	-0	0.0%
Charges for Services		-0	500	500	4,000	4,000	3,500	700.0%
TOTAL REVENUE		101	600	600	4,150	4,100	3,500	583.3%
OPERATING EXPENSES								
Transfers Out	1	2,500	2,000	2,000	2,000	4,500	2,500	-125.0%
TOTAL OPERATING EXPENSE		2,500	2,000	2,000	2,000	4,500	2,500	-125.0%
NET BUDGETARY RESULT		(2,399)	(1,400)	(1,400)	2,150	(400)		
Addition/(Use) of Reserves		(2,399)	(1,400)	(1,400)	2,150	(400)		
Beginning Fund Balance (Estimated)		4,988	2,589	2,589	2,589	4,739		
Ending Fund Balance (Estimated)		2,589	1,189	1,189	4,739	4,339		
¹ Transfer to General Fund to offset expe	nse for I	RV Tows						



FLOOD MITIGATION FUND 127

DESCRIPTION	2022-23 Actual	2023-24 Adopted Budget	2023-24 Adjusted Budget	2023-24 Estimated Actual	2024-25 Proposed Budget	\$ Inc/(Dec) Adopted vs. Adjusted Budget	% Change Adopted vs. Adjusted Budget
OPERATING REVENUE							
Interest & Rents	-0	-0	-0	2,155	2,500	2,500	0.0%
Charges for Services	-0	-0	-0	-0	-0	-0	0.0%
TOTAL REVENUE	-0	-0	-0	2,155	2,500	2,500	0.0%
OPERATING EXPENSES							
Contracted Services	-	-	-	-	325,000	325,000	0.0%
TOTAL OPERATING EXPENSE	-	-	-	-	325,000	325,000	0.0%
NET BUDGETARY RESULT	-	-	-	2,155	(322,500)		
Addition/(Use) of Reserves	-	-	-	2,155	(322,500)		
Beginning Fund Balance (Estimated)	1,038,918	1,038,918	1,038,918	1,038,918	1,041,073		
Ending Fund Balance (Estimated)	1,038,918	1,038,918	1,038,918	1,041,073	718,573		
Routine SCCC Flood Repairs					70,000		
0711.23.05 - Flood Resilient Master Plan					170,000		
0712.23.06 - Communiry Center Master Plan Total					85,000 325,000		

POLICE ENDOWMENT FUND 128



DESCRIPTION	2022-23 Actual	2023-24 Adopted Budget	2023-24 Adjusted Budget	2023-24 Estimated Actual	2024-25 Proposed Budget	\$ Inc/(Dec) Adopted vs. Adjusted Budget	% Change Adopted vs. Adjusted Budget
OPERATING REVENUE							
Interest & Rents	-0	-0	-0	-0	-0	-0	0.0%
Charges for Services	-0	-0	-0	-0	-0	-0	0.0%
Transfer in				270,212	-0	-0	0.0%
TOTAL REVENUE	-0	-0	-0	270,212	-0	-0	0.0%
OPERATING EXPENSES							
Capital Outlay	-	-	-	-	80,000	80,000	0.0%
TOTAL OPERATING EXPENSE	-	-	-	-	80,000	80,000	0.0%
NET BUDGETARY RESULT	-	-	-	270,212	(80,000)		
Addition/(Use) of Reserves	-	-	-	270,212	(80,000)		
Beginning Fund Balance (Estimated)	-0	-0	-0	-0	(270,212)		
Ending Fund Balance (Estimated)	-	-	-	270,212	190,212		
\$80,000 Police Vehicle							

SPECIAL REVENUE FUNDS

Special Revenue Funds are designated for income obtained from particular sources which are limited or committed to spending for specific objectives. These funds are mandated by legal statutes, provisions, or ordinances to support certain government functions or activities. The various funds and their sources include:

- a) Gas Tax Fund (200) accounts for funds from the State of California under the Street and Highway Code Sections 2103, 2105, 2106, 2107 and 2107.5. The use of funds is restricted to street related projects, which can include related public facilities for non-motorized traffic, e.g. bike and pedestrian paths.
- b) Measure M Transportation Fund (201) receives funding from the County for construction of eligible transportation projects that improve the quality of roads, sidewalks and bike lanes.
- c) Measure M Parks Improvement Fund (202) receives funding from the County from the November 6, 2018 voters approved measure of the one-eight cent sales tax that will support city parks, trails, signs, buildings, playgrounds, sports field, restrooms, picnic area and visitor centers.
- d) Art In-Lieu Fund (203) accounts for developer contributions in lieu of installation of public art on project sites and income received from art programs and events to fund public artwork, cultural programs, maintenance/conservation, and administrative costs relating to the Art in Public Places Program.
- e) Housing Linkage Fee Fund (204) is used to mitigate the housing impacts caused by new, changed and expanded nonresidential development in the City and provide a source of revenue for housing affordable to person of very low and low income.
- f) Inclusionary Housing Fund (205) accounts for revenue received from fee payment to be used for the exclusive purpose of providing housing affordable to low and moderate income households in the City for construction of five or more new dwelling units, or for the division or subdivision of land into five or more lots for residential use.
- g) Building Permit Incremental Fee Fund (206) accounts for revenue received from construction inspection and plan checks to fund training, certification exams and courses.
- h) Business Improvement District (207) was established via ordinance 666 and shall include all businesses located within the area described in Exhibit A. The revenues derived from taxes imposed upon all the businesses in the area shall be utilized for acquisition, construction or maintenance of parking facilities, decoration of any public place, promotion of public events which are to take place, furnishing of music in any public place and general promotion of retail trade activities for the benefit of the area.
- i) General Plan Update Fee Fund (208) is assessed on Building Permits and is designed to help recover the significant long-term costs of periodically updating the General Plan and Zoning Ordinance. The Fund is typically used for consultant and other costs related to updates.
- j) Supplemental Law Enforcement Services Fund (209) receives funds from the State of California to supplement local law enforcement activities.
- k) Asset Forfeiture Fund (210) is used for specified police activities (excluding regular salary) from confiscated assets of convicted drug felons.

- I) Transporation Grant (211) funds is a financial resource aimed at enhancing the city's transportation infrastructure. It supports a variety of projects, including road maintenance, bicycle and pedestrian access improvements, and safety enhancements receiving transporation grant funding from regional, State and Federal agencies. The fund is managed to ensure that it addresses the city's needs while promoting sustainable transportation practices. It reflects the city's commitment to improving the quality of life for its residents through thoughtful and effective use of transporation grant resources.
- m) Park Improvement Fund (212) receives revenue from new residential and hotel development to mitigate the impact of such new development on City park and recreational facilities. The use of revenues from the Fund is restricted to park and recreational capital improvements.
- n) Traffic Impact Fee Fund (213) was established to reduce the traffic impacts caused by new development within the City limits. Revenue collected from these fees shall be used solely to pay for the City's future construction of facilities or services or reimburse the City for facilities constructed by the City with funds advanced by the City from other sources.
- o) Underground Utilities Fee Fund (214) is an in-lieu fee paid by development projects where the City Engineer has determined physical undergrounding of overhead utilities is not practical. The Fund is used for general City utility undergrounding projects.
- p) Landscaping Assessment District (215) was formed on May 18, 1981 by the City to cover the costs associated with the operation and maintenance of the citywide streetlight system. This action included adopting Resolution Number 3316 proposing the formation of the Assessment District pursuant to the Landscaping and Lighting Act of 1972. Assessments were levied for Fiscal Years 1981/82; but the Council elected not to collect annual assessment from 1983-1996. Since 1996/97 assessments have been collected on an annual basis. Funds are received from the County via property tax rolls for the exclusive use of paying the operating costs of street lighting within the City of Sebastopol. The assessment is the subject of an annual hearing to review projected costs and setting of the tax levy.
- q) Community Development Block Grant (216) funds communities with resources to address a wide range of unique community development needs such as affordable housing, anti-poverty programs and infrastructure development.
- r) Road Maintenance & Rehabilitation SB1 (217) accounts for funds from the State of California under Road Repair and Accountability Act of 2017. The use of funds is similar but, not identical, to Gas Tax use rules and must be used for projects related to road maintenance and rehabilitation, safety projects, and traffic control devices.
- s) General Government Facilities Fee Fund (219) collected from development projects. This fund is used to fund government facilities to maintain the existing level of service the City provides. As new development occurs, the City will be required to expand general facilities to maintain the existing standard.
- t) Fire Facilities Fee (220) collected from development projects. This fund is used to fund expansion of Fire facilities to maintain the existing level of service the City provides. As new development occurs, the City will be required to expand Fire facilities to maintain the existing standard.
- u) Stormwater Facilities Fee (221) collected from development projects. This fund is used to fund expansion of the City's Stormwater management facilities to maintain the existing level of service the City provides. As new development occurs, the City will be required to expand the capacity of stormwater facilities to service new development.

- v) Human Services & Community Fund (233) accounts for revenue obtained by the solicitation of voluntary contributions from residents and property owners through water and sewer bills and other means of collection or fundraising activities to fund programs or activities which address the welfare of the City's residents regardless of all age, social status or income.
- w) Wellness/Mental Health Fund (240) Program, established in the 2022 Budget Act (Assembly Bill 178, Chapter 45, Statutes of 2022), provides \$50 million for city and county law enforcement agencies for the purpose of improving officer wellness and expanding mental health sources. The funding may be used for any of the purposes such as establishing or expanding officer wellness units, establishing or expanding peer support units, services provided by a licensed mental health professional, counselor or other professional that works with law enforcement, expanding multiagency mutual aid programs focused on officer wellness and mental health, other programs and services that are evidence-based or have a successful track record of enhancing officer wellness.
- x) Supplemental Planning Grant (247) funds for local governments to address planning and housing needs. The grant awards to accelerate housing production or implement General Plan or other City adopted policies.
- y) Measure H Fire Services Fund (248) is a dedicated resources for fire services, ensuring to provide essential fire protection and related services to its residents and visitors. The fund supports a wide range of services, including the maintenance and operation of fire department facilities, the purchase of necessary equipment, and the payment of personnel cost.

GAS TAX FUND 200							
DESCRIPTION	2022-23 Actual	2023-24 Adopted Budget	2023-24 Adjusted Budget	2023-24 Estimated Actual	2024-25 Adopted Budget	\$ Inc/(Dec) Adopted vs. Adjusted Budget	% Change Adopted vs. Adjusted Budget
OPERATING REVENUE							
User Taxes	196,299	220,700	220,700	216,122	219,735	-965	-0.4%
Interest & Rents	-535	200	200	2,000	700	500	250.0%
Transfers In	-0	-0	-0	-0	-0	-0	0.0%
TOTAL REVENUE	195,763	220,900	220,900	218,122	220,435	-465	-0.2%
OPERATING EXPENSES							
Salaries & Wages	78,409	102,853	102,853	112,085	85,495	-17,358	-16.9%
Benefits	76,052	86,763	86,763	75,700	58,313	-28,450	-32.8%
Services & Supplies	-	3,000	3,000	-	3,000	-0	0.0%
Vehicle Expense	-	-	-	-	-	-0	0.0%
Utilities	6,964	6,300	6,300	7,000	6,900	600	9.5%
Allocated Insurance	8,164	10,008	10,008	10,008	9,765	-243	-2.4%
TOTAL OPERATING EXPENSE	169,589	208,924	208,924	204,793	163,473	-45,451	-21.8%
NET BUDGETARY RESULT	26,174	11,976	11,976	13,329	56,962		
Addition/(Use) of Reserves	26,174	11,976	11,976	13,329	56,962		
Beginning Fund Balance (Estimated)	17,684	43,858	43,858	43,858	57,187		
Ending Fund Balance (Estimated)	43,858	55,834	55,834	57,187	114,149		

Gas Tax Fund							
Budget Expenditures							
Account Number	2022-23 Actual	2023-24 Adopted Budget	2023-24 Adjusted Budget	2023-24 Estimated Actual	2024-25 Adopted Budget	\$ Inc/(Dec) Adopted vs. Adjusted Budget	% Change Adopted vs. Adjusted Budget
Salaries & Wages							
4010 - Salaries - Full Time	78,409	102,853	102,853	102,835	79,495	(23,358)	-22.7%
4012 - Overtime	2,980	3,500	3,500	3,500	3,500	-	0.09
4013 - Standby	2,955	2,500	2,500	2,500	2,500	-	0.09
4017 - Salaries - COVID-19	561	-	-	-	-	-	0.09
4019 - WC- 4850/Temp Disb	293	-	-	-	-	-	0.09
4023 - One Time Payment	6,500	3,250	3,250	3,250	-	(3,250)	-100.09
Total Salaries & Wages	91,698	112,103	112,103	112,085	85,495	(26,608)	-23.7%
Benefits							
4101 - Health in Lieu	1,591	1,814	1,814	-	-	(1,814)	-100.0%
4102 - Uniform Allowance	1,300	1,300	1,300	1,300	800	(500)	-38.5%
4105 - Medicare & Fica	1,412	1,491	1,491	1,491	1,153	(338)	-22.79
4110 - CalPERS Employer Rate	33,131	39,909	39,909	39,909	8,472	(31,437)	-78.89
4111 - CalPERS UAL Cost	-	-	-	-	21,425	21,425	0.09
4130 - Health Insurance	21,103	27,219	27,219	27,219	21,489	(5,730)	-21.19
4150 - Dental Insurance	3,331	3,913	3,913	3,913	2,171	(1,742)	-44.5%
4151 - Vision Insurance	358	426	426	426	226	(200)	-46.9%
4181 - Long Term Disability Insurance	294	511	511	511	1,789	1,278	250.1%
4182 - Short Term Disability Insurance	117	119	119	119	92	(27)	-22.7%
4183 - EAP (Employee Asst Prog)	40	245	245	245	210	(35)	-14.3%
4184 - Life Insurance	85	567	567	567	486	(81)	-14.3%
Total Benefits	62,762	77,514	77,514	75,700	58,313	(19,201)	-24.8%
Services & Supplies							
4330 - Misc Supplies & Services	-	3,000	3,000	-	3,000	-	0.09
Total Services & Supplies	-	3,000	3,000	-	3,000	-	0.09
Vehicle Expense							
4380 - Vehicle Maintenance	-	-	-	-	-	-	0.09
Total Vehicle Expense	-	-	-	-	-	-	0.09
Utilities							
4710 - Utilities - Gas & Electric	6,964	6,300	6,300	7,000	6,900	600	9.59
Total Utilities	6,964	6,300	6,300	7,000	6,900	600	9.5%
Allocated Insurance							
4997 - Allocated Wrkrs Comp Insurance	8,164	10,008	10,008	10,008	9,765	(243)	-2.49
Total Allocated Insurance	8,164	10,008	10,008	10,008	9,765	(243)	-2.49
TOTAL	169,588	208,925	208,925	204,793	163,473	(45,452)	-21.89
	100,000	230,323	200,525	_0-7,7.33	103,473	(43,432)	-21.0

MEASURE M ROAD MAINTENAN	ICE FUND 201						
DESCRIPTION	2022-23 Actual	2023-24 Adopted Budget	2023-24 Adjusted Budget	2023-24 Estimated Actual	2024-25 Adopted Budget	\$ Inc/(Dec) Adopted vs. Adjusted Budget	% Change Adopted vs. Adjusted Budget
OPERATING REVENUE							
Other Sales Taxes	84,543	80,000	80,000	84,545	84,545	4,545	5.7%
Intergovernmental Revenues	-0	-0	-0	-0	-0	-0	0.0%
Interest & Rents	-652	3,000	3,000	3,375	1,500	-1,500	-50.0%
TOTAL REVENUE	83,891	83,000	83,000	87,920	86,045	3,045	3.7%
OPERATING EXPENSES							
Transfers Out	33,637	193,000	193,000	275,934	-	193,000	100.0%
TOTAL OPERATING EXPENSE	33,637	193,000	193,000	275,934	-	193,000	100.0%
NET BUDGETARY RESULT	50,254	(110,000)	(110,000)	(188,014)	86,045		
Addition/(Use) of Reserves	50,254	(110,000)	(110,000)	(188,014)	86,045		
Beginning Fund Balance (Estimated)	176,200	226,454	226,454	226,454	38,440		
Ending Fund Balance (Estimated)	226,454	116,454	116,454	38,440	124,485		

MEASURE M PARK IMPROVEMENT FUND 202 \$ Inc/(Dec) % Change 2023-24 2023-24 2023-24 2024-25 Adopted vs. Adopted vs. 2022-23 Adjusted Adopted **Adjusted Estimated** Adopted **Adjusted** DESCRIPTION Actual **Budget Budget** Actual **Budget** Budget Budget **OPERATING REVENUE** 110,000 3,000 2.7% 113,301 110,000 110,000 113,000 Other Sales Taxes Interest & Rents -532 1,000 1,000 4,770 1,500 500 50.0% 5,000 -0 -0 -0 -0 5,000 0.0% Transfers In 119,500 **TOTAL REVENUE** 112,769 111,000 111,000 114,770 8,500 7.7% **OPERATING EXPENSES** Transfers Out 52,834 316,557 316,557 137,674 90.000 226,557 71.6% Transfers Out (to Fund 212) 5,000 0.0% -0 **TOTAL OPERATING EXPENSE** 52,834 90,000 226,557 -71.6% 316,557 316,557 142,674 NET BUDGETARY RESULT 59,935 (205,557) (205,557) (27,904) 29,500 Addition/(Use) of Reserves 59,935 (205,557) (205,557) (27,904) 29,500 Beginning Fund Balance (Estimated) 213,976 273,911 273,911 273,911 246,007 246,007 275,507 Ending Fund Balance (Estimated) 273,911 68,354 68,354

Measure M Park Improvement				
Object Details				
	Worksheet	Worksheet	Worksheet Unit	Worksheet
Object	Description	Quantity	Price	Total
Grand Total		5	115,000	90,000
4999 - Transfers Out				
	0411-73.00 Americorp Trail Extension Project	1	80,000	80,000
	0413-78.00 Burbank Farm: Public Restroom Facility	1	10,000	10,000
Total 4999 - Transfers Out		5	90,000	90,000

ART IN LIEU FUND 203							
ART IIV LILO FOIND 203							
DESCRIPTION	2022-23 Actual	2023-24 Adopted Budget	2023-24 Adjusted Budget	2023-24 Estimated Actual	2024-25 Adopted Budget	\$ Inc/(Dec) Adopted vs. Adjusted Budget	% Change Adopted vs. Adjusted Budget
OPERATING REVENUE							
Interest & Rents	897	500	500	1,800	500	-0	0.0%
Charges for Services	-0	-0	-0	-0	-0	-0	0.0%
Miscellaneous Revenue	-0	-0	-0	-0	-0	-0	0.0%
TOTAL REVENUE	897	500	500	1,800	500	-0	0.0%
OPERATING EXPENSES							
Contracted Services	8,242	30,000	30,000	41,500	28,500	1,500	-5.0%
Services & Supplies	1,211	-	_	-	-	-0	0.0%
Transfers Out - Staff Time	-	50,500	50,500	3,000	6,000	44,500	-88.1%
TOTAL OPERATING EXPENSE	9,453	80,500	80,500	44,500	34,500	46,000	57.1%
NET BUDGETARY RESULT	(8,556)	(80,000)	(80,000)	(42,700)	(34,000)		
Addition/(Use) of Reserves	(8,556)	(80,000)	(80,000)	(42,700)	(34,000)		
Beginning Fund Balance (Estimated)	107,152	98,596	98,596	98,596	55,896		
Ending Fund Balance (Estimated)	98,596	18,596	18,596	55,896	21,896		

Art In Lieu				
Object Details				
			Worksheet	
	Worksheet	Worksheet	Unit	Worksheet
Object	Description	Quantity	Price	Total
Grand Total		4	34,500	34,500
4999 - Transfers Out				
	0901 "Sebastopol Spire" Ned Kahn Carryover -			
	installation	1	3,500	3,500
	0903 Joe Rodota Trail third art commission - artist			
	commission	1	25,000	25,000
	0903 Joe Rodota Trail third art commission - staff time			
	for implementation	1	6,000	6,000
Total 4999 - Transfers Out		4	34,500	34,500

HOUSING LINKAGE FUND 204							
DESCRIPTION	2022-23 Actual	2023-24 Adopted Budget	2023-24 Adjusted Budget	2023-24 Estimated Actual	2024-25 Adopted Budget	\$ Inc/(Dec) Adopted vs. Adjusted Budget	% Change Adopted vs. Adjusted Budget
OPERATING REVENUE							
Interest & Rents	442	1,000	1,000	1,600	1,000	-0	0.0%
Capital Contributions	-0	-0	-0	-0	-0	-0	0.0%
TOTAL REVENUE	442	1,000	1,000	1,600	1,000	-0	0.0%
OPERATING EXPENSES							
Transfers Out	73	10,500	10,500	-	-	10,500	-100.0%
TOTAL OPERATING EXPENSE	73	10,500	10,500	-	-	10,500	-100.0%
NET BUDGETARY RESULT	369	(9,500)	(9,500)	1,600	1,000		
Addition/(Use) of Reserves	369	(9,500)	(9,500)	1,600	1,000		
Beginning Fund Balance (Estimated)	85,836	86,205	86,205	86,205	87,805		
Ending Fund Balance (Estimated)	86,205	76,705	76,705	87,805	88,805		

INCLUSIONARY HOUSING FUND	205						
DESCRIPTION	2022-23 Actual	2023-24 Adopted Budget	2023-24 Adjusted Budget	2023-24 Estimated Actual	2024-25 Adopted Budget	\$ Inc/(Dec) Adopted vs. Adjusted Budget	% Change Adopted vs. Adjusted Budget
OPERATING REVENUE							
Intergovernmental Revenues	-0	-0	-0	-0	-0	-0.00	0.0%
Interest & Rents	187	500	500	1,000	1,000	500.00	100.0%
Capital Contributions	-0	-0	-0	-0	-0	-0.00	0.0%
Transfers In	-0	-0	-0	-0	-0	-0.00	0.0%
TOTAL REVENUE	187	500	500	1,000	1,000	500.00	100.0%
OPERATING EXPENSES							
Transfers Out	-	-	-	-	22,000	22,000	0.0%
TOTAL OPERATING EXPENSE	-	-	-	-	22,000	22,000	0.0%
NET BUDGETARY RESULT	187	500	500	1,000	(21,000)		
Addition/(Use) of Reserves	187	500	500	1,000	(21,000)		
Beginning Fund Balance (Estimated)	38,043	38,230	38,230	38,230	39,230		
Ending Fund Balance (Estimated)	38,230	38,730	38,730	39,230	18,230		

Inclusinary Housing				
Object Details				
			Worksheet	
	Worksheet	Worksheet	Unit	Worksheet
Object	Description	Quantity	Price	Total
Grand Total		1	22,000	22,000
4999 - Transfers Out				
	Affordable Housing Monitoring			
4999 - Transfers Out	(rental)	1	22,000	22,000
Total 4999 - Transfers Out		1	22,000	22,000

BUILDING PERMIT INCREMENTAL FUND 206 \$ Inc/(Dec) % Change 2023-24 2023-24 2023-24 2024-25 Adopted vs. Adopted vs. 2022-23 Adopted **Adjusted Estimated** Adopted Adjusted Adjusted DESCRIPTION **Budget** Budget Budget Budget Budget Actual Actual OPERATING REVENUE 200 Interest & Rents -646 300 300 300 500 66.7% Charges for Services -49,026 10,000 10,000 15,000 10,000 -0 0.0% 15,300 10,500 200 1.9% **TOTAL REVENUE** -49,672 10,300 10,300 OPERATING EXPENSES Conference & Training Expense -0 0.0% -0 Transfers Out 0.0% **TOTAL OPERATING EXPENSE** -0 0.0% NET BUDGETARY RESULT (49,672)10,300 10,300 15,300 10,500 Addition/(Use) of Reserves (49,672)10,300 10,500 10,300 15,300 Beginning Fund Balance (Estimated) 157,703 108,031 108,031 108,031 123,331 108,031 118,331 133,831 Ending Fund Balance (Estimated) 118,331 123,331

DOWNTOWN IMPROVEMENT DISTRICT FUND 207 % Change 2023-24 2023-24 2023-24 2024-25 \$ Inc/(Dec) 2022-23 Adopted Adjusted **Estimated** Adopted Adopted vs. Adopted vs. DESCRIPTION Actual Budget Budget Budget Adjusted Budget Adjusted Budget Actual **OPERATING REVENUE** -0 8,138 8,700 8,700 8,200 8,700 0.0% Licenses & Permits Interest & Rents -41 -0 -0 -0 0.0% -0 -0 TOTAL REVENUE 8,097 8,700 8,700 8,200 8,700 -0 0.0% OPERATING EXPENSES **Contracted Services** -0 0.0% Services & Supplies 9,900 8,700 8,700 16,000 -7,300 83.9% 83.9% TOTAL OPERATING EXPENSE 9,900 8,700 8,700 16,000 -7,300 NET BUDGETARY RESULT (1,803)(7,300)8,200 Addition/(Use) of Reserves (1,803)8,200 (7,300)Beginning Fund Balance (Estimated) 1,738 -65 8,135 -65 -65 Ending Fund Balance (Estimated) (65) (65)(65)8,135 835

GENERAL PLAN UPDATE FUND 208 \$ Inc/(Dec) % Change 2023-24 2023-24 2023-24 2024-25 Adopted vs. Adopted vs. 2022-23 Adopted Adjusted **Estimated** Adopted Adjusted Adjusted DESCRIPTION Budget Budget Budget Actual Actual **Budget** Budget OPERATING REVENUE Intergovernmental Revenues 1,158 -0 -0 -0 -0 -0 0.0% Interest & Rents 523 500 500 1,535 4,000 3,500 700.0% 10,000 79,193 10,000 4,000 110,000 100,000 1000.0% **Charges for Services** 56,786 27,600 27,600 -27,600 -100.0% Transfers In -0 **TOTAL REVENUE** 137,660 38,100 38,100 5,535 114,000 75,900 199.2% OPERATING EXPENSES **Contracted Services** 44,559 25,025 25,025 39,965 30,025 -5,000 20.0% Transfers Out 45,197 -0 0.0% **TOTAL OPERATING EXPENSE** 44,559 25,025 25,025 85,162 30,025 -5,000 20.0% NET BUDGETARY RESULT 93,101 13,075 13,075 (79,627)83,975 Addition/(Use) of Reserves 93,101 13,075 83,975 13,075 (79,627)21,511 34,985 Beginning Fund Balance (Estimated) 114,612 114,612 114,612 Ending Fund Balance (Estimated) 114,612 127,687 127,687 34,985 118,960

General Plan Update				
Object Details				
			Worksheet	
	Worksheet	Worksheet	Unit	Worksheet
Object	Description	Quantity	Price	Total
Grand Total		2	30,025	30,025
4210 - Professional Contract Services				
	Opticos contract - carryover	1	20,025	20,025
	Safety Element update	1	10,000	10,000
Total 4210 - Professional Contract Services		2	30,025	30,025

SUPPLEMENTAL LAW ENFORCEMENT SERVICES FUND 209 \$ Inc/(Dec) % Change 2023-24 2023-24 2023-24 2024-25 Adopted vs. Adopted vs. 2022-23 Adopted Adjusted **Estimated** Adopted Adjusted Adjusted DESCRIPTION Budget Budget Budget Budget Budget Actual Actual **OPERATING REVENUE** 100,000 117,371 100,000 110,000 120,000 20,000 20.0% Intergovernmental Revenues Interest & Rents -869 -0 -0 800 1,000 1,000 0.0% -0 -0 -0 -0 0.0% Transfers In -0 -0 116,502 100,000 100,000 110,800 121,000 21,000 21.0% **TOTAL REVENUE OPERATING EXPENSES** Transfers Out 100,000 100,000 100,000 100,000 120,000 -20,000 20.0% **TOTAL OPERATING EXPENSE** 100,000 100,000 100,000 100,000 120,000 -20,000 20.0% NET BUDGETARY RESULT 16,502 10,800 1,000 16,502 10,800 1,000 Addition/(Use) of Reserves 40,908 Beginning Fund Balance (Estimated) 24,406 40,908 40,908 51,708 Ending Fund Balance (Estimated) 40,908 40,908 40,908 51,708 52,708

ASSET FORFEITURES FUND 210 % Change \$ Inc/(Dec) 2023-24 2023-24 2023-24 2024-25 Adopted vs. Adopted vs. 2022-23 Adopted Adjusted **Estimated** Adopted Adjusted Adjusted DESCRIPTION Actual **Budget Budget** Actual Budget **Budget** Budget OPERATING REVENUE Interest & Rents 43 -0 -0 -0 -0 -0 0.00% -0 -0 -0 -0 Miscellaneous Revenue -0 -0 0.00% **TOTAL REVENUE** 43 -0 -0 -0 -0 -0 0.00% OPERATING EXPENSES Miscellaneous Supplies/Services -0 0.00% 0.00% **TOTAL OPERATING EXPENSE** -0 **NET BUDGETARY RESULT** 43 Addition/(Use) of Reserves 43 Beginning Fund Balance (Estimated) 2,000 2,043 2,043 2,043 2,043 2,043 Ending Fund Balance (Estimated) 2,043 2,043 2,043 2,043

TRANSPORTATION GRANT FUND 211 \$ Inc/(Dec) % Change 2023-24 2023-24 2023-24 2024-25 Adopted vs. Adopted vs. 2022-23 Adopted **Adjusted** Estimated Adopted Adjusted Adjusted DESCRIPTION Actual Budget Budget Actual Budget Budget Budget OPERATING REVENUE Interest & Rents -0 -0 -0 -0 -0 -0 0.00% -0 -0 -0 60,380 Intergovernmental Revenues - TDA3 60,380 -60,380 -100.00% Intergovernmental Revenues - Quick Strike -0 -0 476,000 476,000 -0 -476,000 -100.00% Intergovernmental Revenues - HSIP1 -0 -0 -0 312,300 312,300 0.00% -0 -0 -0 -0 -0 215,820 215,820 0.00% Intergovernmental Revenues - HSIP2 -0 -968,000 -100.00% Intergovernmental Revenues - OBAG2 -0 968,000 1,078,354 Intergovernmental Revenues - STG -0 -0 -0 -0 150,000 150,000 0.00% -0 -0 200,000 102,960 -97,040 -48.52% Intergovernmental Revenues - Dist5 97,040 -0 -0 0.00% Miscellaneous Revenue -0 -0 -0 -0 Transfer In -0 -0 -0 -0 -0 -0 0.00% TOTAL REVENUE -0 781,080 -0 1,704,380 1,711,774 -923,300 -54.17% **OPERATING EXPENSES Contracted Services** 146,822 -146,822 0.00% Transfers Out - Staff Support 3,178 -3,178 0.00% Transfers Out - Projects 1,704,380 1,711,774 631,080 1,073,300 -62.97% -62.97% **TOTAL OPERATING EXPENSE** 1,704,380 1,711,774 781,080 1,073,300 NET BUDGETARY RESULT Addition/(Use) of Reserves Beginning Fund Balance (Estimated) -0 -0 -0 -0 -0 Ending Fund Balance (Estimated)

Transporation Grant Fund				
Object Details				
			Worksheet	
	Worksheet	Worksheet	Unit	Worksheet
Object	Description	Quantity	Price	Total
Grand Total		5	781,080	781,080
4999 - Transfers Out				
211 HSIP1	0131-23.01 Bodega Ave Guardrails at city limits	1	312,300	312,300
	0132-23.02 SR 116 Enhanced Crossings at Burnett,			
211 HSIP2	Keating, Hutchins, Walker	1	215,820	215,820
	0133-23.10 Sunset Ave/Taft St Pedestrian Crossing			
211 District 5 Infrastructure	Enhancements	1	102,960	102,960
	Main Street STG Planning and Redesign Project (note:			
211 Sust Transp Planning grant	total grant \$230,178, FY24-25 \$150K)	1	146,822	146,822
	Main Street STG Planning and Redesign Project (note:			
211 Sust Transp Planning grant	total grant \$230,178, FY24-25 \$13K)	1	3,178	3,178
			-	-
Total 4999 - Transfers Out		5	781,080	781,080

PARK IMPROVEMENT FUND 212 \$ Inc/(Dec) % Change 2023-24 2023-24 2023-24 2024-25 Adopted vs. Adopted vs. Adjusted 2022-23 Adopted Adjusted . Adjusted **Estimated** Adopted DESCRIPTION Budget Budget Actual Budget Actual Budget Budget OPERATING REVENUE Intergovernmental Revenues-Prop 68 100,000 78,000 82,771 -78,000 -100.0% -0 -0 -0 0.0% Intergovernmental Revenues-SoCo Ag&OpenSpace 126,943 -0 -0 126,943 126,943 Interest & Rents -20 500 500 300 -500 -100.0% -0 Capital Contributions -0 15,000 15,000 -0 -0 -15,000 -100.0% Charges for Services -0 -0 -0 6,500 563,969 563,969 0.0% Other Financing Sources -0 -0 -0 0.0% -0 -0 -0 Transfers In (from Fund 202) -0 -0 -0 5.000 -0 -0 0.0% **TOTAL REVENUE** 99,980 142,443 93,500 94,571 690,912 597,412 638.9% **OPERATING EXPENSES** Contracted Services -0 0.0% Transfers Out 59,670 205,443 205,443 82,771 339,455 134,012 65.2% -12.5% Debt Service Payments 27,501 31,470 31,470 27,558 27,537 3,933 TOTAL OPERATING EXPENSE 366,992 130.079 54.9% 87,171 236,913 236,913 110,329 NET BUDGETARY RESULT 12,809 (94,470) (143,413) (15,758) 323,920 323,920 Addition/(Use) of Reserves 12,809 (94,470)(143,413)(15,758)Beginning Fund Balance (Estimated) 16,379 3,570 16,379 16,379 621 Ending Fund Balance (Estimated) 16,379 (78,091) (127,034) 621 324,541

Worksheet□ Description	Worksheet□ Quantity	Worksheet□ Unit□ Price	Worksheet□ Total
	3	339,455	339,455
0411-73.00 AmeriCorps Trail Extension - Park Improvement Fund	1	207,512	207,512
0411-73.00 AmeriCorps Trail Extension - Park Improvement Fund (Sonoma Co.)	1	126,943	126,943
Pay back Measure M borrowed in FY 23/24		5,000	5,000
	3	339,455	339,455
	Description 0411-73.00 AmeriCorps Trail Extension - Park Improvement Fund 0411-73.00 AmeriCorps Trail Extension - Park Improvement Fund (Sonoma Co.)	Description Quantity 3 0411-73.00 AmeriCorps Trail Extension - Park Improvement Fund 0411-73.00 AmeriCorps Trail Extension - Park Improvement Fund (Sonoma Co.) Pay back Measure M borrowed in FY 23/24	Worksheet□ Quantity Unit□ Price 3 339,455 0411-73.00 AmeriCorps Trail Extension - Park Improvement Fund 1 207,512 0411-73.00 AmeriCorps Trail Extension - Park Improvement Fund 5 1 207,512 0411-73.00 AmeriCorps Trail Extension - Park Improvement Fund (Sonoma Co.) 1 126,943 Pay back Measure M borrowed in FY 23/24 5,000

TRAFFIC IMPACT FEE FUND 213 \$ Inc/(Dec) % Change 2023-24 2023-24 2023-24 2024-25 Adopted vs. Adopted vs. Adopted 2022-23 Adjusted Estimated Adopted Adjusted Adjusted DESCRIPTION Actual Budget Budget Actual Budget Budget Budget **OPERATING REVENUE** -0 -0 -0 389,109 389,109 0.0% **Charges for Services** -0 1,800 Interest & Rents 1,934 1,800 3,500 1,800 -0 0.0% -0 **Capital Contributions** -0 -0 -0 12,214 -0 0.0% **TOTAL REVENUE** 1,934 1,800 1,800 15,714 390,909 389,109 21617.2% OPERATING EXPENSES **Contract Services** 10,000 -0 0.0% 37,838 98,256 209,830 -99,210 89.7% Transfers Out 110,620 110,620 Transfers Out Staff Support 27,622 -27,622 0.0% 114.7% **TOTAL OPERATING EXPENSE** 37,838 110,620 237,452 -126,832 110,620 108,256 NET BUDGETARY RESULT (35,904)(108,820) (108,820) (92,542)153,457 Addition/(Use) of Reserves (35,904)(108,820) (108,820) 153,457 (92,542)Beginning Fund Balance (Estimated) 211,946 176,042 176,042 176,042 83,500 Ending Fund Balance (Estimated) 176,042 67,222 83,500 236,957 67,222

Traffic Impact				
Object Details				
			Worksheet	
	Worksheet	Worksheet	Unit	Worksheet
Object	Description	Quantity	Price	Total
Grand Total		1	-	-
4999 - Transfers Out				
	Main Street Planning and Redesign Project (note: this			
	is not a CIP but in Planning project budget-local match			
4999 - Transfers Out	\$30,000)	1	19,822	19,822
	Active Transporation Plan Update (Planning project			
	budget-local share \$7,800)	1	7,800	7,800
	0133-23.02 SR116 Enhanced Crossings at Burnett,			
	Keating, Hutchins, Walker	1	103,130	103,130
	0134-24overt Lane/Zimpher Dr Crossing Improvements	1	10,000	10,000
	0135-4.02 Sunset/Johnson St Pedestrian Crossing			
	Enhancements	1	46,700	46,700
	0113-16.00 Bodega Ave. Bicycle Connection Ragle Rd.			
4999 - Transfers Out	to Atascadero Creek	1	50,000	50,000
Total 4999 - Transfers Out			237,452	237,452

UNDERGROUND UTILITIES FEE	FUND 214						
UNDERGROUND UTILITIES FEE	FUND 214						
DESCRIPTION	2022-23 Actual	2023-24 Adopted Budget	2023-24 Adjusted Budget	2023-24 Estimated Actual	2024-25 Adopted Budget	\$ Inc/(Dec) Adopted vs. Adjusted Budget	% Change Adopted vs. Adjusted Budget
OPERATING REVENUE							
Interest & Rents	1,177	1,500	1,500	4,500	4,500	3,000	200.0%
Charges for Services	-0	-0	-0	-0	-0	-0	0.0%
TOTAL REVENUE	1,177	1,500	1,500	4,500	4,500	3,000	200.0%
OPERATING EXPENSES							
Transfer Out	-	-	-	855	-	-0	0.0%
TOTAL OPERATING EXPENSE	-	-	-	855	-	-0	0.0%
NET BUDGETARY RESULT	1,177	1,500	1,500	3,645	4,500		
Addition/(Use) of Reserves	1,177	1,500	1,500	3,645	4,500		
Beginning Fund Balance (Estimated)	239,641	240,818	240,818	240,818	244,463		
Ending Fund Balance (Estimated)	240,818	242,318	242,318	244,463	248,963		

COMMUNITY DEVELOPMENT BLOCK GRANT - ADA FUND 216 % Change \$ Inc/(Dec) 2023-24 2023-24 2023-24 2024-25 Adopted vs. Adopted vs. 2022-23 Adjusted **Estimated** Adopted Adjusted **Adopted Adjusted** DESCRIPTION **Budget Budget Budget** Budget Budget Actual Actual OPERATING REVENUE Intergovernmental Revenues 203,500 203,500 153,215 45,000 -158,500 -77.9% Interest & Rents 462 -0 -0 1,500 -0 -0 0.0% Miscellaneous Revenue -0 -0 -0 -0 -0 0.0% -0 -0 0.0% Transfers In -0 -0 -0 -0 462 **TOTAL REVENUE** 203,500 203,500 154,715 45,000 -158,500 -77.9% OPERATING EXPENSES **Contracted Services** 5,000 -5,000 0.0% Transfers Out - Staff Support 27,289 203,500 40,000 163,500 -80.3% 203,500 153,215 **TOTAL OPERATING EXPENSE** 27,289 203,500 203,500 153,215 45,000 158,500 -77.9% 1,500 NET BUDGETARY RESULT (26,827)Addition/(Use) of Reserves (26,827)1,500

101,669

74,842

74,842

74,842

74,842

74,842

74,842

76,342

76,342

76,342

Beginning Fund Balance (Estimated)

Ending Fund Balance (Estimated)

Community Development Block G	rant- ADA			
Object Details				
			Worksheet	
	Worksheet	Worksheet	Unit	Worksheet
Object	Description	Quantity	Price	Total
Grand Total		2	40,000	40,000
4999 - Transfers Out				
	0214-20.07 City Hall ADA Upgrades	1	40,000	40,000
	0214-20.07 City Hall ADA Upgrades	1	5,000	5,000
Total 4999 - Transfers Out		3	45,000	45,000

DOAD MAINTENANCE & DELIAR	(CD1) ELIND 21	7					
ROAD MAINTENANCE & REHAB	(3B1) FUND 21	./					
DESCRIPTION	2022-23 Actual	2023-24 Adopted Budget	2023-24 Adjusted Budget	2023-24 Estimated Actual	2024-25 Adopted Budget	\$ Inc/(Dec) Adopted vs. Adjusted Budget	% Change Adopted vs. Adjusted Budget
OPERATING REVENUE							
User Taxes	180,447	185,900	185,900	182,460	194,800	8,900	4.8%
Intergovernmental Revenues	-0	-0	-0	-0	-0	-0	0.0%
Interest & Rents	2,967	-0	-0	3,000	5,000	5,000	0.0%
TOTAL REVENUE	183,414	185,900	185,900	185,460	199,800	13,900	7.5%
OPERATING EXPENSES							
Contracted Services	-	-	-	-	-	-0	0.0%
Transfers Out	298,120	160,680	160,680	30,566	61,700	98,980	-61.6%
TOTAL OPERATING EXPENSE	298,120	160,680	160,680	30,566	61,700	98,980	-61.6%
NET BUDGETARY RESULT	(114,706)	25,220	25,220	154,894	138,100		
Addition/(Use) of Reserves	(114,706)	25,220	25,220	154,894	138,100		
Beginning Fund Balance (Estimated)	268,540	153,834	153,834	153,834	308,728		
Ending Fund Balance (Estimated)	153,834	179,054	179,054	308,728	446,828		

Road Maintenance SB1				
Object Details				
			Worksheet	
	Worksheet	Worksheet	Unit	Worksheet
Object	Description	Quantity	Price	Total
Grand Total		3	61,700	61,700
4999 - Transfers Out				
	0131-23.01 NEW: Bodega Ave. Guardrails at City Limits	1	56,700	56,700
	1000-19.01 SR 116 Curb Ramps and Crosswalk Safety Improvements at			
	Bodega/Florence & Bodega/Robinson	1	5,000	5,000
Total 4999 - Transfers Out		4	61,700	61,700

GENERAL GOVERNMENTAL FA	CILITIES FEE	FUND 219					
DESCRIPTION	2022-23 Actual	2023-24 Adopted Budget	2023-24 Adjusted Budget	2023-24 Estimated Actual	2024-25 Adopted Budget	\$ Inc/(Dec) Adopted vs. Adjusted Budget	% Change Adopted vs. Adjusted Budget
OPERATING REVENUE							
Interest & Rents	-16	-0	-0	100	-0	-0.00	0.0%
Charges for Services	-0	-0	-0	-0	150,850	150,850	0.0%
TOTAL REVENUE	-16	-0	-0	100	150,850	150,850	0.0%
OPERATING EXPENSES							
Transfer Out	-	_	-	-	-	-	0.0%
TOTAL OPERATING EXPENSE	-	-	-	-	-	-	0.0%
NET BUDGETARY RESULT	(16)	-	-	100	150,850	150,850	0.0%
Addition/(Use) of Reserves	(16)	-	-	100	150,850		
Beginning Fund Balance (Estimated)	2,988	2,972	2,972	2,972	3,072		
Ending Fund Balance (Estimated)	2,972	2,972	2,972	3,072	153,922		

FIRE FACILITIES FEE FUND 22	0						
DESCRIPTION	2022-23 Actual	2023-24 Adopted Budget	2023-24 Adjusted Budget	2023-24 Estimated Actual	2024-25 Adopted Budget	\$ Inc/(Dec) Adopted vs. Adjusted Budget	% Change Adopted vs. Adjusted Budget
OPERATING REVENUE							
Interest & Rents	-5	-0	-0	100	100	100.00	0.0%
Charges for Services	-0	-0	-0	1,000	40,000	40,000	0.0%
TOTAL REVENUE	-5	-0	-0	1,100	40,100	40,100	0.0%
OPERATING EXPENSES							
Transfer Out	-	-	-	-	-	-	0.0%
TOTAL OPERATING EXPENSE	-	-	-	-	-	-	0.0%
NET BUDGETARY RESULT	(5)	-	-	1,100	40,100	40,100	0.0%
Addition/(Use) of Reserves	(5)	-	-	1,100	40,100		
Beginning Fund Balance (Estimated)	990	985	985	985	2,085		
Ending Fund Balance (Estimated)	985	985	985	2,085	42,185		

STORMWATER FACILITIES FEE FUND 221 % Change \$ Inc/(Dec) 2024-25 2023-24 2023-24 2023-24 Adopted vs. Adopted vs. 2022-23 Adopted Adjusted **Estimated** Adopted **Adjusted** Adjusted DESCRIPTION Actual **Budget Budget** Actual **Budget Budget** Budget **OPERATING REVENUE** Interest & Rents -24 -0 -0 500 1,000 1,000.00 0.0% 873 -0 -0 144,000 0.0% Charges for Services 8,700 144,000 **TOTAL REVENUE** 849 -0 -0 9,200 145,000 145,000 0.0% OPERATING EXPENSES Transfer Out 0.0% **TOTAL OPERATING EXPENSE** 0.0% NET BUDGETARY RESULT 849 9,200 145,000 145,000 0.0% Addition/(Use) of Reserves 849 145,000 9,200 Beginning Fund Balance (Estimated) 5,486 6,335 6,335 6,335 15,535 Ending Fund Balance (Estimated) 6,335 6,335 6,335 15,535 160,535

HUMAN SERVICES & COMMUNITY FUND 233 % Change 2023-24 2023-24 2023-24 2024-25 \$ Inc/(Dec) Adopted vs. 2022-23 Adopted Adjusted Estimated Adopted Adopted vs. Adjusted DESCRIPTION Actual Budget Budget Actual Budget Adjusted Budget Budget OPERATING REVENUE 27 100.00 100.0% Interest & Rents 100 100 200 200 -0 -0 0.0% Charges for Services -0 -0 -0 -0.00 785 800 800 800 800 -0.00 0.0% Miscellaneous Revenue **TOTAL REVENUE** 812 900 900 1,000 1,000 100.00 11.1% OPERATING EXPENSES **Contracted Services** 0.0% 0.0% **TOTAL OPERATING EXPENSE** NET BUDGETARY RESULT 812 900 900 1,000 1,000

812

9,237

10,049

900

10,049

10,949

900

10,049

10,949

1,000

10,049

11,049

1,000

11,049

12,049

Addition/(Use) of Reserves

Beginning Fund Balance (Estimated)

Ending Fund Balance (Estimated)

MATERIAL SECTIONS	D 240						
WELLNESS/MENTAL HEALTH FUN	D 240						
DESCRIPTION	2022-23 Actual	2023-24 Adopted Budget	2023-24 Adjusted Budget	2023-24 Estimated Actual	2024-25 Adopted Budget	\$ Inc/(Dec) Adopted vs. Adjusted Budget	% Change Adopted vs. Adjusted Budget
OPERATING REVENUE							
Intergovernmental Revenues	15,000	-0	-0	2,900	-0	-0	0.0%
Interest Income	-474	-0	-0	775	-0	-0	0.0%
TOTAL REVENUE	14,526	-0	-0	3,675	-0	-0	0.0%
OPERATING EXPENSES							
Contracted Services	-	-	-	-	-	-0	0.0%
Services & Supplies	-	7,500	7,500	-	-	7,500	-100.0%
Conference & Training Expense	-	-	-	-	-	-0	0.0%
TOTAL OPERATING EXPENSE	-	7,500	7,500	-	-	7,500	-100.0%
NET BUDGETARY RESULT	14,526	(7,500)	(7,500)	3,675	-	-7,500	-100.0%
Addition/(Use) of Reserves	14,526	(7,500)	(7,500)	3,675	-		
Beginning Fund Balance (Estimated)	-0	14,526	14,526	14,526	18,201		
Ending Fund Balance (Estimated)	14,526	7,026	7,026	18,201	18,201		

SUPPLEMENTAL PLANNING GRANT FUND 247 \$ Inc/(Dec) % Change 2023-24 2023-24 2023-24 2024-25 Adopted vs. Adopted vs. 2022-23 Adopted **Adjusted Estimated** Adopted Adjusted Adjusted DESCRIPTION Actual Budget Budget Actual Budget Budget Budget OPERATING REVENUE Intergovernmental Revenues 20,000 92,600 92,600 65,000 250,000 157,400 170.0% Transfers In -0 -0 -0 -0 -0 -0 0.0% 20,000 92,600 65,000 250,000 157,400 170.0% **TOTAL REVENUE** 92,600 **OPERATING EXPENSES Contracted Services** 140,811 65,000 65,000 65,000 210,000 -145,000 223.1% Transfers Out 56,786 27,600 27,600 40,000 -12,400 44.9% 197,597 92,600 92,600 65,000 250,000 -157,400 170.0% TOTAL OPERATING EXPENSE NET BUDGETARY RESULT (177,597) Addition/(Use) of Reserves (177,597)Beginning Fund Balance (Estimated) -0 -177,597 -177,597 -177,597 -177,597 Ending Fund Balance (Estimated) (177,597) (177,597)(177,597)(177,597)(177,597)

Supplemental Planning Grant Fund					
Object Details					
				NAV. I d	
				Worksheet	
	Worksheet	Worksheet		Unit	Worksheet
Object	Description	Quantity		Price	Total
Grand Total			1	210,000	210,000
4210 - Professional Contract Services					
	Land Use study		1	210,000	210,000
4210 - Professional Contract Services			1	210,000	210,000
1000 7 6 0	DDA CLUITTI III			10.000	40.000
4999 - Transfers Out	PDA Staff Time		1	40,000	40,000
Total 4999 - Transfers Out			1	40,000	40,000
Housing Element Update & VMT					

MEASURE H - FIRE SERVICES FL	JND 248						
DESCRIPTION	2022-23 Actual	2023-24 Adopted Budget	2023-24 Adjusted Budget	2023-24 Estimated Actual	2024-25 Adopted Budget	\$ Inc/(Dec) Adopted vs. Adjusted Budget	% Change Adopted vs. Adjusted Budget
OPERATING REVENUE							
Intergovernmental Revenues	-0	-0	-0	-0	600,000	600,000	0.0%
Transfers In	-0	-0	-0	-0	-0	-0	0.0%
TOTAL REVENUE	-0	-0	-0	-0	600,000	600,000	0.0%
OPERATING EXPENSES							
Contracted Services	-	-	-	-	60,000	-60,000	0.0%
Transfers Out	-	-	-	-	238,051	-238,051	0.0%
TOTAL OPERATING EXPENSE	-	-	-	-	298,051	-298,051	0.0%
NET BUDGETARY RESULT	-	-	-	-	301,949		
Addition/(Use) of Reserves	-	-	-	- -	301,949		
Beginning Fund Balance (Estimated)	-0	-0	-0	-0	-0		
Ending Fund Balance (Estimated)	_	-	-	-	301,949		

INSURNACE FUND - FUND 601



DESCRIPTION	2022-23 Actual	2023-24 Adopted Budget	2023-24 Adjusted Budget	2023-24 Estimated Actual	2024-25 Adopted Budget	\$ Inc/(Dec) Adopted vs. Adjusted Budget	% Change Adopted vs. Adjusted Budget
OPERATING REVENUE							
G & A Allocation	1,076,015	1,308,530	1,308,530	1,308,530	1,243,750	-64,780	-5.0%
TOTAL REVENUE	1,076,015	1,308,530	1,308,530	1,308,530	1,243,750	-64,780	-5.0%
OPERATING EXPENSES							
Insurance Premium	1,076,015	1,308,530	1,308,530	1,308,530	1,243,750	-64,780	-5.0%
Contracted Services	-	-	-	-	-	-0	0.0%
TOTAL OPERATING EXPENSE	1,076,015	1,308,530	1,308,530	1,308,530	1,243,750	-64,780	-5.0%
NET BUDGETARY RESULT	-	-	-	-	-		
Addition/(Use) of Reserves	-	-	-	-	-		
Beginning Fund Balance (Estimated)	1,051	1,051	1,051	1,051	1,051		
Ending Fund Balance (Estimated)	1,051	1,051	1,051	1,051	1,051		

Insurance Fund							
Budget Expenditures							
Detail - Workers' Compensation Insu	rance						
Account Number	2022-23 Actual	2023-24 Adopted Budget	2023-24 Adjusted Budget	2023-24 Estimated Actual	2024-25 Adopted Budget	\$ Inc/(Dec) Adopted vs. Adjusted Budget	% Change Adopted vs. Adjusted Budget
3997 - Allocated Wrkrs Comp Insurance	(401,746)	(556,320)	(556,320)	(556,320)	(525,100)	31,220	5.6%
4190 - Worker's Compensation Premium	399,465	551,320	551,320	551,320	503,000	(48,320)	-8.8%
4191 - Worker's Compensation Deductible	2,281	5,000	5,000	5,000	22,100	17,100	342.0%
TOTAL	-	-	-	-	-	-	0.0%
Detail - Liability Insurance							
3996 - Allocated Liability Insurance	(674,269)	(752,210)	(752,210)	(752,210)	(718,650)	33,560	4.5%
4192 - Liability Premium	493,164	514,510	514,510	514,510	467,000	(47,510)	-9.2%
4193 - Liability Deductible	6,988	10,000	10,000	10,000	23,500	13,500	135.0%
4194 - Environmental Pollution Ins	1,141	1,800	1,800	1,800	1,900	100	5.6%
4195 - Cyber Risk & Safety Services	54,018	15,000	15,000	15,000	12,000	(3,000)	-20.0%
4196 - Property Premium	109,771	201,400	201,400	201,400	143,750	(57,650)	-28.6%
4197 - Vehicle Insurance	-	-	-	-	-	-	0.0%
4198 - Earthquake & Flood	9,187	9,500	9,500	9,500	70,500	61,000	642.1%
4199 - Boiler & Machinery Ins	-	-	-	-		-	0.0%
TOTAL	0	_		-	_	-	0.0%

WATER/WASTEWATER ENTERPRISE FUNDS

Mission Statement

The Public Works and Engineering Departments are committed to safeguarding the health and wellbeing of our community by delivering exceptionally safe and sustainable water and wastewater services. Providing clean, reliable drinking water and efficient wastewater management is our top priority while implementing innovative economic solutions and environmentally responsible practices.

Major Accomplishments in 2023-24:

- ✓ Maintained regulatory compliance with water, sewer, storm water, and air quality standards
- ✓ Maintained City facilities, generators, and mechanical equipment per long term maintenance plan.
- ✓ Maintained Cal/OSHA regulatory compliance safety and training policies program
- ✓ Implemented sewer system televising inspection and maintenance plan
- ✓ Supported development of new rates to improve the physical and financial conditions of the water and sewer systems.

Goals and Objectives for 2024-25:

- ❖ Protect the health and welfare of the community by ensuring continuous uninterrupted operation of the water and wastewater distribution systems
- ❖ Provide economical maintenance, repair, and replacement of the water and wastewater transmission systems and infrastructure
- * Continue regulatory compliance with water, sewer, storm water, and air quality standards



WATER OPERATING FUND FINANCIAL REPORTING

TOR		IIIVANCIAI	. REPORTING	J			
Description	2022-23 Actual	2023-24 Adopted Budget	2023-24 Adjusted Budget	2023-24 Estimated Actual	2024-25 Adopted Budget	\$ Inc/(Dec) Adopted vs Adjusted Budget	% Change Adopted vs Adjusted Budget
OPERATING REVENUE							
3600 - Usage Charges	2,198,807	2,300,000	2,300,000	2,300,000	3,189,700	889,700	38.7%
3300 - Interest Income	67,805	100,000	100,000	90,000	75,000	(25,000)	-25.0%
3601 - Construction Hydrant	200	-0	-0	-0	2,160	2,160	0.0%
3603 - Backflow Inspections	133	150	150	-0	650	500	333.3%
3604 - New Service Fee	16,457	8,500	8,500	8,500	36,600	28,100	330.6%
3605 - Water Meter Sales	1,845	2,000	2,000	200	8,600	6,600	330.0%
3606 - Penalties	7,667	3,500	3,500	17,000	15,000	11,500	328.6%
3607 - Other Charges	-0	-0	-0	500	2,145	2,145	0.0%
3804 - Insurance Claims	60,185	-0	-0	-0	-0	-	0.0%
3805 - Miscellaneous Income	43,364	500	500	43,000	43,000	42,500	8500.0%
	2 225 152	2 444 572	2 44 4 522	2 472 222	2 2-2 2	0.00.000	20 70/
TOTAL REVENUE	2,396,463	2,414,650	2,414,650	2,459,200	3,372,855	958,205	39.7%
OPERATING EXPENDITURE	200 207	224.027	224.027	222 227	257.077	22.110	6.004
Salaries & Wages	286,807	334,837	334,837	329,937	357,977	23,140	6.9%
Benefits	143,383	133,610	133,610	130,375	223,277	89,667	67.1%
Contracted Services	275,989	390,475	390,475	369,500	255,820	(134,655)	-34.5%
Services & Supplies	180,048	176,950	176,950	147,700	183,350	6,400	3.6%
Special Programs	12,356	24,200	24,200	25,500	22,200	(2,000)	-8.3%
Equipment (under \$10K)	2,055	3,000	3,000	-	-	(3,000)	-100.0%
Vehicle Expense	-	6,000	6,000	11,000	10,000	4,000	66.7%
Conference & Training Expense	2,329	7,200	7,200	5,000	5,000	(2,200)	-30.6%
Utilities	196,877	296,300	296,300	215,000	247,250	(49,050)	-16.6%
Telecommunications	5,237	8,000	8,000	7,000	7,350	(650)	-8.1%
Bad Debt Expense	8,328	-	-	10,000	10,000	10,000	0.0%
Allocated Insurance	82,414	87,949	87,949	87,949	79,530	(8,419)	-9.6%
Capital Outlay	31,760	46,500	46,500	46,500	27,750	(18,750)	-40.3%
Debt Service Payments	351,271	357,298	357,298	380,704	318,656	(38,642)	-10.8%
Cost Allocation Plan	1,199,387	1,363,096	1,363,096	1,294,700	852,863	(510,233)	-37.4%
Transfers Out	373,129	633,000	633,000	530,000	120,000	(513,000)	-81.0%
TOTAL EXPENDITURES	3,151,370	3,868,415	3,868,415	3,590,865	2,721,023	(1,147,392)	-29.7%
Net Surplus/(Deficit)	(754,907)	(1,453,765)	(1,453,765)	(1,131,665)	651,832		
Beginning Working Capital Balance	1,980,762	1,225,855	1,225,855	1,225,855	94,190		
Ending Working Capital Balance	1,225,855	(227,910)	(227,910)	94,190	746,022		
RESERVE	F	0.5-1-1	007.101	00===	000.00		
Policy Reserve Level (25%) Actual Reserve Level	787,842	967,104 -5.9%	967,104 -5.9%	897,716	680,256		
Actual Reserve Level	38.9%	-5.9%	-5.9%	2.6%	27.4%		

Detail - Water Fund Budget Expenditures



		Budget Exp	enditures				PIZZEORHU
Description	2022-23 Actual	2023-24 Adopted Budget	2023-24 Adjusted Budget	2023-24 Estimated Actual	2024-25 Adopted Budget	\$ Inc/(Dec) Adopted vs Adjusted Budget	% Change Adopted vs Adjusted Budget
Salaries & Wages							
4010 - Salaries - Full Time	244,384	291,737	291,737	291,737	327,277	35,540	12.2%
4011 - Salaries - Part Time	-	-	-	-	-	-	0.0%
4012 - Overtime	16,792	22,400	22,400	21,000	21,000	(1,400)	-6.3%
4013 - Standby/Shift	10,258	13,200	13,200	9,700	9,700	(3,500)	-26.5%
4017 - Salaries - COVID-19	2,373	-	-	_	-	-	0.0%
4023 - One Time Payment	13,000	7,500	7,500	7,500	-	(7,500)	-100.0%
Total Salaries & Wages	286,807	334,837	334,837	329,937	357,977	23,140	6.9%
Benefits							
4100 - Employee Benefits	293	_		_	_		0.0%
4101 - Health in Lieu	4,137	4,837	4,837	1,600	_	(4,837)	-100.0%
4102 - Uniform Allowance	2,300	2,750	2,750	2,750	3,500	750	27.3%
4105 - Medicare & Fica	4,237	4,230	4,230	4,230	4,746	516	12.2%
4110 - CalPERS Employer Rate	78,156	61,283	61,283	61,283	32,099	(29,184)	-47.6%
4111 - CalPERS UAL Cost	-	-	-	·	60,770	60,770	0.0%
4130 - Health Insurance	44,680	49,079	49,079	49,079	106,027	56,948	116.0%
4150 - Dental Insurance	7,442	7,763	7,763	7,763	10,840	3,077	39.6%
4151 - Vision Insurance	811	855	855	855	1,136	281	32.9%
4181 - Long Term Disability Insurance	741	1,381	1,381	1,383	2,684	1,303	94.4%
4182 - Short Term Disability Insurance	298	388	388	388	431	43	11.1%
4183 - EAP (Employee Asst Prog)	85	315	315	315	315	-	0.0%
4184 - Life Insurance	202	729	729	729	729	-	0.0%
Total Benefits	143,383	133,610	133,610	130,375	223,277	89,667	67.1%
Contracted Services							
4210 - Professional Contract Services	264,116	390,475	390,475	357,000	243,320	(147,155)	-37.7%
4211 - Banking Fees	11,873	-	-	12,500	12,500	12,500	0.0%
Total Contracted Services	275,989	390,475	390,475	369,500	255,820	(134,655)	-34.5%
Services & Supplies							
4301 - Bad Debt Expense	8,328		-	10,000	10,000	10,000	0.0%
4310 - Office Supplies	470.054	1,500	1,500	1,500	1,500	-	0.0%
4330 - Misc Supplies & Services	179,051 998	173,800	173,800	145,000	180,650	6,850	3.9%
4332 - Janitorial & Safety Supplies 4340 - Postage & Printing	998	1,400 250	1,400 250	1,200	1,200	(200) (250)	-14.3% -100.0%
4351 - Computer Equip (under \$10 K)	_	3,000	3,000			(3,000)	-100.0%
4361 - Meter Replacement Program	762	7,500	7,500	7,000	7,500	(3,000)	0.0%
4365 - Fire Hydrant Replacement Program	8,431	9,500	9,500	13,300	9,500	-	0.0%
4366 - Backflow Prevention Program	3,163	7,200	7,200	5,200	5,200	(2,000)	-27.8%
4370 - Equipment(under \$10K)	2,055	-	-	·	, -	-	0.0%
4380 - Vehicle Maintenance	-	6,000	6,000	11,000	10,000	4,000	66.7%
Total Services & Supplies	202,786	210,150	210,150	194,200	225,550	15,400	7.3%
Conference & Training Expense	000	4.400	4.400	2.000	2 000	(4.400)	26.00/
4510 - Conference & Training	889	4,100	4,100	3,000	3,000	(1,100)	-26.8%
4515 - Meetings & Travel Total Conference & Training Expense	1,441 2,329	3,100 7,200	3,100 7,200	2,000 5,000	2,000 5,000	(1,100) (2,200)	-35.5% - 30.6%
rotal conference & framing expense	2,329	1,200	7,200	5,000	5,000	(2,200)	-30.6%
Utilities							
4710 - Utilities - Gas & Electric	196,877	296,300	296,300	215,000	247,250	(49,050)	-16.6%
4750 - Telecommunications	5,237	8,000	8,000	7,000	7,350	(650)	-8.1%
Total Utilities	202,114	304,300	304,300	222,000	254,600	(49,700)	-16.3%
Allocated Insurance Otheres							
4996 - Allocated Liability Insurance	61,263	59,560	59,560	59,560	51,825	(7,735)	-13.0%
4997 - Allocated Wrkrs Comp Insurance	21,151	28,389	28,389	28,389	27,705	(684)	-2.4%
4998- Cost Allocation Plan (CAP)	1,199,387	1,363,096	1,363,096	1,294,700	852,863	(510,233)	-37.4%
4999 - Transfers Out	373,129	633,000	633,000	551,000	120,000	(513,000)	-81.0%
5100 - Capital Outlay	31,760	46,500	46,500	46,500	27,750	(18,750)	-40.3%
Total Allocated Insurance Others	1,686,690	2,130,545	2,130,545	1,980,149	1,080,143	(1,050,402)	-49.3%
Pale Carrier							
Debt Service	200 525	200 225	200 225	224.225	266 175	/ac == · ·	
6100 - Principal	308,695	300,028	300,028	324,088	266,477	(33,551)	-11.2%
6200 - Interest	42,576	57,270	57,270	56,616	52,179	(5,091)	-8.9%
Total Debt Service	351,271	357,298	357,298	380,704	318,656	(38,642)	-10.8%
TOTAL	3,151,370	3,868,415	3,868,415	3,611,865	2,721,023	(1,147,392)	-29.7%

Water Fund					
Object Details					
		Worksheet			
	Worksheet	Unit	Worksheet	Worl	sheet
Object	Description	Price	Quantity	Tota	
Grand Total		451720	23	\$	632,370
4210 - Professional Contract Services					
4210 - Professional Contract Services	Asset Management Softwear Maintenance Contract	3,050	1	\$	3,050
	Groundwater Sustainability Agency Participation Annual Fees				
4210 - Professional Contract Services	(GSA)	57,330	1	\$	57,330
4210 - Professional Contract Services	LSL Field Inventory Audit Compliance Reporting	35,000	1	\$	35,000
4210 - Professional Contract Services	Portable Generator Service and Testing	2,520	1	\$	2,520
4210 - Professional Contract Services	Reservoir Cathotic Protection Inspections	5,600	1	\$	5,600
4210 - Professional Contract Services	Reservoir Cathotic Protection Repairs	4,500	1	\$	4,500
4210 - Professional Contract Services	Reservoir Tree Maintenance and Replacement	8,000	1	\$	8,000
4210 - Professional Contract Services	Solar Array Inspections, Maintenance and Replacement	3,500	1	\$	3,500
4210 - Professional Contract Services	Water Facilities Repairs and Maintenance	15,500	1	\$	15,500
4210 - Professional Contract Services	Water System Engineering Services	10,000	1	\$	10,000
4210 - Professional Contract Services	Water System Leak Detection Surveys	4,500	1	\$	4,500
4210 - Professional Contract Services	Water Well Level Monitoring	8,820	1	\$	8,820
4210 - Professional Contract Services	Well 7 Filter Media Replacement	85,000	1	\$	85,000
Total 4210 - Professional Contract Services		243,320	13	\$	243,320
4330 - Misc Supplies & Services					
4330 - Misc Supplies & Services	California Environmental Reporting System (CERS) Fees	1,300	1	\$	1,300
			_		4 200
4330 - Misc Supplies & Services	Certified Unified Program Agencies (CUPS) Reporting Fees	1,300		\$	1,300
4330 - Misc Supplies & Services	Consumer Confidence Annual Report Printing	750		\$	750
4330 - Misc Supplies & Services	OSHA Safety Compliance Supplies	4,200	1	\$	4,200
4330 - Misc Supplies & Services	State Water Resources Control Board Regulation Oversight	19,900	1	\$	19,900
4330 - Misc Supplies & Services	Water System Infrastructure Maintenance and Repairs	42,900	1	\$	42,900
4330 - Misc Supplies & Services	Water System Regulatory Water Quality Testing	96,800	1	\$	96,800
4330 - Misc Supplies & Services	Utility Billing Mailout	13,500	1	\$	13,500
Total 4330 - Misc Supplies & Services		180,650	8	\$	180,650
5100 - Capital Outlay					
5100 - Capital Outlay	Well 4 Pump Motor Variable Speed Drive Replacement	18,500	1	\$	18,500
5100 - Capital Outlay	Well 7 CO2 Injection System Replacement	9,250		\$	9,250
Total 5100 - Capital Outlay	,,,,,,,,,,,,,,,,,,,,,,,,,,,,,,,,,,,,,,,	27,750		Ś	27,750



WASTEWATER OPERATING FUND FINANCIAL REPORTING

Description	2022-23 Actual	2023-24 Adopted Budget	2023-24 Adjusted Budget	2023-24 Estimated Actual	2024-25 Adopted Budget	\$ Inc/(Dec) Adopted vs Adjusted Budget	% Change Adopted vs Adjusted Budget
OPERATING REVENUE							
3610 - Wastewater Service Charge	2,915,853	3,100,000	3,100,000	3,100,000	4,647,523	1,547,523	49.9%
3300 - Interest Income	45,617	5,500	5,500	7,500	-0	(5,500)	-100.0%
3606 - Penalties	8,545	2,500	2,500	15,000	2,500	-	0.0%
3804 - Insurance Claims	47,136	-0	-0	-0	8,729	8,729	0.0%
3805 - Miscellaneous Income	899	1,000	1,000	100	1,000	-	0.0%
3999 - Transfers In	-0	-0	-0	1,100,000	-0	-	0.0%
TOTAL REVENUE	2 049 050	2 400 000	2 400 000	4 222 600	4 650 752	4 550 752	49.9%
OPERATING EXPENDITURE	3,018,050	3,109,000	3,109,000	4,222,600	4,659,752	1,550,752	49.9%
Salaries & Wages	259,143	290,287	290,287	287,727	306,893	16,606	5.7%
Benefits	138,882	131,241	131,241	130,312	194,998	63,757	48.6%
Contracted Services	121,014	248,475	248,475	137,500	105,550	(142,925)	-57.5%
Subregional Cost	1,737,404	1,952,850	1,952,850	1,952,850	2,118,435	165,585	8.5%
Services & Supplies	72,775	135,000	135,000	76,000	97,200	(37,800)	-28.0%
Special Programs	419	1.000	1,000	70,000	1,000	(37,800)	0.0%
Equipment (under \$10K)	1,938	1,000	1,000	_	1,000		0.0%
Vehicle Expense	1,538	3,000	3,000	9,000	10,000	7,000	233.3%
Conference & Training Expense	4,658	10,500	10,500	10,200	8,000	(2,500)	-23.8%
Utilities	58,723	65,250	65,250	55,000	78,852	13,602	20.8%
Telecommunications	1,954	3,500	3,500	2,400	2,500	(1,000)	-28.6%
Bad Debt Expense	11,778	-	-	10,000	10,000	10,000	0.0%
Allocated Insurance	61,761	66,176	66,176	66,176	55,735	(10,441)	-15.8%
Capital Outlay	32,205	46,500	46,500	46,500	-	(46,500)	-100.0%
Debt Service Payments	179,117	203,434	203,434	178,655	178,656	(24,778)	-12.2%
Cost Allocation Plan	990,306	1,113,046	1,113,046	1,063,767	908,934	(204,112)	-18.3%
Transfers Out	112,641	606,000	606,000	542,000	32,000	(574,000)	-94.7%
TOTAL EXPENDITURES	3,784,720	4,876,260	4,876,260	4,568,087	4,108,753	(767,507)	-15.7%
Net Surplus/(Deficit)	(766,670)	(1,767,260)	(1,767,260)	(345,487)	550,999		
Beginning Working Capital Balance	1,159,338	392,668	392,668	392,668	47,181		
Ending Working Capital Balance	392,668	(1,374,592)	(1,374,592)	47,181	598,180		
DECEDIAL CONTRACTOR OF THE PROPERTY OF THE PRO							
RESERVE	040 400	4 040 005	4 040 00=	4.440.000	4.007.400		
Policy Reserve Level (25%)	946,180	1,219,065	1,219,065	1,142,022	1,027,188		
Actual Reserve Level	10.4%	-28.2%	-28.2%	1.0%	14.6%		

Detail - Wastewater Fund Budget Expenditures



		Buaget Ex	kpenditures			PIPORIL		
Description	2022-23 Actual	2023-24 Adopted Budget	2023-24 Adjusted Budget	2023-24 Estimated Actual	2024-25 Adopted Budget	\$ Inc/(Dec) Adopted vs Adjusted Budget	% Change Adopted vs Adjusted Budget	
Salaries & Wages								
4010 - Salaries - Full Time	223,188	256,362	256,362	256,362	280,793	24,431	9.5%	
4012 - Overtime	13,548	16,800	16,800	15,540	16,300	(500)	-3.0%	
4013 - Standby/Shift	8,758	10,800	10,800	9,500	9,800	(1,000)	-9.3%	
4017 - Salaries - COVID-19	1,999	-	-	-	-	-	0.0%	
4023 - One Time Payment	11,650	6,325	6,325	6,325	205 002	(6,325)	-100.0%	
Total Salaries & Wages	259,143	290,287	290,287	287,727	306,893	16,606	5.7%	
Benefits								
4100 - Employee Benefits	439	_	_	_	_	_	0.0%	
4101 - Health in Lieu	2,846	3,204	3,204	2,276	-	(3,204)	-100.0%	
4102 - Uniform Allowance	2,030	2,280	2,280	2,280	3,050	770	33.8%	
4105 - Medicare & Fica	3,824	3,717	3,717	3,717	4,071	354	9.5%	
4110 - CalPERS Employer Rate	77,061	62,675	62,675	62,675	28,289	(34,386)	-54.9%	
4111 - CalPERS UAL Cost	-	-	-	-	53,400	53,400	0.0%	
4130 - Health Insurance	44,094	49,079	49,079	49,079	91,736	42,657	86.9%	
4150 - Dental Insurance	6,663	6,908	6,908	6,908	9,373	2,465	35.7%	
4151 - Vision Insurance	727	761	761	761	977	216	28.4%	
4181 - Long Term Disability Insurance	672	1,228	1,228	1,228	2,684	1,456	118.6%	
4182 - Short Term Disability Insurance	268	344	344	344	374	30	8.8%	
4183 - EAP (Employee Asst Prog)	76	315	315	315	315	-	0.0%	
4184 - Life Insurance	182	729	729	729	729		0.0%	
Total Benefits	138,882	131,241	131,241	130,312	194,998	63,757	48.6%	
Contracted Services								
4210 - Professional Contract Services	109,141	248,475	248,475	125,000	105,550	(142,925)	-57.5%	
4210 - Professional Contract Services 4210 - Subregional Cost	1,737,404	1,952,850	1,952,850	1,952,850	2,118,435	165,585	8.5%	
4211 - Banking Fees	11,873	1,552,650	1,552,650	12,500	12,500	12,500	0.0%	
Total Contracted Services	1,858,418	2,201,325	2,201,325	2,090,350	2,236,485	35,160	1.6%	
	2,000,120	2,222,222	_,	_,,	_,,	55,255		
Services & Supplies								
4301 - Bad Debt Expense	11,778	-	-	10,000	10,000	10,000	0.0%	
4330 - Misc Supplies & Services	70,780	132,200	132,200	74,500	83,200	(49,000)	-37.1%	
4332 - Janitorial & Safety Supplies	1,995	2,800	2,800	1,500	1,500	(1,300)	-46.4%	
4360 - Conservation Rebate Program	419	1,000	1,000	-	1,000	-	0.0%	
4370 - Equipment(under \$10K)	1,938	-	-	-		-	0.0%	
4380 - Vehicle Maintenance	-	3,000	3,000	9,000	10,000	7,000	233.3%	
Total Services & Supplies	86,910	139,000	139,000	95,000	105,700	(33,300)	-24.0%	
Conference & Training Expense								
4510 - Conference & Training	3,630	4,000	4,000	6,200	5,000	1,000	25.0%	
4515 - Meetings & Travel	1,028	6,500	6,500	4,000	3,000	(3,500)	-53.8%	
Total Conference & Training Expense	4,658	10,500	10,500	10,200	8,000	(2,500)	-23.8%	
	,	.,	-,	,		, , ,		
Utilities								
4710 - Utilities - Gas & Electric	51,583	57,750	57,750	47,500	66,412	8,662	15.0%	
4711 - Utilities - City Bill	7,140	7,500	7,500	7,500	12,440	4,940	65.9%	
4750 - Telecommunications	1,954	3,500	3,500	2,400	2,500	(1,000)	-28.6%	
Total Utilities	60,678	68,750	68,750	57,400	81,352	12,602	18.3%	
Allocated Insurance Otheres								
4996 - Allocated Liability Insurance	42,391	41,230	41,230	41,230	29,200	(12,030)	-29.2%	
4997 - Allocated Wrkrs Comp Insurance	19,370	24,946	24,946	24,946	26,535	1,589	6.4%	
4998 - Cost Allocation Plan	430,734	1,113,046	1,113,046	1,063,767	908,934	(204,112)	-18.3%	
4999 - Transfers Out	672,213	606,000	606,000	542,000	32,000	(574,000)	-94.7%	
5100 - Capital Outlay	32,205	46,500	46,500	46,500	-	(46,500)	-100.0%	
Total Allocated Insurance Others	1,196,914	1,831,722	1,831,722	1,718,443	996,669	(835,053)	-45.6%	
Debt Service								
6100 - Principal	162,127	165,068	165,068	150,800	153,089	(11,979)	-7.3%	
6200 - Interest	16,990	38,366	38,366	27,855	25,567	(12,799)	-33.4%	
Total Debt Service	179,117	203,434	203,434	178,655	178,656	(24,778)	-12.2%	
TOTAL DEPARTMENT	3,784,720	4,876,260	4,876,260	4,568,087	4,108,753	(767,507)	-15.7%	

Wastewater Fund					
Object Details					
-					
		Worksheet□			
	Worksheet□	Unit□	Worksheet□	Worksheet□	
Object	Description	Price	Quantity	Tota	ıl
Grand Total		188,750	22	\$	188,750
4210 - Professional Contract Services					
4210 - Professional Contract Services	Asset Management Software Maintenance Contract	3,050	1	\$	3,050
4210 - Professional Contract Services	Electrical Performance Annual Testing	9,100		\$	9,100
4210 - Professional Contract Services	Emergency Generator Maintenance and Repairs	5,900		\$	5,900
4210 - Professional Contract Services	Emergency Generator Service and Testing Contract	6,300	1	\$	6,300
4210 - Professional Contract Services	Sanitary Sewer System Engineering Services	10,000		\$	10.000
4210 - Professional Contract Services	Sewer Facility Repairs and Maintenance	12.800		\$	12.800
4210 - Professional Contract Services	Sewer Pump Annual Performance Testing	3,900		\$	3,900
4210 - Professional Contract Services	Sewer Pump Maintenance and Repairs	10,500		\$	10.500
4210 - Professional Contract Services	Sewer Pump station Inlet Gate Service and Repairs	6.000		\$	6,000
4210 - Professional Contract Services	Sewer Solids Grinder Service and Repairs	6,000		\$	6,000
4210 - Professional Contract Services	Sewer System Infrastructure Repairs	20,000		\$	20,000
4210 - Professional Contract Services	Solar Array Maintenance Repairs and Testing	4.800		\$	4,800
1210 Troissolana Samuel Samuel	Supervisory Control and Data Acquisition Annual Alarm	1,000		+	.,000
4210 - Professional Contract Services	Testing	7,200	1	\$	7,200
Total 4210 - Professional Contract Services		105,550		\$	105,550
		,			•
4330 - Misc Supplies & Services					
4330 - Misc Supplies & Services	Bay Area Air Quality Facility Permitting	3,700	1	\$	3,700
11	California Environmental Reporting System (CERS)	.,		Ť	-,
4330 - Misc Supplies & Services	Fees	1,400	1	\$	1,400
	Certified Unified Program Agencies (CUPS) Reporting	ĺ ,			,
4330 - Misc Supplies & Services	Fees	1,300	1	\$	1,300
4330 - Misc Supplies & Services	Clean and Televise Sewer System	23,500	1	\$	23,500
4330 - Misc Supplies & Services	OSHA Safety Compliance Equpment	4,100	1	\$	4,100
4330 - Misc Supplies & Services	Sewer Main Infrastructure Replacement and Repairs	15,500	1	\$	15,500
4330 - Misc Supplies & Services	Sewer Pump Station Maintenance and Repairs	15,500		\$	15.500
1000 111100 0 000111000	Sewer Utility Maintenance Hole Remote Alarm	10,000		1	.0,000
4330 - Misc Supplies & Services	monitoring	4,700	1	\$	4,700
4330 - Misc Supplies & Services	Utility Billing Printing	13,500	1	\$	13,500
Total 4330 - Misc Supplies & Services		83,200	9	\$	83,200
5100 - Capital Outlay					
5100 - Capital Outlay		0	0	0	
Total 5100 - Capital Outlay		0	0	0	

LIGHTING ASSESSMENT DISTRICT FINANCIAL REPORT



DESCRIPTION	2022-23 Actual	2023-24 Adopted Budget	2023-24 Adjusted Budget	2023-24 Estimated Actual	2024-25 Adopted Budget	\$ Inc/(Dec) Adopted vs. Adjusted Budget	% Change Adopted vs. Adjusted Budget
OPERATING REVENUE							
Property Tax	126,170	128,336	128,336	128,336	128,144	-192	-0.1%
Interest & Rents	-13	500	500	500	350	-150	-30.0%
TOTAL REVENUE	126,157	128,836	128,836	128,836	128,494	-342	-0.3%
OPERATING EXPENSES							
Salaries & Wages	22,289	22,525	22,525	22,150	22,150	-375	-1.7%
Benefits	8,431	11,158	11,158	11,130	14,830	3,672	32.9%
Contracted Services	4,233	7,500	7,500	7,700	8,000	500	6.7%
Utilities	84,848	90,000	90,000	91,500	96,100	6,100	6.8%
TOTAL OPERATING EXPENSE	119,801	131,183	131,183	132,480	141,080	9,897	7.5%
NET BUDGETARY RESULT	6,356	(2,347)	(2,347)	(3,644)	(12,586)		
	3,000	(=/0 : / /	(=)=)	(3,5 : .)	(==,555)		
Addition/(Use) of Reserves	6,356	(2,347)	(2,347)	(3,644)	(12,586)		
Beginning Fund Balance (Estimated)	23,480	(29,836)	(29,836)	(29,836)	(26,192)		
Ending Fund Balance (Estimated)	29,836	27,489	27,489	26,192	13,606		
Actual Reserve Level	24.9%	21.0%	21.0%	19.8%	9.6%		

City of Sebastopol 5-Year Capital Improvement Program FY 2024-25 to FY 2028-29 Adopted 7-2-24



All costs shown are in 2024 dollars.

Table of Contents

Global Summary: Total Category Expenditures / Total Funding Sources							
1 - Bikes, Pedestria	ns & Safety	4					
Project #	<u>Project</u>	Page #					
0113-16.00	NEW: Bodega Ave. Bicycle Connection Ragle Rd. to Atascadero Creek	5					
0125-20.01	Ragle Road West Side Bicycles and Pedestrian Access	6					
0130-22.08	Undergrounding Overhead Utilities	7					
0131-23.01	Bodega Avenue Guardrails at City Limits	8					
0132-23.02	SR 116 Enhanced Crossings at Burnett, Keating, Hutchins, Walker	9					
0133-23.10	Sunset Ave./Taft St. Pedestrian Crossing Enhancements	10					
0134-24.01	NEW: Covert Lane/Zimpher Drive Crossing Improvements	11					
0135-24.02	NEW: Sunset/Johnson Street Pedestrian Crossing Enhancements	12					
0136-24.03	Johnson, Morris, Eddie Lane Crosswalk and Sidewalk Improvements	13					
0137-24.04	Signal at Ragle Rd and Bodega Ave	14					
1000-19.01	SR 116 Curb Ramps and Crosswalk Safety Improvements at Bodega/Florence and Bodega/Robinson	15					
137-24.05	Covert Lane and Norlee Street Crosswalk ADA Ramps and Pedestrian Crossing Improvements	16					
2 - Transition Plan	ADA Projects	17					
Project #	<u>Project</u>	Page #					
<u>Project #</u> 0213-20.05	Project Youth Annex ADA Upgrades	Page #					
							
0213-20.05	Youth Annex ADA Upgrades	18					
0213-20.05 0214-20.07	Youth Annex ADA Upgrades City Hall ADA Upgrades ADA Transition Plan Building Improvements Environmental Assessment	18 19					
0213-20.05 0214-20.07 0215-22.04	Youth Annex ADA Upgrades City Hall ADA Upgrades ADA Transition Plan Building Improvements Environmental Assessment	18 19 20					
0213-20.05 0214-20.07 0215-22.04 3 - Housing Project	Youth Annex ADA Upgrades City Hall ADA Upgrades ADA Transition Plan Building Improvements Environmental Assessment	18 19 20 21					
0213-20.05 0214-20.07 0215-22.04 3 - Housing Project Project # 0300-22.07	Youth Annex ADA Upgrades City Hall ADA Upgrades ADA Transition Plan Building Improvements Environmental Assessment Project	18 19 20 21 Page # 22					
0213-20.05 0214-20.07 0215-22.04 3 - Housing Project Project # 0300-22.07 4 - Parks Projects	Youth Annex ADA Upgrades City Hall ADA Upgrades ADA Transition Plan Building Improvements Environmental Assessment Project Purchase of Market Rate Units	18 19 20 21 Page # 22					
0213-20.05 0214-20.07 0215-22.04 3 - Housing Project Project # 0300-22.07 4 - Parks Projects Project #	Youth Annex ADA Upgrades City Hall ADA Upgrades ADA Transition Plan Building Improvements Environmental Assessment Project Purchase of Market Rate Units Project	18 19 20 21 Page # 22 23 Page #					
0213-20.05 0214-20.07 0215-22.04 3 - Housing Project Project # 0300-22.07 4 - Parks Projects Project # 0411-73.00	Youth Annex ADA Upgrades City Hall ADA Upgrades ADA Transition Plan Building Improvements Environmental Assessment Project Purchase of Market Rate Units Project AmeriCorps Trail Extension Project	18 19 20 21 Page # 22 23 Page # 24					
0213-20.05 0214-20.07 0215-22.04 3 - Housing Project Project # 0300-22.07 4 - Parks Projects Project # 0411-73.00 0413-78.00	Youth Annex ADA Upgrades City Hall ADA Upgrades ADA Transition Plan Building Improvements Environmental Assessment Project Purchase of Market Rate Units Project AmeriCorps Trail Extension Project Burbank Farm: ADA path and Public Restroom Facility	18 19 20 21 Page # 22 23 Page # 24 25					
0213-20.05 0214-20.07 0215-22.04 3 - Housing Project Project # 0300-22.07 4 - Parks Projects Project # 0411-73.00 0413-78.00 0416-95.00	Youth Annex ADA Upgrades City Hall ADA Upgrades ADA Transition Plan Building Improvements Environmental Assessment Project Purchase of Market Rate Units Project AmeriCorps Trail Extension Project Burbank Farm: ADA path and Public Restroom Facility Ives Park Pathway Replacement and ADA Upgrade (Segment 1)	18 19 20 21 Page # 22 23 Page # 24 25 26					
0213-20.05 0214-20.07 0215-22.04 3 - Housing Project Project # 0300-22.07 4 - Parks Projects Project # 0411-73.00 0413-78.00 0416-95.00 0420-22.05	Youth Annex ADA Upgrades City Hall ADA Upgrades ADA Transition Plan Building Improvements Environmental Assessment Project Purchase of Market Rate Units Project AmeriCorps Trail Extension Project Burbank Farm: ADA path and Public Restroom Facility Ives Park Pathway Replacement and ADA Upgrade (Segment 1) Ives Park Master Plan Implementation Phase 2	18 19 20 21 Page # 22 23 Page # 24 25 26 27					
0213-20.05 0214-20.07 0215-22.04 3 - Housing Project Project # 0300-22.07 4 - Parks Projects Project # 0411-73.00 0413-78.00 0416-95.00	Youth Annex ADA Upgrades City Hall ADA Upgrades ADA Transition Plan Building Improvements Environmental Assessment Project Purchase of Market Rate Units Project AmeriCorps Trail Extension Project Burbank Farm: ADA path and Public Restroom Facility Ives Park Pathway Replacement and ADA Upgrade (Segment 1)	18 19 20 21 Page # 22 23 Page # 24 25 26					

5 - Paving Projects		30
Project #	<u>Project</u>	Page #
0513-74.09	Bodega Avenue Bike Lanes and Pavement Rehabilitation Phase 1	31
0514-22.06	Bodega Avenue Bike Lanes and Pavement Rehabilitation Phase 2	32
0520-22.09	Citywide Pavement Repairs and Repaving Program	33
6 - Sewer/Wastewa	ater Projects	34
Project #	<u>Project</u>	Page #
0604-37.00	Zimpher Creek Sewer Relocation Part 1 - Covert Lane Rerouting	35
0610-70.00	Zimpher Creek Sewer Relocation Part 2 - West End	36
0611-80.00	Zimpher Creek Sewer Relocation Part 3 - Repairs at East End	37
0615-21.01	Parquet Street Sewer Line Replacement (combined City project #1000 -19.01)	38
0615-23.04	Sewer System Master Plan Update	39
0616-24.08	Wastewater System Replacement Program	40
7 - Stormwater and	d Flood Mitigation Projects	41
Project #	<u>Project</u>	Page #
0701-34.00	Calder Creek Storm Drain and Outfall Maintenance	42
0702-51.00	Zimpher Creek Storm Drain and Outfall Maintenance	43
0710-64.00	Morris Street Outfall Maintenance	44
0711-23.05	NEW: Flood Resiliency Master Plan	45
0712-23.06	NEW: Community Cultural Center Master Plan	46
0713-24.09	NEW: Fire-related Building Improvements at Community Cultural Center	47
8 - Water Projects		48
Project #	<u>Project</u>	Page #
0819-21.01	Parquet Street Water Line Replacement (combined City project #1000 -21.01)	49
0821-23.09	NEW: Water System Master Plan Update	50
0822-24.06	Well 4 Replacement	51
0823-24.07	Water System Replacement Program	52
9 - Arts Projects		53
Project #	<u>Project</u>	Page #
0901-	Ned Kahn: "Sebastopol Spire"	54
0000	0" 0 1: (1) A 1 B 1: 1	

55

City Sponsorship of New Art Project

0903-

Global Summary Report City of Sebastopol

	FY23-24 Estimated	2024-25	2025-26	2026-27	2027-28	2028-29	TOTALS
PROJECT CATEGORY EXPENDITURES							
1 Bikes, Pedestrians & Safety	783,097	902,610	908,800	1,648,000	455,000	2,250,000	6,164,410
2 Transition Plan ADA Projects	215,000	75,000					75,000
3 Housing Projects		410,500					410,500
4 Parks Projects	232,445	424,455	732,000	60,000			1,216,455
5 Paving Projects	1,464,009	55,000	2,576,000	100,000	500,000	500,000	3,731,000
6 Sewer/Wastewater Projects	530,000	32,000	133,000	637,200	332,000	935,500	2,069,700
7 Stormwater and Flood Mitigation Projects		325,000	165,000	665,000	1,125,000		2,280,000
8 Water Projects	530,000	120,000	700,000	2,900,000	300,000	600,000	4,620,000
9 Arts Projects	3,000	27,000	28,000				55,000
TOTALS	3,757,551	2,371,565	5,242,800	6,010,200	2,712,000	4,285,500	20,622,065
PROJECT FUNDING SOURCES							
000 Unfunded		410,500	859,100	3,818,000	1,775,000	2,500,000	9,362,600
001 Grant - Unsecured		.,	595,700	1,095,000	, -,	250,000	1,940,700
103 Bldg./Fac./Infr. Reserve	61,785	30,000	,	, ,		,	30,000
103 B/F/IR - Donations	20,000						·
123 Pavement Reserve Fund	109,721	55,000					55,000
127 2019 Flood Mitig Earmark		325,000					325,000
201 Measure M Transportation	275,934	·	136,000				136,000
202 Measure M Parks	137,674	90,000	130,000				220,000
203 Art-In-Lieu Fund	3,000	27,000	28,000				55,000
211 Transp Grant - TDA3	60,380						
211 Transp Grant - Quick Strike (MTC) 211 Transp Grant - HSIP	476,000	528,120					528,120
211 Transp Grant - OBAG2	1,078,354	320,120					320,120
211 Transp Grant - District 5 Infra Funding	97,040	102,960					102,960
211 Transp Grant - Go Sonoma (SCTA)			2,240,000		50,000		2,290,000
212 Park Improvement Fund		207,512	236,800	60,000			504,312
212 Park Improvement (Sonoma Co.)		126,943					126,943
212 Park Improve Fund (Prop 68)	82,771						
213 Traffic Impact Fee Fund (TIF)	98,256	209,830	246,000		55,000		510,830
214 Underground Utilities Fee Fund	855						
216 Community Dev. Grant (CDBG)	153,215	45,000	138,200				183,200
217 SB 1 Road Maintenance & Rehab	30,566	61,700	200,000	100,000	200,000		561,700
501 Water Capital Fund	530,000	120,000	300,000	300,000	300,000	600,000	1,620,000
511 Sewer Capital Fund	542,000	32,000	133,000	637,200	332,000	935,500	2,069,700
TOTALS	3,757,551	2,371,565	5,242,800	6,010,200	2,712,000	4,285,500	20,622,065

Category Summary Report

1 - Bikes, Pedestrians & Safety

		FY23-24 Estimated	2024-25	2025-26	2026-27	2027-28	2028-29	TOTALS
PROJECT TIT	ΓLE							
0113-16.00	NEW: Bodega Ave. Bicycle Connection Ragle Rd. to Atascadero Creek		50,000	350,000				400,000
0125-20.01	Ragle Road West Side Bicycles and Pedestrian Access					400,000	2,000,000	2,400,000
0130-22.08	Undergrounding Overhead Utilities	855						
0131-23.01	Bodega Avenue Guardrails at City Limits	1,900	369,000					369,000
0132-23.02	SR 116 Enhanced Crossings at Burnett, Keating, Hutchins, Walker	20,500	318,950					318,950
0133-23.10	Sunset Ave./Taft St. Pedestrian Crossing Enhancements	117,040	102,960					102,960
0134-24.01	NEW: Covert Lane/Zimpher Drive Crossing Improvements		10,000	51,000	245,000			306,000
0135-24.02	NEW: Sunset/Johnson Street Pedestrian Crossing Enhancements		46,700	250,700				297,400
0136-24.03	Johnson, Morris, Eddie Lane Crosswalk and Sidewalk Improvements			67,100	553,000			620,100
0137-24.04	Signal at Ragle Rd and Bodega Ave			190,000	850,000			1,040,000
1000-19.01	SR 116 Curb Ramps and Crosswalk Safety Improvements at Bodega/Florence and Bodega/Robinson Covert Lane and Norlee Street Crosswalk ADA Ramps and	642,802	5,000			55,000	250,000	5,000 305,000
	Pedestrian Crossing Improvements	783,097	902,610	908,800	1,648,000	455,000	2,250,000	6,164,410
					-,,,,,,,,,,,,,,,,,,,,,,,,,,,,,,,,,,,,,,		_,,	
	INDING SOURCES							
000	Unfunded			67,100	553,000	350,000	2,000,000	2,970,100
001	Grant - Unsecured			595,700	1,095,000		250,000	1,940,700
103	B/F/IR - Donations	20,000						
211	Transp Grant - District 5 Infra Funding	97,040	102,960					102,960
211	Transp Grant - HSIP		528,120					528,120
211	Transp Grant - Quick Strike (MTC)	476,000						
211	Transp Grant - TDA3	60,380						
211	Transp Grant - Go Sonoma (SCTA)					50,000		50,000
213	Traffic Impact Fee Fund (TIF)	98,256	209,830	246,000		55,000		510,830
214	Underground Utilities Fee Fund	855						
217	SB 1 Road Maintenance & Rehab	30,566	61,700					61,700
		783,097	902,610	908,800	1,648,000	455,000	2,250,000	6,164,410

NEW: Bodega Ave. Bicycle Connection Ragle Rd. to Atascadero Creek

Project No: 0113-16.00

Category Bikes, Pedestrians & Safety

Project Bodega Ave. from Ragle to Atascadero

Location: Creek

CIP #0113-16.00

DESCRIPTION: Bodega Avenue Class I Multi-Use Trail (from Ragle Road to Valley View Drive on existing City planter strip right-of-way), marked two-way bike/ped crossing at intersection with Valley View Drive, and Class IV striped two-way bike facility on south shoulder of Bodega Avenue with raised separator (between Valley View Drive and existing terminus of County trail). The City will be applying for transportation grant funding in year 1. A concept plan will be prepared and presented to Council for approval before moving forward with grant application and final design.

JUSTIFICATION: Provides bicycle path connection on Bodega Avenue from Ragle Road to the County bike trail. This bike path is identified in the City's bicycle and pedestrian master plan. Note: Segment between Pleasant Hill Road and Ragle Road will only require new striping and will be done as part of street maintenance striping.

GENERAL PLAN Goals and Policies: Circulation CIR 2: Maintain and Expand a Safe and Efficient Pedestrian, Bicycle, and Transit Network that Connects Neighborhoods with Key Destinations to Encourage Travel by Non-Automobile Modes while also Improving Public Health.

EXPENDITURES	FY23-24 Estimated	2024-25	2025-26	2026-27	2027-28	2028-29	PROJECT TOTAL	
9100 - Pre-construction		50,000					50,000	
9200 - Construction			350,000				350,000	
EXPENDITURE TOTALS		50,000	350,000				400,000	
FUNDING SOURCES								
001-Grant - Unsecured			345,000				345,000	
213-Traffic Impact Fee Fund (TIF)		50,000	5,000				55,000	
FUNDING TOTALS		50,000	350,000				400,000	


Ragle Road West Side Bicycles and Pedestrian Access

Project No: 0125-20.01

Category Bikes, Pedestrians & Safety

Project Bodega Ave., Ragle Road, Mill Station

Location: Rd.



DESCRIPTION:

Provide bicycle lanes and sidewalks/pedestrian paths on Ragle Rd - from Bodega Ave to Mill Station Rd; Mill Station Rd - from Ragle Rd to SR 116. This is a joint City/County endeavor. City applied for ATP grant in 2018 and again in 2022 but was not awarded. This project is updated to exclude the bike lanes on Bodega Ave since the City has already completed the segment from High Street to Nelson Way and has secured a grant for the section up to Pleasant Hill Rd. This project is mostly on County right of way (approximately 75%) and the County will take the lead on applying for a grant for this project.

JUSTIFICATION: Listed as a regional project with SCTA/Measure M Plan, MTC, and CTC. Sonoma County BPAC has programmed \$50,000 in their FY 2024-25 TDA Article 3 grant funding towards this project.

GENERAL PLAN Goals and Policies: Circulation CIR 2: Maintain and Expand a Safe and Efficient Pedestrian, Bicycle, and Transit Network that Connects Neighborhoods with Key Destinations to Encourage Travel by Non-Automobile Modes while also Improving Public Health

EXPENDITURES	FY23-24 Estimated	2024-25	2025-26	2026-27	2027-28	2028-29	PROJECT TOTAL
9100 - Pre-construction					400,000		400,000
9200 - Construction						2,000,000	2,000,000
EXPENDITURE TOTALS					400,000	2,000,000	2,400,000
FUNDING SOURCES							
000-Unfunded					350,000	2,000,000	2,350,000
211-Transp Grant - Go Sonoma (SCTA)					50,000		50,000
FUNDING TOTALS					400,000	2,000,000	2,400,000

Undergrounding Overhead Utilities

Project No: 0130-22.08

Category Bikes, Pedestrians & Safety

Project Bodega Avenue

Location:



DESCRIPTION: The project is for undergrounding overhead utilities on Petaluma Avenue using Rule 20A work credits.

JUSTIFICATION: Due to the high cost of undergrounding and City commitment of local funds to implement the project, the undergrounding project was cancelled by Council at their 9/19/23 meeting. The Rule 20A work credits were transferred to the County of Sonoma for their undergrounding projects.

GENERAL PLAN Goals and Policies: Community Development CD-14: Continue to require the undergrounding of utility lines wherever feasible.

EXPENDITURES	FY23-24 Estimated	2024-25	2025-26	2026-27	2027-28	2028-29	PROJECT TOTAL	
9000 - Estimated Actual	855						0	
EXPENDITURE TOTALS	855						0	
FUNDING SOURCES								
100-General Fund							0	
104-Rule 20A Monies PG&E							0	
214-Underground Utilities Fee Fund	855						0	
FUNDING TOTALS	855						0	

Bodega Avenue Guardrails at City Limits

Project No: 0131-23.01

Category Bikes, Pedestrians & Safety

Project Bodega Avenue from West End City

Location: Limits to Valley View Dr.



DESCRIPTION: Remove existing bridge guardrail and replace approximately 765 lineal feet of guard rail. Work includes replacing signage and related appurtenances. This project is primarily funded with a Highway Safety Improvement Program (HSIP Cycle 11) grant from the State.

JUSTIFICATION: This segment of guardrail was identified as deficient (e.g. railing too low, outdated guardrail and end treatment systems) and in need of upgrades. This location was identified in the City's Local Road Safety Plan as an area with an increased number of lane departure collisions due to the narrow shoulder. Many vehicles drop off into the creek bed as the existing conditions do not provide adequate conditions for vehicles to recover. There is a significant drop off (around 1 foot) from the pavement to existing grade and unrecoverable side slopes of 2:1.

GENERAL PLAN Goals and Policies: Circulation CIR 1-9: Consider all transportation improvements as opportunities to improve safety, access, and mobility for all roadway users and avoid dead-end streets and culde-sacs.

EXPENDITURES	FY23-24 Estimated	2024-25	2025-26	2026-27	2027-28	2028-29	PROJECT TOTAL
9000 - Estimated Actual	1,900						0
9100 - Pre-construction		69,500					69,500
9200 - Construction		299,500					299,500
EXPENDITURE TOTALS	1,900	369,000					369,000
FUNDING SOURCES							
211-Transp Grant - HSIP		312,300					312,300
217-SB 1 Road Maintenance & Rehab	1,900	56,700					56,700
FUNDING TOTALS	1,900	369,000					369,000

SR 116 Enhanced Crossings at Burnett, Keating, Hutchins, Walker

Project No: 0132-23.02

Category Bikes, Pedestrians & Safety

Project S Main/Burnett St; N Main/Keating Ave;

Location: Gravenstein Hwy/Hutchins Ave;

Petaluma Ave/Walker Ave



DESCRIPTION: Install pedestrian-activated circular LED rapid flashing beacons replacing existing standard flashing beacons; install perimeter lighted pedestrian crossing signs; install pedestrian push buttons; remove existing in-roadway warning lights. This project is primarily funded with a Highway Safety Improvement Program (HSIP Cycle 11) grant from the State.

JUSTIFICATION: SR 116 Traffic Corridor Safety Study shows these intersections meet warrant threshold for RRFBs.

EXPENDITURES	FY23-24 Estimated	2024-25	2025-26	2026-27	2027-28	2028-29	PROJECT TOTAL	
9000 - Estimated Actual	20,500						0	
9100 - Pre-construction		14,200					14,200	
9200 - Construction		304,750					304,750	
EXPENDITURE TOTALS	20,500	318,950					318,950	
FUNDING SOURCES								
211-Transp Grant - HSIP		215,820					215,820	
213-Traffic Impact Fee Fund (TIF)		103,130					103,130	
217-SB 1 Road Maintenance & Rehab	20,500						0	
FUNDING TOTALS	20,500	318,950					318,950	

Sunset Ave./Taft St. Pedestrian Crossing Enhancements

Project No: 0133-23.10

Category Bikes, Pedestrians & Safety

Project Sunset Avenue at Taft Street, Analy

Location: High School



DESCRIPTION: Taft Street/Sunset Avenue – upgrade crosswalk markings including advanced yield markings and install double-sided flashing pedestrian crossing signs with circular LED beacons in similar style to other Sebastopol crossings. Install advanced pedestrian crossing signage. Upgrade curb ramps to comply with current ADA standards. Install edge line striping for traffic calming on Sunset Avenue between Taft Street and Johnson Street

JUSTIFICATION: The school district requested pedestrian crossing improvements at the two locations to make the crossing safer for students and other pedestrians. The City received infrastructure grant funding from County Supervisor Lynda Hopkins District 5 and the School District is making a \$20,000 contribution towards this project.

EXPENDITURES	FY23-24 Estimated	2024-25	2025-26	2026-27	2027-28	2028-29	PROJECT TOTAL
9000 - Estimated Actual	117,040						0
9100 - Pre-construction							0
9200 - Construction		102,960					102,960
EXPENDITURE TOTALS	117,040	102,960					102,960
FUNDING SOURCES							
103-B/F/IR - Donations	20,000						0
103-Bldg./Fac./Infr. Reserve							0
211-Transp Grant - District 5 Infra Funding	97,040	102,960					102,960
FUNDING TOTALS	117,040	102,960					102,960

NEW: Covert Lane/Zimpher Drive Crossing Improvements

Project No: 0134-24.01

Category Bikes, Pedestrians & Safety

Project Covert Lane/Zimpher Drive

Location:



DESCRIPTION: Install Rapid rectangular flashing beacons (RRFB) at this intersection including minor lane configuration. The City will apply for HSIP cycle 12 grant from the State due Sept 2024. The application will include a concept plan and preliminary estimate.

JUSTIFICATION: This is needed for pedestrian safety.

EXPENDITURES	FY23-24 Estimated	2024-25	2025-26	2026-27	2027-28	2028-29	PROJECT TOTAL			
9100 - Pre-construction		10,000	51,000				61,000			
9200 - Construction				245,000			245,000			
EXPENDITURE TOTALS		10,000	51,000	245,000			306,000			
FUNDING SOURCES										
001-Grant - Unsecured				245,000			245,000			
213-Traffic Impact Fee Fund (TIF)		10,000	51,000				61,000			
FUNDING TOTALS		10,000	51,000	245,000			306,000			

NEW: Sunset/Johnson Street Pedestrian Crossing Enhancements

Project No: 0135-24.02

Category Bikes, Pedestrians & Safety

Project Sunset Avenue/Johnson Street

Location:



DESCRIPTION: Install a new crosswalk on the west leg of Sunset Drive at the intersection with Johnson Street including ADA curb ramps which may require modification of the sidewalk on the southwest corner due to slope issues. Pedestrian yield markings approaching the crosswalk should also be added.

JUSTIFICATION: This project is needed for pedestrian safety and will make the crossing safer for Analy HS students and other pedestrians. Staff is researching grant opportunities for this project.

EXPENDITURES	FY23-24 Estimated	2024-25	2025-26	2026-27	2027-28	2028-29	PROJECT TOTAL		
9100 - Pre-construction		46,700					46,700		
9200 - Construction			250,700				250,700		
EXPENDITURE TOTALS		46,700	250,700				297,400		
FUNDING SOURCES									
001-Grant - Unsecured			250,700				250,700		
201-Measure M Transportation							0		
213-Traffic Impact Fee Fund (TIF)		46,700					46,700		
FUNDING TOTALS		46,700	250,700				297,400		

Johnson, Morris, Eddie Lane Crosswalk and Sidewalk Improvements

Project No: 0136-24.03

Category Bikes, Pedestrians & Safety

Project Johnson St/Morris St/Edie Ln

Location:



DESCRIPTION: Install a new crosswalk on the Johnson St leg of intersection, southwest of Eddie Ln including pedestrian crossing signs, ADA curb ramps, and pedestrian yield markings, new curb extension on the western corner for placement of the ramps and for potentially serving as an entry/exit point for cyclists separate from vehicle traffic; new sidewalks on west side of Johnson St between the intersection with Eddie Ln to the southerly point where concrete sidewalk begin near the intersection with Sunset Ave.

JUSTIFICATION: This project is needed for pedestrian safety and to make the intersection safer for students at Analy HS and other pedestrians.

EXPENDITURES	FY23-24 Estimated	2024-25	2025-26	2026-27	2027-28	2028-29	PROJECT TOTAL			
9100 - Pre-construction			67,100				67,100			
9200 - Construction				553,000			553,000			
EXPENDITURE TOTALS			67,100	553,000			620,100			
FUNDING SOURCES										
000-Unfunded			67,100	553,000			620,100			
201-Measure M Transportation							0			
FUNDING TOTALS			67,100	553,000			620,100			

Signal at Ragle Rd and Bodega Ave

Project No: 0137-24.04

Category Bikes, Pedestrians & Safety

Project Ragle Rd/Bodega Ave

Location:



DESCRIPTION: New traffic signal at Ragle Road and Bodega Avenue. Staff will be researching HSIP and other grant opportunities to fund this project.

JUSTIFICATION: This intersection meets traffic warrants for a traffic signal.

GENERAL PLAN Goals and Policies: Circulation CIR 1-1: Ensure that the City's circulation network is maintained and improved over time to support buildout of the General Plan in a manner that is consistent with the General Plan Circulation Map

EXPENDITURES	FY23-24 Estimated	2024-25	2025-26	2026-27	2027-28	2028-29	PROJECT TOTAL		
9100 - Pre-construction			190,000				190,000		
9200 - Construction				850,000			850,000		
EXPENDITURE TOTALS			190,000	850,000			1,040,000		
FUNDING SOURCES									
001-Grant - Unsecured				850,000			850,000		
201-Measure M Transportation							0		
213-Traffic Impact Fee Fund (TIF)			190,000				190,000		
FUNDING TOTALS			190,000	850,000			1,040,000		

SR 116 Curb Ramps and Crosswalk Safety Improvements at Bodega/Florence and Bodega/Robinson

Project No: 1000-19.01

Category Bikes, Pedestrians & Safety

Project SR 116, Bodega/Florence,

Location: Bodega/Robinson



DESCRIPTION: This project was previously listed as 3 separate projects in prior years but has been combined into one project. The work is for ADA-compliant ramps at seven (7) intersections along SR 116 (old CIP#0105-4.00), crosswalk and safety improvements at Bodega Ave/Florence Ave (old CIP#0117-74.04), and at Bodega Ave/Robinson Rd (old CIP#0119-74.06). Crosswalk and safety improvements include pedestrian-activated beacons, signage, markings and modifications to the crosswalks. The project is completed but report to Caltrans and grant reimbursement request will occur in July/August 2024.

JUSTIFICATION: Provide ADA ramps along SR 1116 in accordance with Americans with Disabilities Act (ADA) guidelines. As part of the "Pedestrian Crossing Safety Study for Bodega Avenue" completed in 2017, pedestrian safety improvements were recommended at the intersections on Bodega Avenue at Florence Ave and Robinson Rd.

GENERAL PLAN Goals and Policies: Circulation CIR 2-7: Create an accessible circulation network that is consistent with guidelines established by ADA, allowing mobility-impaire users such as the disabled and elderly to safely and effectively travel with and beyond the city.

EXPENDITURES	FY23-24 Estimated	2024-25	2025-26	2026-27	2027-28	2028-29	PROJECT TOTAL
9000 - Estimated Actual	642,802						0
9001 - Construction/Inspection		5,000					5,000
EXPENDITURE TOTALS	642,802	5,000					5,000
FUNDING SOURCES							
201-Measure M Transportation							0
211-Transp Grant - Quick Strike (MTC)	476,000						0
211-Transp Grant - TDA3	60,380						0
213-Traffic Impact Fee Fund (TIF)	98,256						0
217-SB 1 Road Maintenance & Rehab	8,166	5,000					5,000
FUNDING TOTALS	642,802	5,000					5,000

Covert Lane and Norlee Street Crosswalk ADA Ramps and Pedestrian Crossing Improvements

Project No: 137-24.05

Category Bikes, Pedestrians & Safety

Project Location:

Covert Ln/Norlee St

DESCRIPTION: Install pedestrian crossing signs with Rapid Rectangular Flashing Beacons (RRFB), ADA curb ramps and pedestrian yield markings approaching the crosswalk. Staff will be reasearching grant opportunities for this project.

JUSTIFICATION: This is a pedestrian safety project.

EXPENDITURES	FY23-24 Estimated	2024-25	2025-26	2026-27	2027-28	2028-29	PROJECT TOTAL			
9100 - Pre-construction					55,000		55,000			
9200 - Construction						250,000	250,000			
EXPENDITURE TOTALS					55,000	250,000	305,000			
FUNDING SOURCES										
001-Grant - Unsecured						250,000	250,000			
213-Traffic Impact Fee Fund (TIF)					55,000		55,000			
FUNDING TOTALS					55,000	250,000	305,000			

Category Summary Report

2 - Transition Plan ADA Projects

PROJECT TITLE

0213-20.05 Youth Annex ADA Upgrades
0214-20.07 City Hall ADA Upgrades
0215-22.04 ADA Transition Plan Building Improvements Environmental

Assessment

PROJECT FUNDING SOURCES

103	Bldg./Fac./Infr. Reserve
216	Community Dev. Grant (CDBG)

FY23-24 Estimated	2024-25	2025-26	2026-27	2027-28	2028-29	TOTALS
181,000 7,500 26,500	65,000					5,000 65,000 5,000
215,000	75,000					75,000
61,785 153,215 215,000	45,000					30,000 45,000 75,000

Youth Annex ADA Upgrades

Project No: 0213-20.05

Category Transition Plan ADA Projects

Project Youth Annex ADA Upgrades

Location:



DESCRIPTION: ADA upgrades to the Youth Annex Building. The original work was to include signing, striping, interior door modifications, public fountain upgrade, and bathroom upgrades. Due to the high cost of the project, the work was down scoped to match available funding and the priority of work that will be completed are the exterior ADA site work, signing, striping, and accessibilty to the front door.

JUSTIFICATION: Continue to construct improvements in accordance with the City's ADA Transition Plan. The City was awarded a CDBG grant in FY 2020-21. The NEPA review has been completed by the Sonoma County CDC and design and construction will occur in FY 2022-23.

GENERAL PLAN Goals and Policies: Circulation CIR 2-7: Create an accessible circulation network that is consistent with guidelines established by the Americans with Disabilities Act (ADA), allowing mobility-impaired users such as the disabled and elderly to safely and effectively travel within and beyond the city.

Community Services and Facilities CSF 6-19: Recognize and appreciate the value that teens and the local youth provide to the character and vibrancy of the community, and strive to improve services, facilities, and activities available to serve teens and local youth.

EXPENDITURES	FY23-24 Estimated	2024-25	2025-26	2026-27	2027-28	2028-29	PROJECT TOTAL		
9000 - Estimated Actual	181,000						0		
9001 - Construction/Inspection		5,000					5,000		
EXPENDITURE TOTALS	181,000	5,000					5,000		
FUNDING SOURCES									
103-Bldg./Fac./Infr. Reserve	27,785	5,000					5,000		
216-Community Dev. Grant (CDBG)	153,215						0		
FUNDING TOTALS	181,000	5,000					5,000		

City Hall ADA Upgrades

Project No: 0214-20.07

Category Transition Plan ADA Projects

Project City Hall

Location:



DESCRIPTION: ADA Upgrades to interior of City Hall. Exterior ADA site improvements have been completed by Public Works and this project will include additional signage. To save costs, Public Works staff will perform the accessibility improvements to the interior of City Hall which includes replacing existing doors, hardware, information board; remove/replace and/or relocate existing wall-hung information stand, existing electrical switches and receptacles, bathroom plumbing modifications, and post access and path of travel signs.

JUSTIFICATION: Continue to construct improvements in accordance with the City's ADA transition plan.

GENERAL PLAN Goals and Policies: Circulation CIR 2-7: Create an accessible circulation network that is consistent with guidelines established by the Americans with Disabilities Act (ADA), allowing mobility-impaired users such as the disabled and elderly to safely and effectively travel within and beyond the city.

Community Services and Facilities CSF 1: Provide High Quality Community Services, Facilities, and Infrastructure to All Residents, Businesses, and Visitors in Sebastopol.

EXPENDITURES	FY23-24 Estimated	2024-25	2025-26	2026-27	2027-28	2028-29	PROJECT TOTAL
9000 - Estimated Actual	7,500						0
9100 - Pre-construction							0
9200 - Construction		65,000					65,000
EXPENDITURE TOTALS	7,500	65,000					65,000
FUNDING SOURCES							
103-Bldg./Fac./Infr. Reserve	7,500	20,000					20,000
216-Community Dev. Grant (CDBG)		45,000					45,000
FUNDING TOTALS	7,500	65,000					65,000

ADA Transition Plan Building Improvements Environmental Assessment

Project No: 0215-22.04

Category Transition Plan ADA Projects

Project Various City Facilities

Location:



DESCRIPTION: Implementation of the balance of the 2014 ADA Transition Plan. This Environmental Assessment (EA) has since expired and is in need of an update. This first order of work is needed before future CDBG funding agreement is executed for ADA improvements to City Hall and Burbank Farm Restroom Facility. The environmental work is nearly complete awaiting approval from SHPO which will extend this project completion to August/September 2024.

JUSTIFICATION: Continued implementation of the 2014 ADA Transition Plan.

GENERAL PLAN Goals and Policies: Community Services and Facilities CSF 1: Provide high quality community services, facilities, and infrastructure to all residents, businesses, and visitors in Sebastopol.

EXPENDITURES	FY23-24 Estimated	2024-25	2025-26	2026-27	2027-28	2028-29	PROJECT TOTAL
9000 - Estimated Actual	26,500						0
9100 - Pre-construction		5,000					5,000
EXPENDITURE TOTALS	26,500	5,000					5,000
FUNDING SOURCES							
103-Bldg./Fac./Infr. Reserve	26,500	5,000					5,000
FUNDING TOTALS	26,500	5,000					5,000

Category Summary Report

3 - Housing Projects

PROJECT TITLE

0300-22.07 Purchase of Market Rate Units

PROJECT FUNDING SOURCES

000 Unfunded

FY23-24 Estimated	2024-25	2025-26	2026-27	2027-28	2028-29	TOTALS
	410,500 410,500					410,500 410,500
	410,500				<u> </u>	410,300
	410,500 410,500					410,500 410,500

Purchase of Market Rate Units

Project No: 0300-22.07

Category Housing Projects

Project Various locations in the city

Location:



DESCRIPTION: This program is a joint venture with the Sonoma County Housing Land Trust (HLT) to buy market rate units for sale on open market, deed restricting them through the HLT model to ensure affordability at a certain income level in perpetuity, and reselling to a qualifying household. The program would be funded through a Community Development Block Grant program application for a grant award.

JUSTIFICATION: This will support the City's Sixth Cycle Housing Element as well as the current Element's policy of preserving existing housing stock.

GENERAL PLAN Goals and Policies: Housing Element Goal B-2 Preserve Housing Resources -Sebastopol will strive to maintain and preserve existing housing resources, including both affordable and market rate units.

HE Goal B-3 Expand Affordability Housing Opportunities Through the Use of Existing Housing—Sebastopol will consider the feasibility of converting market rate housing units to affordable housing.

HE Policy B-5 Work with nonprofits to determine whether there are opportunities to expand the affordable housing supply by using formerly market rate properties.

EXPENDITURES	FY23-24 Estimated	2024-25	2025-26	2026-27	2027-28	2028-29	PROJECT TOTAL
9002 - Project Management		10,500					10,500
9004 - Property Purchases		400,000					400,000
EXPENDITURE TOTALS		410,500					410,500
FUNDING SOURCES							
000-Unfunded		410,500					410,500
001-Grant - Unsecured							0
100-General Fund							0
204-Housing Linkage Fee							0
FUNDING TOTALS		410,500					410,500

Category Summary Report

4 - Parks Projects

		FY23-24 Estimated	2024-25	2025-26	2026-27	2027-28	2028-29	TOTALS
PROJECT TIT	TLE							
0411-73.00	AmeriCorps Trail Extension Project	82,745	414,455					414,455
0413-78.00	Burbank Farm: ADA path and Public Restroom Facility	18,700	10,000	480,000				490,000
0416-95.00	Ives Park Pathway Replacement and ADA Upgrade (Segment 1)	131,000						
0420-22.05	Ives Park Master Plan Implementation Phase 2			62,000				62,000
0423-20.10	Trail connection from Tomodachi			25,000	60,000			85,000
0425-23.07	Park to the west property line Ives Park Pathway Replacement and ADA Upgrade (Segment 2)			165,000				165,000
	and his it opgrade (obginent 2)	232,445	424,455	732,000	60,000			1,216,455
PROJECT FU	NDING SOURCES							
000	Unfunded			227,000				227,000
202	Measure M Parks	137,674	90,000	130,000				220,000
212	Park Improvement Fund		207,512	236,800	60,000			504,312
212	Park Improvement (Sonoma Co.)		126,943					126,943
212	Park Improve Fund (Prop 68)	82,771						
216	Community Dev. Grant (CDBG)			138,200				138,200
511	Sewer Capital Fund	12,000						
		232,445	424,455	732,000	60,000			1,216,455

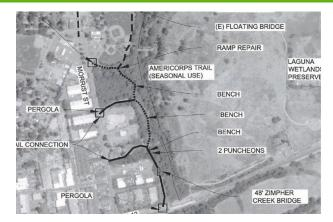
AmeriCorps Trail Extension Project

Project No: 0411-73.00

Category Parks Projects

Project Laguna Wetlands Preserve

Location:



DESCRIPTION: This trail extension project located in the Laguna Wetlands Preserve from the Sebastopol Lift Station to Sebastopol Avenue. Design and CEQA review are complete and the construction bid documents are being prepared. The project consists of constructing a trail extension, a pedestrian bridge at Zimpher Creek, improvements to the current trail segments, addition of some benches, addition of trail signs, and a rail entry south of the Community Center parking lot.

JUSTIFICATION: The project closes a "critical" missing link in the Laguna Preserve trails system. This project would implement several components of the Laguna Preserve Management Plan. A Grant application from the Sonoma County Open Space District was submitted and awarded in late 2019 for this project, and there is a matching grant from the Laguna Foundation as part of the City's required match. The remaining funding will come from the City's parks budget.

GENERAL PLAN Goals and Policies: Circulation CIR 2: Maintain and Expand a Safe and Efficient Pedestrian, Bicycle, and Transit Network that Connects Neighborhoods with Key Destinations to Encourage Travel by Non-Automobile Modes while also Improving Public Health.

EXPENDITURES	FY23-24 Estimated	2024-25	2025-26	2026-27	2027-28	2028-29	PROJECT TOTAL			
9000 - Estimated Actual	82,745						0			
9200 - Construction		414,455					414,455			
EXPENDITURE TOTALS	82,745	414,455					414,455			
FUNDING SOURCES										
202-Measure M Parks	82,745	80,000					80,000			
212-Park Improvement (Sonoma Co.)		126,943					126,943			
212-Park Improvement Fund		207,512					207,512			
FUNDING TOTALS	82,745	414,455					414,455			

Burbank Farm: ADA path and Public Restroom Facility

Project No: 0413-78.00

Category Parks Projects

Project Burbank Farm

Location:



DESCRIPTION: This project consists of a new ADA-compliant public restroom facility at the Luther Burbank Experiment Farm and ADA path to the restroom facility from the existing parking lot. The work includes installation of a new sewer, water and electrical services to support the restroom facility. The City was awarded a FY 2022-23 CDBG grant for construction of the new restroom but is not sufficient to cover all the construction costs. Staff will continue to research additional grant funding for this project (such as T-mobile community grant). However, funding source has been identified in order to secure the awarded FY 2022-23 CDBG grant in case additional grant funding does not happen.

JUSTIFICATION: The existing bathroom in Burbank Farm does not comply with ADA accessibility and needs to be replaced with an ADA-compliant bathroom.

GENERAL PLAN Goals and Policies: Community Services and Facilities CSF 6-17: Continue to support the West County Museum and the Luther Burbank Experiment Farm.

Community Services and Facilities CSF 2-21: Continue to provide support to local non-profits providing community recreational services on City-owned land operated by the non-profits, including Ives Pool, the Sebastopol Community Cultural Center, and the Burbank Experiment Farm.

						_	
EXPENDITURES	FY23-24 Estimated	2024-25	2025-26	2026-27	2027-28	2028-29	PROJECT TOTAL
9000 - Estimated Actual	18,700						0
9100 - Pre-construction		10,000					10,000
9200 - Construction			480,000				480,000
EXPENDITURE TOTALS	18,700	10,000	480,000				490,000
FUNDING SOURCES							
103-Bldg./Fac./Infr. Reserve							0
202-Measure M Parks	18,700	10,000	130,000				140,000
212-Park Improvement Fund			211,800				211,800
216-Community Dev. Grant (CDBG)			138,200				138,200
FUNDING TOTALS	18,700	10,000	480,000				490,000

Ives Park Pathway Replacement and ADA Upgrade (Segment 1)

Project No: 0416-95.00

Category Parks Projects

Project

Ives Park

Location:



DESCRIPTION: This project is removing and/or replacing the pathway that runs from the southwest picnic area, along Calder Creek, to the restroom facility in the park. A large section of the replaced pathway will be designed to accommodate Public Works service vehicles to access the existing sewer line in the park. Tree removal and replacement work will occur in FY 2021-22 before the pathway construction occurs.

JUSTIFICATION: Several paved sections are in need of replacement due to potholes, unevenness, and lack of appropriate ADA access. The pathway is used for access to picnic areas and along the length of the trail, access for music events, playground access, pedestrian travel throughout the park, and for access near High Street where the new sculpture garden is being installed. This project has been modified from original plans to be consistent with the Ives Park Master Plan (Option B).

GENERAL PLAN Goals and Policies: Community Services and Facilities CSF 2-2: Ensure park and trail facilities are accessible to various segments of the population including: specific age groups, persons with special physical requirements, and groups interested in particular activities.

EXPENDITURES	FY23-24 Estimated	2024-25	2025-26	2026-27	2027-28	2028-29	PROJECT TOTAL
9000 - Estimated Actual	131,000						0
EXPENDITURE TOTALS	131,000						0
FUNDING SOURCES							
202-Measure M Parks	36,229						0
212-Park Improve Fund (Prop 68)	82,771						0
511-Sewer Capital Fund	12,000						0
FUNDING TOTALS	131,000						0

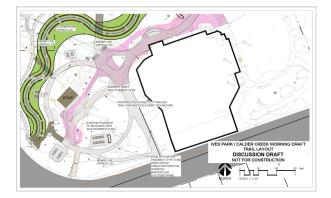
Ives Park Master Plan Implementation Phase 2

Project No: 0420-22.05

Category Parks Projects

Project Ives Park

Location:



DESCRIPTION: Phase 2 is the preliminary engineering and cost estimating for the implementation of the Ives Park Master Plan. Preliminary engineering and planning work for the Calder Creek re-naturalization includes channel geometry analysis and creek hydraulic modeling, as well as a desktop environmental constraints analysis. An intersection modification plan may be prepared by the City's traffic engineering consultant if Council chooses to modify the intersection at Jewell Ave. and Willow St. This work will provide information for the Phase 3 design work (future) and competitively apply for a grant for the construction.

JUSTIFICATION: Phase 1 work is a study of the Calder Creek Streambed Re-naturalization at Ives Park (CIP project #0420-20.08) and completed in FY 2021-22. Phase 1 included a hydrology study. Concept plan options were completed and Council selected Ives Park Master Plan (Option B) and included realignment of Calder Creek.

GENERAL PLAN Goals and Policies: Conservation and Open Space COS 3-3: Support rehabilitation of any culverted or open existing channelized waterways, as feasible, to remove concrete linings and allow for a connection between the stream channel and the natural water table. Avoid creating additional culverted or open channelized waterways, unless no other alternative is available to protect human health, safety, and welfare.

EXPENDITURES	FY23-24 Estimated	2024-25	2025-26	2026-27	2027-28	2028-29	PROJECT TOTAL
9100 - Pre-construction			62,000				62,000
9200 - Construction							0
EXPENDITURE TOTALS			62,000				62,000
FUNDING SOURCES							
000-Unfunded			62,000				62,000
FUNDING TOTALS			62,000				62,000

Trail connection from Tomodachi Park to the west property line

Project No: 0423-20.10

Category Parks Projects

Project Tomodachi Park next to Park Village

Location:



DESCRIPTION:

Provide a trail connecting Tomodachi Park and the Laguna Preserve to the Rodota Trail extension and downtown areas. This first phase is to prepare a concept design to seek future funding for this project. A new sidewalk has been constructed by the Barlow Townhomes developer that runs from the connector trail across the new 6736 Sebastopol Ave townhome development to the western edge of Park Village. This extension would continue from that point northeast to Tomadachi Park.

JUSTIFICATION: This trail connection will provide an pedestrian and bicycle access alternative to the sidewalk along Highway 12 from downtown to Tomodachi Park and Park Village.

GENERAL PLAN Goals and Policies: Circulation CIR 1-2: Ensure that the City's circulation network is a well-connected system of streets, roads, sidewalks, multi-use trails, routes, and paths that effectively accommodates vehicular and non-vehicular traffic in a manner that considers the context of surrounding land uses and the needs of all roadway users.

EXPENDITURES	FY23-24 Estimated	2024-25	2025-26	2026-27	2027-28	2028-29	PROJECT TOTAL
9100 - Pre-construction			25,000				25,000
9200 - Construction				60,000			60,000
EXPENDITURE TOTALS			25,000	60,000			85,000
FUNDING SOURCES							
212-Park Improvement Fund			25,000	60,000			85,000
FUNDING TOTALS			25,000	60,000			85,000

Ives Park Pathway Replacement and ADA Upgrade (Segment 2)

Project No: 0425-23.07

Category Parks Projects

Project

Ives Park

Location:



DESCRIPTION: This project is removing and/or replacing the pathway that runs from the restroom facility along Calder Creek to High Street. Staff will be researching grant opportunities to implement this project.

JUSTIFICATION: This work will continue the pathway replacement that will be completed under the Segment 1 work which runs from the southwest picnic area to the restroom facility. The design will not commence until after the Ives Park Master Plan Phase 2 is completed to ensure consistency with the plan.

GENERAL PLAN Goals and Policies: Community Services and facilities CSF 2-2: Ensure park and trail facilities are accessible to various segments of the population including: specific age groups, persons with special physical requirements, and groups interested in particular activities.

EXPENDITURES	FY23-24 Estimated	2024-25	2025-26	2026-27	2027-28	2028-29	PROJECT TOTAL
9100 - Pre-construction			25,000				25,000
9200 - Construction			140,000				140,000
EXPENDITURE TOTALS			165,000				165,000
FUNDING SOURCES							
000-Unfunded			165,000				165,000
202-Measure M Parks							0
FUNDING TOTALS			165,000				165,000

Category Summary Report

5 - Paving Projects

		FY23-24 Estimated	2024-25	2025-26	2026-27	2027-28	2028-29	TOTALS
PROJECT TIT	ΓLE							
0513-74.09	Bodega Avenue Bike Lanes and Pavement Rehabilitation Phase 1	1,441,509	5,000					5,000
0514-22.06	Bodega Avenue Bike Lanes and Pavement Rehabilitation Phase 2	22,500	50,000	2,576,000				2,626,000
0520-22.09	Citywide Pavement Repairs and Repaving Program				100,000	500,000	500,000	1,100,000
	, ,	1,464,009	55,000	2,576,000	100,000	500,000	500,000	3,731,000
PROJECT FU	INDING SOURCES							
000	Unfunded					300,000	500,000	800,000
123	Pavement Reserve Fund	109,721	55,000					55,000
201	Measure M Transportation	275,934		136,000				136,000
211	Transp Grant - OBAG2	1,078,354						
211	Transp Grant - Go Sonoma (SCTA)			2,240,000				2,240,000
217	SB 1 Road Maintenance & Rehab			200,000	100,000	200,000		500,000
		1,464,009	55,000	2,576,000	100,000	500,000	500,000	3,731,000

Bodega Avenue Bike Lanes and Pavement Rehabilitation Phase 1

Project No: 0513-74.09

Category Paving Projects

Project Bodega Avenue from High Street to

Location: Robinson Rd/Nelson Way



DESCRIPTION: Phase 1 is for adding bicycle lanes and repaving Bodega Avenue from High Street to Robinson Road/Nelson Way. Due to funding constraints, this project was split into two phases (High Street to Nelson; Nelson Way to Pleasant Hill). This Phase 1 project includes the installation of bike lanes and pavement resurfacing. The project is complete but there will need to be a final report to Caltrans as well as reimbursement request that will occur July/August 2024.

JUSTIFICATION: Bodega Avenue paving is deteriorated and needs resurfacing. The City was awarded an OBAG2 grant of up to \$1,195,000 for construction with a 11.47% match.

GENERAL PLAN Goals and Policies: Circulation CIR 1-11: Provide high quality regular maintenance for existing and future transportation facilities including streets, sidewalks, and paths.

EXPENDITURES	FY23-24 Estimated	2024-25	2025-26	2026-27	2027-28	2028-29	PROJECT TOTAL			
9000 - Estimated Actual	1,441,509						0			
9001 - Construction/Inspection		5,000					5,000			
EXPENDITURE TOTALS	1,441,509	5,000					5,000			
FUNDING SOURCES										
123-Pavement Reserve Fund	87,221	5,000					5,000			
201-Measure M Transportation	275,934						0			
211-Transp Grant - OBAG2	1,078,354						0			
FUNDING TOTALS	1,441,509	5,000					5,000			

Bodega Avenue Bike Lanes and Pavement Rehabilitation Phase 2

Project No: 0514-22.06

Category Paving Projects

Project Bodega Ave. Nelson/Robinson Rd. to

Location: Pleasant Hill Rd.



DESCRIPTION: Phase 2 is for installing bike lanes and repaving Bodega Avenue from Robinson Rd./Nelson Way to Pleasant Hill Road. Due to funding constraints, this project was split into two phases with Phase 1 being High Street to Robinson/Nelson and Phase 2 continuing on to Pleasant Hill Road. Due to the extremely poor condition of the road in this Phase 2 section, the roadbed will need to be reconstructed rather than overlayed. Because of the size of the project, a constructibility review and a review of the Engineer's Estimate and necessary modificiations to the Plans are planned for FY 24/25.

JUSTIFICATION: Bodega Avenue paving is deteriorated and needs resurfacing. The work also includes addition of bicycle lanes along Bodega Avenue. Due to environmental constraints, there may be a short section in front of Burbank Experimental Farm where bicycle sharrows will be painted in lieu of a bike lane. City applied for and awarded a Go Sonoma transportation grant for a maximum amount of \$2.24 million for the construction and inspection. The City's minimum local match is 15% of the grant.

GENERAL PLAN Goals and Policies: Circulation CIR 1-11: Provide high quality regular maintenance for existing and future transportation facilities including streets, sidewalks, and paths.

EXPENDITURES	FY23-24 Estimated	2024-25	2025-26	2026-27	2027-28	2028-29	PROJECT TOTAL
9000 - Estimated Actual	22,500						0
9100 - Pre-construction		50,000					50,000
9200 - Construction			2,576,000				2,576,000
EXPENDITURE TOTALS	22,500	50,000	2,576,000				2,626,000
FUNDING SOURCES							
000-Unfunded							0
123-Pavement Reserve Fund	22,500	50,000					50,000
201-Measure M Transportation			136,000				136,000
211-Transp Grant - Go Sonoma (SCTA)			2,240,000				2,240,000
213-Traffic Impact Fee Fund (TIF)							0
217-SB 1 Road Maintenance & Rehab			200,000				200,000
FUNDING TOTALS	22,500	50,000	2,576,000				2,626,000

Citywide Pavement Repairs and Repaving Program

Project No: 0520-22.09

Category Paving Projects

Project Various city streets

Location:



DESCRIPTION: Repairs, repaving and rehabilitation of various streets. The preliminary list of streets are: Palm Ave., Western Ave., Jewell Ave., Live Oak Ave., South Ave. Strout St., Washington Ave. Other streets may be added based on the City's Pavement Management Program report and Council direction. The final streets to be selected will be prioritized given final funding availability. Staff is continuing to pursue grant funding for this project.

JUSTIFICATION: The listed streets are based on the City's 2023 Pavement Management Program and focuses on streets with a very low pavement condition index. The project is the rehabilitation of various streets in the City with the goal to maintain the City's existing PCI at 55. No planned replacement projects in years 1 and 2 due to Bodega Avenue paving project (phase 1 and 2) in those years.

GENERAL PLAN Goals and Policies: Circulation CIR 1-11: Provide high quality regular maintenance for existing and future transportation facilities including streets, sidewalks, and paths.

EXPENDITURES	FY23-24 Estimated	2024-25	2025-26	2026-27	2027-28	2028-29	PROJECT TOTAL
9100 - Pre-construction				100,000			100,000
9200 - Construction					500,000	500,000	1,000,000
EXPENDITURE TOTALS				100,000	500,000	500,000	1,100,000
FUNDING SOURCES							
000-Unfunded					300,000	500,000	800,000
123-Pavement Reserve Fund							0
217-SB 1 Road Maintenance & Rehab				100,000	200,000		300,000
FUNDING TOTALS				100,000	500,000	500,000	1,100,000

Category Summary Report

6 - Sewer/Wastewater Projects

		FY23-24 Estimated	2024-25	2025-26	2026-27	2027-28	2028-29	TOTALS
PROJECT TIT	TLE .							
0604-37.00	Zimpher Creek Sewer Relocation Part 1 - Covert Lane Rerouting		32,000	1,000	222,000			255,000
0610-70.00	Zimpher Creek Sewer Relocation Part 2 - West End				115,200	1,000	604,500	720,700
0611-80.00	Zimpher Creek Sewer Relocation Part 3 - Repairs at East End					31,000	31,000	62,000
0615-21.01	Parquet Street Sewer Line Replacement (combined City project #1000-19.01)	530,000						
0615-23.04	Sewer System Master Plan Update			132,000				132,000
0616-24.08	Wastewater System Replacement Program				300,000	300,000	300,000	900,000
	<u> </u>	530,000	32,000	133,000	637,200	332,000	935,500	2,069,700
PROJECT FU	INDING SOURCES							
511	Sewer Capital Fund	530,000	32,000	133,000	637,200	332,000	935,500	2,069,700
		530,000	32,000	133,000	637,200	332,000	935,500	2,069,700

Zimpher Creek Sewer Relocation Part 1 - Covert Lane Rerouting

Project No: 0604-37.00

Category Sewer/Wastewater Projects

Project Zimpher Creek Sewer Line, Covert Lane

Location: to Healdsburg Ave



DESCRIPTION: Reduce flows to the Zimpher Creek sewer main by rerouting the flows from Covert Lane to Healdsburg Avenue. The project consists of a new 8-inch sewer, approximately 250 LF, which allows for gravity flow.

JUSTIFICATION: The Zimpher Creek sewer line is due for replacement and should be relocated away from the Creek bed. The rerouting to Covert Lane sewer utility will allow for reduced flows to the Zimpher Creek sewer main.

EXPENDITURES	FY23-24 Estimated	2024-25	2025-26	2026-27	2027-28	2028-29	PROJECT TOTAL				
9100 - Pre-construction		32,000	1,000				33,000				
9200 - Construction				222,000			222,000				
EXPENDITURE TOTALS		32,000	1,000	222,000			255,000				
FUNDING SOURCES											
511-Sewer Capital Fund		32,000	1,000	222,000			255,000				
FUNDING TOTALS		32,000	1,000	222,000			255,000				

Zimpher Creek Sewer Relocation Part 2 - West End

Project No: 0610-70.00

Category Sewer/Wastewater Projects

Project Zimpher Creek from Zimpher Road to

Location: Murphy Avenue



DESCRIPTION: This project consists of the Zimpher Creek sewer main relocation and/or replacement. Year 1 is to finalize the pre-design and select a project alternative such as cast-in-place (CIPP) or open-cut trenching. Year 1 budget also includes CCTV reconnaissance. Once an alternative is selected, the design can be performed, with construction commencing in Year 2 and continuing in Year 3. For purposes of this estimate, it is assumed that the CIPP alternative is selected.

JUSTIFICATION: The Zimpher Creek sewer line is due for replacement and should be relocated away from the Creek bed.

EXPENDITURES	FY23-24 Estimated	2024-25	2025-26	2026-27	2027-28	2028-29	PROJECT TOTAL
9100 - Pre-construction				115,200	1,000		116,200
9200 - Construction						604,500	604,500
EXPENDITURE TOTALS				115,200	1,000	604,500	720,700
FUNDING SOURCES							
511-Sewer Capital Fund				115,200	1,000	604,500	720,700
FUNDING TOTALS				115,200	1,000	604,500	720,700

Zimpher Creek Sewer Relocation Part 3 - Repairs at East End

Project No: 0611-80.00

Category Sewer/Wastewater Projects

Project Zimpher Creek Sewer from Murphy

Location: Avenue to Huntly Street



DESCRIPTION: This project consists of repairs to the sewer system along Zimpher Creek east of Murphy Avenue. Repairs include waterproofing of manholes and sewer mains, and replacement of sewer sections of pipe. The first phase is for the pre-design to determine level of repairs and develop preliminary cost estimate.

JUSTIFICATION: The Zimpher Creek sewer line is due for replacement and should be relocated away from the Creek bed.

EXPENDITURES	FY23-24 Estimated	2024-25	2025-26	2026-27	2027-28	2028-29	PROJECT TOTAL
9100 - Pre-construction					31,000	31,000	62,000
9200 - Construction							0
EXPENDITURE TOTALS					31,000	31,000	62,000
FUNDING SOURCES							
511-Sewer Capital Fund					31,000	31,000	62,000
FUNDING TOTALS					31,000	31,000	62,000

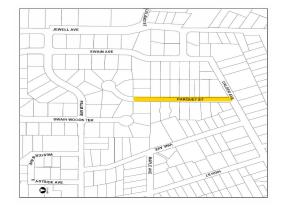
Parquet Street Sewer Line Replacement (combined City project #1000-19.01)

Project No: 0615-21.01

Category Sewer/Wastewater Projects

Project Parquet Street

Location:



DESCRIPTION: Replacement of approximately 850 lineal feet of 6-inch sewer main on Parquet Street. This work includes slurry seal of Parquet Street that is affected by the sewer line replacement work. The work is being completed with the Parquet Street Water Main Replacement project #0818-20.09

JUSTIFICATION: Replacement of leaking and aged sewer line.

EXPENDITURES	FY23-24 Estimated	2024-25	2025-26	2026-27	2027-28	2028-29	PROJECT TOTAL
9000 - Estimated Actual	530,000						0
EXPENDITURE TOTALS	530,000						0
FUNDING SOURCES							
511-Sewer Capital Fund	530,000						0
FUNDING TOTALS	530,000						0

Sewer System Master Plan Update

Project No: 0615-23.04

Category Sewer/Wastewater Projects

Project Citywide

Location:



DESCRIPTION: This project will update the 2005 Sewer System Master Plan. The plan will include system capacity analysis and identify deficiencies in sewer system that could result in sewer overflows. The master plan will identify a Capital Improvement Program to upgrade system deficiencies and will include maintenance repair and replacement projects identified in Public Works' ongoing CCTV investigations.

JUSTIFICATION: Master plans should be updated every 5 years and the sewer master plan was last updated in 2005.

GENERAL PLAN Goals and Policies: Community Services and Facilities CSF 1-5: Require development, infrastructure, and long-term planning projects to be consistent with all applicable City infrastructure plans, including the Water Master Plan, the Sabtary Sewer System Utility Master Plan, Stormwater Management Plan and the Capital Improvement Program.

						_	
EXPENDITURES	FY23-24 Estimated	2024-25	2025-26	2026-27	2027-28	2028-29	PROJECT TOTAL
9100 - Pre-construction			132,000				132,000
EXPENDITURE TOTALS			132,000				132,000
FUNDING SOURCES							
511-Sewer Capital Fund			132,000				132,000
FUNDING TOTALS			132,000				132,000

Wastewater System Replacement Program

Project No: 0616-24.08

Category Sewer/Wastewater Projects

Project Citywide

Location:

DESCRIPTION: This program is the ongoing replacement of sewer lines and related appurtenances.

JUSTIFICATION: The City's wastewater system is severely aged and needs to be systematically replaced in order to minimize leaks, ruptures and emergency repairs of failing lines.

GENERAL PLAN Goals and Policies: Community Services and Facilities CSF 1-5: Require development, infrastructure, and long-term planning projects to be consistent with all applicable City infrastructure plans, including the Water Master Plan, the Sanitary Sewer System Utility Master Plan, Stormwater Management Plan, and the Capital Improvement Program.

EXPENDITURES	FY23-24 Estimated	2024-25	2025-26	2026-27	2027-28	2028-29	PROJECT TOTAL
9100 - Pre-construction				45,000	45,000	45,000	135,000
9200 - Construction				255,000	255,000	255,000	765,000
EXPENDITURE TOTALS				300,000	300,000	300,000	900,000
FUNDING SOURCES							
511-Sewer Capital Fund				300,000	300,000	300,000	900,000
FUNDING TOTALS				300,000	300,000	300,000	900,000

Category Summary Report

7 - Stormwater and Flood Mitigation Projects

		FY23-24 Estimated	2024-25	2025-26	2026-27	2027-28	2028-29	TOTALS
PROJECT TIT	TLE .							
0701-34.00	Calder Creek Storm Drain and Outfall Maintenance				260,000	1,125,000		1,385,000
0702-51.00	Zimpher Creek Storm Drain and Outfall Maintenance			75,000	405,000			480,000
0710-64.00	Morris Street Outfall Maintenance			90,000				90,000
0711-23.05	NEW: Flood Resiliency Master Plan		170,000					170,000
0712-23.06	NEW: Community Cultural Center Master Plan		85,000					85,000
0713-24.09	NEW: Fire-related Building Improvements at Community Cultural Center		70,000					70,000
			325,000	165,000	665,000	1,125,000		2,280,000
PROJECT FU	NDING SOURCES							
000	Unfunded			165,000	665,000	1,125,000		1,955,000
127	2019 Flood Mitig Earmark		325,000					325,000
			325,000	165,000	665,000	1,125,000		2,280,000

Calder Creek Storm Drain and Outfall Maintenance

Project No: 0701-34.00

Category Stormwater and Flood Mitigation

Projects

Project Calder Creek Storm Drain - Ives Park to

Location: Joe Rodota trail



DESCRIPTION: This project is a multi-year effort including a Maintenance Study to identify the maintenance activities for the storm drain and outfall, priorities, and estimated costs. A "desktop" environmental analysis is being conducted in FY 22/23 to help inform the environmental constraints. FY 23/24 is the commencement of the CEQA documentation and preparation of the cost estimate that will be needed to research grant funding. The permitting and construction will be started in FY 24/25, assuming the grant funding is secured.

JUSTIFICATION: The City maintains a storm drain system on Calder Creek between Ives Memorial Park and a storm drain outfall just past Petaluma Avenue near the Joe Rodota Trail. The Calder Creek drainage system conveys stormwater to the Laguna and is nearly silted up. Multiple permits are required in order to do any work in the waterway. The City has stormwater outfalls and Calder Creek is the highest priority for maintenance.

GENERAL PLAN Goals and Policies: Safety SA 2-6: Maintain unobstructed water flow in the storm drainage system.

EXPENDITURES	FY23-24 Estimated	2024-25	2025-26	2026-27	2027-28	2028-29	PROJECT TOTAL
9100 - Pre-construction				260,000			260,000
9200 - Construction					1,125,000		1,125,000
EXPENDITURE TOTALS				260,000	1,125,000		1,385,000
FUNDING SOURCES							
000-Unfunded				260,000	1,125,000		1,385,000
100-General Fund							0
127-2019 Flood Mitig Earmark							0
FUNDING TOTALS				260,000	1,125,000		1,385,000

Zimpher Creek Storm Drain and Outfall Maintenance

Project No: 0702-51.00

Category Stormwater and Flood Mitigation

Projects

Project Brookhaven and Zimpher Creek

Location:



DESCRIPTION: This project is a multi-year effort including a Maintenance Study to identify the maintenance activities for the storm drain and outfall, priorities, and estimated costs. A "desktop" environmental analysis is being conducted in FY 22/23 to help inform the environmental constraints. FY 23/24 is the commencement of the CEQA documentation. The preparation of the cost estimate that will be needed to research grant funding will be conducted in FY 24/25. The permitting and construction will be started in FY 25/26, assuming the grant funding is secured.

JUSTIFICATION: Zimpher Creek outfall is silted in and needs maintenance. Upstream of the outfall is the Valentine Avenue storm drain and that section of pipe is also silted in and some sections may need repair or replacement.

GENERAL PLAN Goals and Policies: Safety SA 2-6: Maintain unobstructed water flow in the storm drainage system.

EXPENDITURES	FY23-24 Estimated	2024-25	2025-26	2026-27	2027-28	2028-29	PROJECT TOTAL
9100 - Pre-construction			75,000	80,000			155,000
9200 - Construction				325,000			325,000
EXPENDITURE TOTALS			75,000	405,000			480,000
FUNDING SOURCES							
000-Unfunded			75,000	405,000			480,000
100-General Fund							0
127-2019 Flood Mitig Earmark							0
FUNDING TOTALS			75,000	405,000			480,000

Morris Street Outfall Maintenance

Project No: 0710-64.00

Category Stormwater and Flood Mitigation

Projects

Project Morris Street near the Laguna

Location:



DESCRIPTION: This project is a multi-year effort starting with a Maintenance Study to identify the maintenance for the storm drain and outfall, priorities, and estimated costs. Future permit and maintenance costs will be identified when the Maintenance Study is completed.

JUSTIFICATION: The Morris Street outfall is obstructed by silt and vegetation which require cleaning and possible rehabilitation.

GENERAL PLAN Goals and Policies: Safety SA 2-6: Maintain unobstructed water flow in the storm drainage system.

EXPENDITURES	FY23-24 Estimated	2024-25	2025-26	2026-27	2027-28	2028-29	PROJECT TOTAL
9100 - Pre-construction			90,000				90,000
9200 - Construction							0
EXPENDITURE TOTALS			90,000				90,000
FUNDING SOURCES							
000-Unfunded			90,000				90,000
100-General Fund							0
127-2019 Flood Mitig Earmark							0
FUNDING TOTALS			90,000				90,000

NEW: Flood Resiliency Master Plan

Project No: 0711-23.05

Category Stormwater and Flood Mitigation

Projects

Project Citywide

Location:



DESCRIPTION: This master plan document is a flood control management plan that will identify flood areas and develop a Capital Improvement Program (CIP) for managing and mitigating flooding that occurs in the Calder Creek and the Laguna area. This plan would expand the 2D hydraulic and hydroloy model developed for Calder Creek to other parts of the City using the existing storm drain mapping. The plan would need to apply the new Sonoma Water Hydrology standards.

JUSTIFICATION: Various areas routinely flood, particularly along Calder Creek and the Laguna area. This work will help support future grant funding applications for flood control and mitigation projects.

GENERAL PLAN Goals and Policies: Safety SA-2: Reduce risks to human life, property and public services associated with flood hazards.

EXPENDITURES	FY23-24 Estimated	2024-25	2025-26	2026-27	2027-28	2028-29	PROJECT TOTAL
9100 - Pre-construction		170,000					170,000
EXPENDITURE TOTALS		170,000					170,000
FUNDING SOURCES							
127-2019 Flood Mitig Earmark		170,000					170,000
FUNDING TOTALS		170,000					170,000

NEW: Community Cultural Center Master Plan

Project No: 0712-23.06

Category Stormwater and Flood Mitigation

Projects

Project 390 Morris St.

Location:



DESCRIPTION: The master plan will consider flood mitigation and flood proofing alternatives and costs for long range flood mitigation projects. The plan will also include a list of short term flood repairs from previous flood damages to continue to keep the existing building operational.

JUSTIFICATION: The Sebastopol Community Cultural Center Master Plan (SCCC) is located in a floodplain and routinely floods. The plan will serve as a long range master plan to determine alternatives such as long term flood mitigation improvements or relocating to a different location not in a floodplain.

GENERAL PLAN Goals and Policies: Community Services and Facilities CSF 6-16: Support improvements to, expansion of, or replacement of the Sebastopol Community Cultural Center to address flood issues, and to improve services and facilities available to the community in order to enhance the quality of life for all City residents through the provision of quality community services and facilities.

						_	
EXPENDITURES	FY23-24 Estimated	2024-25	2025-26	2026-27	2027-28	2028-29	PROJECT TOTAL
9100 - Pre-construction		85,000					85,000
EXPENDITURE TOTALS		85,000					85,000
FUNDING SOURCES							
127-2019 Flood Mitig Earmark		85,000					85,000
FUNDING TOTALS		85,000					85,000

NEW: Fire-related Building Improvements at Community Cultural Center

Project No: 0713-24.09

Category Stormwater and Flood Mitigation

Projects

Project 39

390 Morris Street

Location:



DESCRIPTION: Replacement of flood-damaged dry walls and acoustical ceiling panels, insulation, thermal and moisture protection, and related work.

JUSTIFICATION: The walls and ceiling panels were damaged during the 2019 Flood event and are no longer fire-rated. The walls and ceiling panels will need to be repaired/replaced in order to continue operational use of the building.

GENERAL PLAN Goals and Policies: Community Services and Facilities CSF 6-16: Support improvements to, expansion of, or replacement of the Sebastopol Community Cultural Center to address flood issues, and to improve services and facilities available to the community in order to enhance the quality of life for all City residents through the provision of quality community services and facilities.

EXPENDITURES	FY23-24 Estimated	2024-25	2025-26	2026-27	2027-28	2028-29	PROJECT TOTAL
9200 - Construction		70,000					70,000
EXPENDITURE TOTALS		70,000					70,000
FUNDING SOURCES							
127-2019 Flood Mitig Earmark		70,000					70,000
FUNDING TOTALS		70,000					70,000

Category Summary Report

8 - Water Projects

		FY23-24 Estimated	2024-25	2025-26	2026-27	2027-28	2028-29	TOTALS
PROJECT TIT	ΓLE							
0819-21.01	Parquet Street Water Line Replacement (combined City project #1000-21.01)	530,000						
0821-23.09	NEW: Water System Master Plan Update		120,000					120,000
0822-24.06	Well 4 Replacement			400,000	2,600,000			3,000,000
0823-24.07	Water System Replacement Program			300,000	300,000	300,000	600,000	1,500,000
	-	530,000	120,000	700,000	2,900,000	300,000	600,000	4,620,000
PROJECT FU	INDING SOURCES							
000	Unfunded			400,000	2,600,000			3,000,000
501	Water Capital Fund	530,000	120,000	300,000	300,000	300,000	600,000	1,620,000
		530,000	120,000	700,000	2,900,000	300,000	600,000	4,620,000

Parquet Street Water Line Replacement (combined City project #1000-21.01)

Project No: 0819-21.01

Category Water Projects

Project

Parquet Street

Location:



DESCRIPTION: Replace approximately 800 lineal feet of 6-inch water line on Parquet Street. This work includes slurry seal of Parquet Street that is affected by the water line replacement work. The work is being completed with the Parquet Street Sewer Line Replacement project #0615-21.01).

JUSTIFICATION: Replace leaking water lines and lead services.

GENERAL PLAN Goals and Policies: Community Services and Facilities CSF 1-5: Require development, infrastructure, and long-term planning projects to be consistent with all applicable City infrastructure plans, including the Water Master Plan, the Sanitary Sewer System Utility Master Plan, Stormwater Management Plan, and the Capital Improvement Program.

EXPENDITURES	FY23-24 Estimated	2024-25	2025-26	2026-27	2027-28	2028-29	PROJECT TOTAL
9000 - Estimated Actual	530,000						0
EXPENDITURE TOTALS	530,000						0
FUNDING SOURCES							
501-Water Capital Fund	530,000						0
FUNDING TOTALS	530,000						0

NEW: Water System Master Plan Update

Project No: 0821-23.09

Category Water Projects

Project

Citywide

Location:



DESCRIPTION: This project will update the 2005 Water System Master Plan. The plan will include a hydraulic modeling and system capacity analysis for the entire city and identify a Capital Improvement Program to upgrade system deficiencies.

JUSTIFICATION: Master plans should be updated every 5 years and the water master plan was last conducted in 2005.

GENERAL PLAN Goals and Policies: Community Services and Facilities CSF 1-5: Require development, infrastructure, and long-term planning projects to be consistent with all applicable City infrastructure plans, including the Water Master Plan, the Sanitary Sewer System Utility Master Plan, Stormwater Management Plan and the Capital Improvement Program.

EXPENDITURES	FY23-24 Estimated	2024-25	2025-26	2026-27	2027-28	2028-29	PROJECT TOTAL
9100 - Pre-construction		120,000					120,000
EXPENDITURE TOTALS		120,000					120,000
FUNDING SOURCES							
501-Water Capital Fund		120,000					120,000
FUNDING TOTALS		120,000					120,000

Well 4 Replacement

Project No: 0822-24.06

Category Water Projects

Project Peta

Petaluma Avenue at Palm Avenue

Location:



DESCRIPTION: Replacement of the City's municipal Well #4 that has groundwater that has been contaminated and is required to be replaced. The City will be looking for outside financing (such as a revenue bond) for this project.

JUSTIFICATION: The well is currently being treated using a carbon filter system but this is only a temporary solution and the well will need to be replaced. The well currently provide drinking water to approximately half the city's population.

GENERAL PLAN Goals and Policies: Community Services and Facilities CSF 1-5: Require development, infrastructure, and long-term planning projects to be consistent with all applicable City infrastructure plans, including the Water Master Plan, and the Capital Improvement Program.

EXPENDITURES	FY23-24 Estimated	2024-25	2025-26	2026-27	2027-28	2028-29	PROJECT TOTAL
9100 - Pre-construction			400,000				400,000
9200 - Construction				2,600,000			2,600,000
EXPENDITURE TOTALS			400,000	2,600,000			3,000,000
FUNDING SOURCES							
000-Unfunded			400,000	2,600,000			3,000,000
501-Water Capital Fund							0
FUNDING TOTALS			400,000	2,600,000			3,000,000

Water System Replacement Program

Project No: 0823-24.07

Category Water Projects

Project Citywide

Location:

DESCRIPTION: This program is the ongoing replacement of water lines and related appurtenances.

JUSTIFICATION: The City's water system is severely aged and needs to be systematically replaced in order to minimize leaks, ruptures and emergency repairs of failing lines.

GENERAL PLAN Goals and Policies: Community Services and Facilities CSF 1-5: Require development, infrastructure, and long-term planning projects to be consistent with all applicable City infrastructure plans, including the Water Master Plan, the Sanitary Sewer System Utility Master Plan, Stormwater Management Plan, and the Capital Improvement Program.

EXPENDITURES	FY23-24 Estimated	2024-25	2025-26	2026-27	2027-28	2028-29	PROJECT TOTAL
9100 - Pre-construction			40,000	40,000	40,000	90,000	210,000
9200 - Construction			260,000	260,000	260,000	510,000	1,290,000
EXPENDITURE TOTALS			300,000	300,000	300,000	600,000	1,500,000
FUNDING SOURCES							
501-Water Capital Fund			300,000	300,000	300,000	600,000	1,500,000
FUNDING TOTALS			300,000	300,000	300,000	600,000	1,500,000

Category Summary Report

9 - Arts Projects

PROJECT TITLE

0901- Ned Kahn: "Sebastopol Spire" 0903- City Sponsorship of New Art

Project

PROJECT FUNDING SOURCES

203 Art-In-Lieu Fund

FY23-24 Estimated	2024-25	2025-26	2026-27	2027-28	2028-29	TOTALS
3,000	27,000	28,000				27,000 28,000
3,000	27,000	28,000				55,000
3,000 3,000						55,000 55,000

Ned Kahn: "Sebastopol Spire"

Project No: 0901-

Category Arts Projects

Project Laguna Preserve

Location:



DESCRIPTION: The Ned Kahn artwork "Sebastopol Spire" will be located along the Americorp Trail extension north of Sebastopol Avenue at the eastern entry to the City. In the prior year, Council authorized a budget of \$52,000 for this artwork to include \$45,000 for the Ned Kahn "Sebastopol Spire" art piece.

JUSTIFICATION: The funding for this project comes from the City's dedicated Art In-Lieu Fund, his public art piece will be paid for through dedicated Art In-Lieu Fund, and implements the City's Art in the community program.

GENERAL PLAN Goals and Policies: Community Design CD 4-6: Increase the presence of art in public spaces throughout the city.

EXPENDITURES	FY23-24 Estimated	2024-25	2025-26	2026-27	2027-28	2028-29	PROJECT TOTAL
9000 - Estimated Actual	3,000						0
9200 - Construction		27,000					27,000
EXPENDITURE TOTALS	3,000	27,000					27,000
FUNDING SOURCES							
203-Art-In-Lieu Fund	3,000	27,000					27,000
FUNDING TOTALS	3,000	27,000					27,000

City Sponsorship of New Art Project

Project No: 0903-

Category Arts Projects

Project

To be determined

Location:



DESCRIPTION:

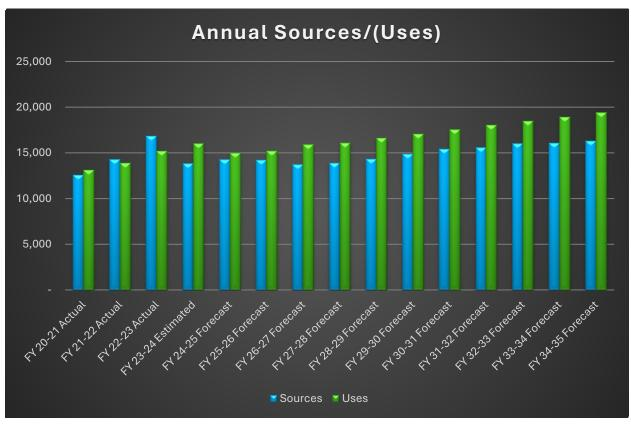
This project's Year 1 funding would provide funds to support the Public Art Committee's development of a new "call for artists" for a new public art piece, including advertising/outreach, and honorariums for the finalists in the selection process. It is anticipated that the art project would be commissioned in Year 2. The cost is not yet known and therefore "TBD" is shown in FY 2023-24.

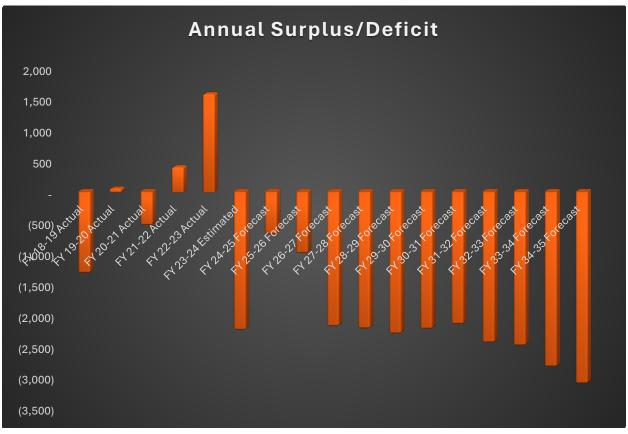
JUSTIFICATION: The funding for this project comes from the City's dedicated Art In-Lieu Fund and this public art piece will be paid for through dedicated Art In-Lieu Fund, and implements the City's Art in the community program.

GENERAL PLAN Goals and Policies: Community Design CD 4-6: Increase the presence of art in public spaces throughout the city.

EXPENDITURES	FY23-24 Estimated	2024-25	2025-26	2026-27	2027-28	2028-29	PROJECT TOTAL
9200 - Construction			28,000				28,000
EXPENDITURE TOTALS			28,000				28,000
FUNDING SOURCES							
000-Unfunded							0
203-Art-In-Lieu Fund			28,000				28,000
FUNDING TOTALS			28,000				28,000

FINANCIAL FORECAST GRAPH



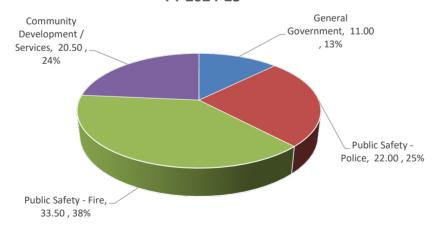


City of Sebastopol Gene	ral Fund F	oronot.															
City of Sepastopol Gene	erai Fund F	orecast															
(\$ in 000)	FY19	FY20	FY21	FY22	FY23	FY24	FY25	FY26	FY27	FY28	FY29	FY30	FY31	FY32	FY33	FY34	FY35
Property Tax	2,240	2,315	2,387	3,122	3,293	3,441	3,620	3,768	3,922	4,003	4,126	4,334	4,553	4,782	4,974	5,174	5,278
Sales Tax	2,131	1,908	2,226	2,393	2,365	2,277	2,284	2,330	2,252	2,232	2,324	2,421	2,521	2,563	2,605	2,518	2,496
Local Sales Taxes	2,000	1.878	2.228	2,423	2,353	2.259	2.280	2.346	2.267	2.247	2,340	2,437	2,538	2,580	2,623	2.535	2,513
UUT	703	670	698	734	851	856	877	924	949	975	1.002	1.030	1.058	1.087	1.117	1.148	1,179
TOT	632	518	402	504	544	506	519	549	537	565	610	627	644	646	664	649	684
Other Taxes	521	540	596	627	688	673	685	699	711	717	729	748	768	788	804	818	824
Intergovernmental	44	1,736	509	321	1,726	444	33	33	33	33	33	33	33	33	33	33	33
Building Permits	197	284	348	282	558	340	1,300	1,200	400	408	416	424	433	442	450	459	469
Fees & Charges	217	179	174	149	190	123	137	140	135	135	141	147	154	157	160	155	154
Other Revenue/Tfr In	814	845	446	827	1,300	426	808	433	438	443	449	454	459	464	470	475	481
Tfr In-Sewer Loan	-	-	-	-	-	-	-	-	240	240	240	240	240	-	-	-	-
Tfr In-Pension Trust	-	-	-	-	-	-	-	-	-	-	-	-	-	-	-	-	-
Cost Allocation	2,219	2,541	2,591	2,904	2,960	2,476	1,762	1,801	1,842	1,883	1,926	1,969	2,013	2,059	2,105	2,152	2,201
Total Revenue	11,717	13,412	12,605	14,286	16,828	13,819	14,304	14,223	13,726	13,883	14,336	14,864	15,414	15,599	16,004	16,116	16,313
Salaries	3,763	4,009	4,058	3,921	3,987	4,508	4,516	4,311	4,451	4,595	4,745	4,899	5,058	5,223	5,392	5,568	5,749
Part-time	402	423	334	344	415	62	35	36	36	37	38	39	39	40	41	42	43
Overtime	199	143	353	389	431	299	229	236	243	250	258	266	273	282	290	299	308
Pension	986	1,372	1,582	1,646	1,574	1,682	1,776	2,048	2,148	2,246	2,426	2,481	2,549	2,613	2,634	2,642	2,653
Health/OPEB	630	827	892	893	870	965	1,174	1,209	1,245	1,282	1,320	1,359	1,400	1,441	1,484	1,528	1,574
Other Personnel	560	786	958	933	888	1,050	947	972	998	1,025	1,052	1,080	1,109	1,139	1,169	1,200	1,232
Vacancy Savings	-	-	-	-	-	-	-	(352)	(365)	(377)	(394)	(405)	(417)	(429)	(440)	(451)	(462)
Subtotal Personnel	6,539	7,560	8,178	8,127	8,164	8,566	8,677	8,459	8,757	9,059	9,445	9,719	10,012	10,308	10,570	10,828	11,096
Services & Supplies	2,034	2,240	2,782	3,147	3,384	3,628	4,241	4,347	4,455	4,567	4,681	4,798	4,918	5,041	5,167	5,296	5,428
Liability Insurance	233	439	504	524	571	651	638	654	670	687	704	721	739	758	777	796	816
Utilities	254	263	272	300	341	280	456	468	479	491	504	516	529	542	556	570	584
Contributions	287	327	262	440	580	268	65	66	68	70	72	73	75	77	79	81	83
G&A Expense	621	705	748	740	770		-		-	-	-	-	-	-	-		-
Fire District/Contract	ï	-	-	-			-		-	-	-	ı	-	-		-	-
Debt Service	172	172	179	136	254	208	446	446	389	111	86	86	86	86	86	86	86
Capital/Tfrs Out	2,897	1,650	226	467	1,176	1,361	180	184	189	194	198	203	209	214	219	225	230
Tfr Out-Sewer Loan	-	-	-	-	-	1,100	-	-	-	-	-	-	-	-	-	-	-
Budget Additions	-	-	-	-	-	-	300	600	900	923	946	969	993	1,018	1,044	1,070	1,097
Budget Reductions	-	-	-	-	-	-	-	-	-	-	-	-	-	-	-	-	-
Total Expense	13,037	13,357	13,152	13,881	15,240	16,061	15,002	15,224	15,907	16,101	16,635	17,087	17,562	18,044	18,498	18,952	19,420
Net Annual	(1,320)	55	(548)	406	1,587	(2,242)	(698)	(1,001)	(2,181)	(2,218)	(2,300)	(2,223)	(2,147)	(2,445)	(2,494)	(2,836)	(3,108)
Balance Sheet Adjusts	(93)	177	(519)	1,090	-	(1,039)	-	-	-	-	-	-	-	-	-	-	-
Beginning Balance	6,396	4,983	5,216	4,148	5,644	7,231	3,950	3,253	2,252	70	(2,148)	(4,448)	(6,671)	(8,818)	(11,263)	(13,757)	(16,593)
Ending Balance (100)	4,983	5,216	4,148	5,644	7,231	3,950	3,253	2,252	70	(2,148)	(4,448)	(6,671)	(8,818)	(11,263)	(13,757)	(16,593)	(19,701)
less: Commit/Assign	29	1,263	1,204	2,193	1,423	384	384	384	384	384	384	384	384	384	384	384	384
Unassigned Balance	4,955	3,953	2,944	3,451	5,809	3,567	2,869	1,868	(313)	(2,531)	(4,831)	(7,054)	(9,202)	(11,647)	(14,141)	(16,977)	(20,084)
Unassign as % of Exp	38.0%	29.6%	22.4%	24.9%	38.1%	22.2%	19.1%	12.3%	-2.0%	-15.7%	-29.0%	-41.3%	-52.4%	-64.5%	-76.4%	-89.6%	-103.4%
check	-	-	-	-	-	-	-	-	-	-	-	-	-	-	-	-	-

CITY OF SEBASTOPOL FULL-TIME / PART-TIME EQUIVALENT BY FUNCTION LAST FIVE FISCAL YEARS

As of June 30, 2021 2024 2025 **Function** 2022 2023 **General Government** City Council 6.00 6.00 6.00 6.00 5.00 2.00 2.00 2.00 Administrative 1.75 2.00 4.00 4.00 4.00 4.00 4.00 Administrative Services (Finance) **Public Safety Police Protection** 20.75 21.00 22.00 21.00 22.00 Police Protection - Reserves 3.00 3.00 3.00 2.00 Fire Protection 2.50 2.50 3.50 3.50 3.50 32.00 Fire Protection - Volunteers 32.00 31.00 31.00 30.00 **Community Development / Services Planning** 3.00 3.00 3.00 3.00 3.00 **Building Inspection** 1.50 1.50 1.50 1.50 1.50 Engineering 1.75 2.00 2.25 2.25 2.25 **Public Works** 12.75 13.00 14.00 13.75 13.75 Total 89.25 89.75 92.25 90.00 87.00

FULL TIME / PART TIME EQUIVALENT BY FUNCTION FY 2024-25



FULL TIME (FTE) STAFFING SUMMARY (AUTHORIZED)

Allocated Staffing	FY 2023-24 Adjusted	Add	Delete	Adjustment	FY 24-25 Adopted
Anotated Starring	Aujusteu	Auu	Delete	Aujustillelit	Adopted
City Council					
Council Members	5				5
Video Recorder	1		-1		0
Total	6	0	-1	0	5
City Manager Assistant City Manager City Clerk					
City Manager	1				1
Assistant City Manager City Clerk	1				1
Total	2	0	0	0	2
City Attorney					
City Attorney (Contracted)	0				0
Administrative Services (Finance)					
Administrative Services Director	1				1
Accountant/Analyst (Conf)	1				1
Administrative Technician	1				1
Accountant	0	1			1
Junior Accountant	1		-1		0
Total	4	1	-1	0	4
Building Inspection					
Building Official	1				1
Senior Administrative Assistant ¹	0.5				0.5
Total	1.5	0	0	0	1.5
Planning					
Planning Director	1		1		0
Community Development Director	0	1			1
Associate Planner	1				1
Planning Technician	1				1
Total	3	1	1	0	3
Fire Services					
Fire Chief	1				1
Fire Engineer	2				2
Senior Administrative Assistant ¹	0.5				0.5
Volunteers	31		-1		30
Total	34.5	0	-1	0	33.5

FULL TIME (FTE) STAFFING SUMMARY (AUTHORIZED)

	FY 2023-24				FY 24-25
Allocated Staffing	Adjusted	Add	Delete	Adjustment	Adopted
Police Services					
Police Chief	1				1
Lieutenant	0				0
Captain	1				1
Sergeants	4				4
Officers	9	0			9
Records Dispatcher Supervisor	1				1
Dispatchers	5				5
Technician	1				1
Reserves	2		2		0
Total	24	0	2	0	22
Public Works	4				4
Superintendent	1				1
Assistant Superintendent	1				1
Management Analyst ¹	0.25				0.25
Permit Technician ¹	0.5				0.5
Water System Treatment Operator	1				1
Sanitary Sewer System Operator	1				1
Senior Maintenance Worker	1				1
Senior Parks & Facilities/Maintenance Worker III	1				1
Maintenance Worker II	2				2
Maintenance Worker I	2				2
Laborer	3				3
Total	13.75	0	0	0	13.75
Engineering					
Engineering Manager	1				1
Management Analyst ¹	0.75				0.75
Permit Technician ¹	0.5				0.5
Total	2.25	0	0	0	2.25
Grand Total	91	2	0	0	93

¹ Designates employee sharing between department

City of Sebastopol Membership Listing

		Controlling					
	Agency Description	Department	FY 19-20	FY 20-21	FY 21-22	FY 22-23	FY 23-24
1	Local Agency Formation Commission (LAFCO)	Council	6,927	6,291	5,995	6,448	5,888
2	Sister Cities International	Council	155	155	155	310	155
3	League of California Cities	Council	5,111	5,111	5,614	5,049	5,190
4	Association of Bay Area Government (ABAG)	Council	2,529	2,586	2,577	2,729	3,002
5	Sonoma County Go Local Cooperative	Council	200	200	200	200	-
6	Cittaslow International	Council	1,380	1,815	1,718	-	-
7	SoCo Transportation Authority Technical Advisory Committee (SCTA)	Council	4,879	4,931	5,162	5,402	5,600
8	Regional Climate Protection Authority (RCPA)	Council	7,669	7,717	13,047	13,463	8,190
9	Sebastopol Chamber of Commerce	Council	220	242	242	242	242
10	International Institute fo Municipal Clerks	ACM/City Clerk	195	195	215	200	215
11	City Clerks Association of California	ACM/City Clerk	209	219	125	200	250
12	ICMA	ACM/City Clerk	-	200	200	200	200
13	California Public Employers Labor Relations Association (CALPELRA)	ACM/City Clerk	370	370	370	370	370
14	National Association Government Archives & Records Admin (NAGARA)	ACM/City Clerk		225	-	-	-
15	CA City Management Foundation (CCMF)	ACM/City Clerk		400	400	400	-
16	California Society of Municipal Finance Officers	Finance	220	110	220	250	270
17	Government Finance Officers Association	Finance	170	170	170	170	170
18	Municipal Management Association of Northern California (MMANC)	Finance	75	150	75	75	95
19	California Public Employers Labor Relations Association (CALPELRA)	Finance	-	-	-	-	-
20	California Muncipal Treasurers Assocation	Finance	95	-	-	-	-
	California Architects Board	Planning	300	_	300	_	400
	American Planning Association	Planning	727	727	-	788	_
	International Association of Plumbing & Mechanical Officials	Building	200	_	-	_	_
	Sacramento Valley Association of Building Officials	Building	-	_	-	_	_
	Yosemite Chapter of ICC	Building	_	_	_	_	_
	California Building Officials	Building	165	_	_	_	_
	County Building Officials Association of California	Building	-	_	-	_	_
	International Association of Electrical Inspectors	Building	_	_	_	_	_
	International Code Council	Building	_	145	145	145	160
	Rusian River Watershed Association Technical Work Group	Engineering	32,000	34,000	34,286	26,365	31,760
	State Water Control Board	Engineering	52,000	5,994	7,067	7,067	7,067
	MS4 Storm Water Permit Collaborative Effort	Engineering	-	3,334		7,007	
			52,977	39,177	-	-	-
	Groundwater Management - GSA	Engineering Police	52,911	39,177	-	-	-
	Clears, Inc		-	240	- 240	100	- 075
	California Police Chief Association	Police	- 140	348	348	190	875
	National Emergency Number Association	Police	142	142	142	147	147
	Sonoma County Law Enforcement Chief Association	Police	200	200	200	200	200
	CA Association for Property & Evidence	Police	-	-	-		50
	Sonoma County Fire Chief Association	Fire	400	400	400	5,400	5,400
	California State Firefighter Association	Fire	2,681	2,763	2,550	2,338	2,847
	Emergency Services Marketing Corp	Fire	660	660	660	660	-
	REDCOM (9-1-1 Dispatcher Services)	Fire	42,317	44,339	52,223	58,838	65,131
	SoCo Operational Area Emergency Services (County EOC)	Fire	2,399	2,000	2,000	2,000	20,000
	Bay Area Air Quality Management District	Fire	-	-	-	-	-
	International Association of Fire Chiefs	Fire		285	285	285	290
46	California Fire Chiefs Association (CFCA)	Fire		412	412	285	400
	Total		165,572	161,982	136,806	139,846	163,874

APPROPRIATIONS LIMIT



What is it?

Proposition 4, approved by the voters in November 1979, added California Constitution, Article XIIIB. Article XIIIB limits the level of most appropriations from tax sources that the state and most local government entities are permitted to make in any given year. The limit for each year is equal to the limit for the prior year, adjusted for changes in the cost of living and population plus other various adjustments as required. The first year in which appropriations limits applied to state and local governments in California was fiscal year (FY) 1980 81.

Calculation for City of Sebastopol

Per Capita Personal Income		Population Change County of Sonoma		
Fiscal Year	Percentage Change over Prior	Fiscal Year	Percentage Change over Price	
2024-25	3.62%	2024-25	-0.27%	

Per Capita Cost of Living Converted to Ratio:	<u>3.62 + 100</u> 100	1.0362
Population Converted to Ratio	17 + 100 100	0.9983
Calculation Factor for FY 2024-25	1.0362 x 1.0017	1.0344
Fiscal Year 2023-24 Appropriations Limit	\$ 19,526,168	
Fiscal Year 2024-25 Factor	1.0344	

It should be noted that Appropriations Limit applies only to proceeds of taxes, as defined by the law and statewide reporting guidelines.

\$ 20,198,619

Tax Appropriations Subject to the Tax Appropriations Limit

Fiscal Year 2024-25 Appropriations Limit

Tax Appropriations	Total Budget	for 2024-25
Property Tax	\$	3,291,600
Sales Tax		4,794,560
Other Tax		1,408,000
Total Appropriations Subject to Limit	\$	9,494,160
Appropriations Subject to Limit	\$	9,494,160
Fiscal Year 2024-25 Appropriations Limit		20,198,619
Over/(Under) Appropriations Limit	\$	(10,704,459)
Percentage Over/(Under) Limit		-53%

State Law requires the annual calculation of the City's Appropriations (Gann) Limit, and the City's practice is to include the annual calculation and adoption as part of the annual reviews and approves of the Operating Budget. The City's appropriations subject to the Gann Limit totals \$9,494,160 which is well below the authorized spending limit of \$20,198,619

Department of Finance Budgeting Resource Price and Population Factors Used For Appropriations Limit at: https://dof.ca.gov/wp-content/uploads/sites/352/2024/04/PriceandPopulation2024.pdf

OVERVIEW

This document establishes policies of overall financial management, budget development, and fiscal administration for the City of Sebastopol. Included herein are statements and principles designed to guide the City in maintaining its financial stability and delivering high-quality services to the public.

Formally adopted financial policies assist elected officials and city staff in the development of fiscal management practices, save time and provide structure for financial decisions, promote public confidence, enhance transparency and provide continuity over time. These policies will be updated periodically, but are designed with a long-term perspective and provide the basic framework and road map for addressing a wide variety of financial and economic conditions that the City will encounter. A fiscal policy supports long-term planning and enhances the City's effectiveness in implementing long-term strategies to deliver efficient services to the public.

This document provides a structured, central repository for a variety of fiscal policies which are organized into the following categories

- General Financial Principles
- Annual Operating Budget Policy
- Capital Improvement Program
- Revenues
- Expenditures
- Cash Management
- Debt Management
- Fund Balances
- Financial Reporting
- Review and Update

GENERAL FINANCIAL PRINCIPAL

It is the overall policy of the City of Sebastopol to build upon a sound conceptual framework to:

- Manage its financial resources in a responsible and prudent manner.
- Provide financial information in a relevant, thorough and timely manner, and in a format that effectively communicates financial status to the Council, citizens and City employees.
- Establish and maintain prudent fund balance levels.
- Maintain financial reporting in compliance with current governmental accounting standards.
- Promote and implement a relevant and strong system of internal financial controls to manage significant risks and monitor the reliability and integrity of financial and operating reporting.
- Promote constructive and proactive financial decision making that includes, and is responsive to, citizens input and guidance.
- Integrate long-term operating and capital resources planning into the annual budget process.
- Allow for uncertainties and maintain a posture of financial flexibility.
- Develop programs in a manner that supports the City's long-term ability to cover costs and provide the level and quality of service required by its citizens.
- Manage debt responsibly.
- Establish and implement investment policies in accordance with the City code and State law.

ANNUAL OPERATING BUDGET POLICY

• An annual operating budget will be adopted by the City Council no later than June 30th of each fiscal year. The budget will include appropriations that provide expenditure authority to public officials

- responsible for operating their respective departments to fulfill obligations to provide public services as delegated by the City Council.
- Funds may not be expended for a new fiscal year until the budget for that fiscal year has been adopted by the City Council.
- The City Council appointed Budget Subcommittee will develop and present a draft operating budget for consideration by the full City Council and Public. The operating budget will be presented to the City Council for review and adoption.
- Total projected expenditures shall not exceed total estimated revenues. Should this occur, City Council may approve a planned use of accumulated fund balances in prior years for inclusion in the budget.
- The City should maintain a multi-year financial forecast that is updated as part of the annual budget development process.
- One-time revenue sources are not to be relied upon to fund on-going operations.

Controlling and Adjusting the Annual Budget:

- The City structures and controls its budget by use of the following funds:
 - The general fund is the primary operating fund of the City. It accounts for the receipt of property tax, general sales tax, and other general revenues available to finance city operations. The general fund accounts for revenues and expenditures that do not fit the criteria to be accounted for in other funds with external restrictions imposed by their respective financing sources.
 - o Special funds account for resources externally restricted for use by their respective funding sources, such as grant programs financed by the State and Federal governments.
 - o Enterprise funds account for water and wastewater systems, may be used for fee-based programs if the intention is to recoup almost all City costs through fees or other user charges.
 - Internal Service funds account for centralized service costs (such as technology and vehicle services made available to all operating departments). Charges from the internal service funds appear as an expenditures in the user department, and as revenue in the central service department.
- The City's budget is controlled at the fund level by the City Council.
 - The City Council, as representatives of the public, is the sole authority for creating or increasing expenditure appropriations within a fund. The City Council is also the exclusive authority for approving changes in revenue estimates with funds.
- Department Heads will be held directly responsible and accountable for their budgets as originally adopted by the City Council or as thereafter revised in accordance with this policy. The level of expenditure control for departments is the department level.
- Departments that operate programs among different funds are limited to the appropriation levels within any one fund. This policy also describes the level of authority needed to amend the adopted budget.

Transfers and revisions to the adopted budget:

The City Council approves:

- 1. All increases in appropriations within a department or fund.
- 2. All transfers of appropriations between funds.
- 3. All decreases in appropriations, with the exception that the City Manager may direct Department Heads to suspend expenditures pending Council consideration of decreases in appropriations needed to respond to fiscal emergency.

The City Manager approves:

- 1. Transfers of appropriations between expenditure line items within departments, projects and program budgets, up to \$100,000.
- 2. Transfers between operating divisions and program budgets within departments.
- 3. The City Manager may make budget transfers between departments or programs as long as those changes do not increase overall appropriations within any one given fund. Transfers between funds, overall increases in fund appropriations, and overall increases in project

budgets can only be made through City Council action. Transfers between departments should be reported to the City Council as part of the budget amendment process, either at mid-year or at the proposal of a new budget term.

Finance Department:

- 1. The Finance Department is responsible for providing forms and instructions for requesting appropriation adjustments, and for analyzing and recommending adjustments to the City Manager. The Finance Department will record approved budgets and adjustments into the City's budget system.
- 2. The Finance Department will ensure that the City's Comprehensive Annual Financial Report (CAFR) includes a comparison of actual expenditures against the final budget, as amended and adjusted under the authorities of this policy.
- Operating expenditure appropriations not spent during the fiscal year lapse at year-end, except for:
 - o Encumbrances or commitments, as in the form of finalized purchase orders made during the fiscal year that have not been completed at year-end.
 - Appropriations for capital improvement projects and ongoing grants with a life-cycle beyond one year.
- Governmental funds use the modified accrual basis of accounting while proprietary and fiduciary fund types are budgeted on a full accrual basis of accounting. The Comprehensive Annual Financial Report (CAFR) presents City's finances on a Generally Accepted Accounting Principles (GAAP) basis and the City's budget is prepared in conformance with these standards.
- City budget must comply with the annual determination of the City's appropriations limit calculated in accordance with Article XIIB of the Constitution of the State of California and adopt an annual resolution to this effect.

CAPITAL IMPROVEMENT PROGRAM

- The City will develop and maintain a five-year capital improvement program (CIP) to be updated annually in conjunction with the operating budget. The CIP should reflect the current and changing needs of the community as well as enhance of the community's quality of life.
- All projects within the CIP are to be tracked systematically and reported on a quarterly basis. CIP tracking reports should clearly display budget-to-actual performance by project, fund category and project status.
- Capital improvements that specifically benefit a select group of users and/or are fee-for-service based are to be financed through user fees, service charges, special assessments and taxes, or development impact fees
- Capital improvements that specifically benefit a fee-for-service enterprise operation (such as Water/Sewer) are to be financed through the service fees generated within that operation and fund. Such fees should be supported by periodic updates to the related utility master plan.
- Transfers of resources into the CIP fund will be evaluated on an annual basis dependent upon the existence of available surplus dollars.
- The City should strive to maximize the use of capital grants and State assistance in funding capital improvements before tapping general revenue sources.

REVENUES

- The City will strive to maintain a diversified and stable revenue base to minimize the impact of economic fluctuation.
- The City will seek out, apply for, and effectively administer Federal, State, and other grants that address the City's current operating and capital priorities.
- The City will pursue revenue collection and auditing to assure that funds due to the City are accurately received in a timely manner.

- The City will seek reimbursements for State mandated costs whenever possible.
- The City will adopt user fees with appropriate levels of cost recovery.
- User fee studies should be performed and updated annually to ensure the proper balance of costs and service charges. The City should strive to cover the full cost of providing non-tax and discretionary fee-based service operations except to the extent that City Council approves defined subsidy levels by program area.
- Operating departments are to review public services to identify and determine those appropriate for fee collection. Recommendations for new fees are to be presented to the City Council as fees are annually updated to ensure they reflect all direct and reasonable indirect costs of providing such services.
- Enterprise operations will be self-supporting and shall reimburse the General Fund for any and all materials and services provided on their behalf.

EXPENDITURES

- Expenditures are to be budgeted and controlled so as to not exceed estimated revenues plus the approved and planned use of fund balances accumulated in prior years.
- The City will conduct a mid-year financial status review to determine if projected revenues and expenditures meet target levels. If an operating deficit is projected at year-end, the City should evaluate the need for immediate corrective and/or mitigating actions, including operating or capital expenditure reductions and/or activate the use of established contingency balances. The deferral of essential and scheduled operational expenditures into the following fiscal year or the use of short-term loans and transfers to balance the budget should be avoided.
- The City implements a formal purchasing system, principles, and guidelines to ensure that expenditure levels are kept in check in the course of any fiscal year.

CASH MANAGEMENT

- The Budget Subcommittee will review the City's investment policy periodically and make recommendations to the City Council when appropriate.
- The responsibility of investing City funds rests with the Finance Director who is to exercise due diligence to adhere to the investment policy. The Finance Director will present to the City Council quarterly investment reports presenting a summary of the portfolio status and compliance with the conditions set forth in the investment policy.

DEBT MANAGEMENT

- The City should plan the use of debt in a manner that sustains financing payments at manageable levels.
- The City will seek to maintain a high credit rating through sound financial practices as a basis for minimizing borrowing costs.
- The City will make every effort to use pay-as-you-go financing for capital improvement projects. Debt financing for a project can be used if the overall project cost exceeds anticipated available resources and/or if the cost of financing is favorable as compared to the use of City investment holdings over the financing term.
- The City will monitor all forms of debt annually in conjunction with the budget preparation process and report concerns and remedies, if necessary, to City Council. The City will diligently monitor its compliance with bond covenants.
- The City will not issue long-term debt to finance current operations. Debt financing should only be used for long-term capital improvement projects with a useful life exceeding the term of the financing and for which the project revenues or specific identified revenue sources are sufficient to service the long-term debt.
- The City will use a lease-purchase method of financing for equipment if the lease rates are more favorable than the City's expected overall investment rate of return.

• The City will not incur general obligation indebtedness for public improvements which exceed in aggregate 15% of the assessed value of all real and personal property of the City as specified in the California Government Code Section 43605.

FUND BALANCES

Governmental Fund Type Definitions

Governmental fund types include the general fund, special revenue funds, capital projects funds, debt service funds and permanent funds. GASB has clarified the definitions of these funds as follows:

General Fund

The General Fund should be used to account for and report all financial resources not accounted for and reported in another fund.

Special Revenue Funds

Special revenue funds are used to account for and report the proceeds of specific revenue sources that are restricted or committed to expenditure for specified purposes other than debt service or capital projects. The restricted or committed proceeds of specific revenue sources should be expected to continue to comprise a substantial portion of the inflows reported in the fund. Other resources (investment earnings and transfers from other funds, for example) also may be reported in the fund if those resources are restricted, committed, or assigned to the specified purpose of the fund. Governments should discontinue reporting a special revenue fund, and instead report the fund's remaining resources in the general fund, if the government no longer expects that a substantial portion of the inflows will derive from restricted or committed revenue sources.

Capital Projects Funds

Capital projects funds are used to account for and report financial resources that are restricted, committed or assigned to expenditure for capital outlays, including the acquisition or construction of capital facilities and other capital assets. Capital projects funds exclude those types of capital-related outflows financed by proprietary funds or for assets that will be held in trust for individuals, private organizations or other governments.

Debt Service Funds

Debt service funds are used to account for and report financial resources that are restricted, committed or assigned to expenditure for principal and interest, even if it is being accumulated for future years' payments. Debt service funds should be used to report resources if legally mandated.

Permanent Funds

Permanent funds should be used to account for and report resources that are restricted to the extent that only earnings, and not principal, may be used for purposes that support the reporting government's programs. Permanent funds do not include private-purpose trust funds, which should be used to report situations in which the government is required to use the principal or earnings for the benefit of individuals, private organizations, or other governments.

Fund Balance Classifications

Fund balance is defined as the difference between assets and liabilities. Governmental Accounting Standards Board Statement (GASB) No. 54 classified fund balances into the following categories:

Non-spendable: This is a portion of fund balance not available for appropriations by its nature or external restriction. Examples are inventories and donations that require intact principal values.

Spendable: Restricted: The restricted portion of fund balance is subject to externally enforceable legal restrictions. Examples are Gas Tax revenues and grant proceeds.

Committed: The committed portion of fund balance is constrained by the limitations imposed through formal City Council action. Only formal City Council action can remove or modify a previously committed amount.

Assigned: The Assigned portion of fund balance is established for intended use by either the City Council or its designee, such as the City Manager. No formal City Council action is needed to remove the intended use. GAAP required reserves, such as the Other Post-Employment Benefits (OPEB) reserve, belong to this category. The Fiscal Policy and State Revenue Stabilization policy balances belong to this category.

Unassigned: The Unassigned portion of fund balance is that remaining after the non-spendable, the restricted, the committed, and the assigned fund balances are identified and recorded.

The City of Sebastopol will use GASB's definitions of fund balance for the annual financial reports (audits) and for all other financial reporting. For all financial planning purposes, the term Budgetary Fund Balance will be used and will include any portion of the fund balance that is available for appropriation. Portions of the fund balance not available for appropriation will be identified as follows.

The City shall strive to use the most restricted fund balances prior to utilizing those that are less restricted. The following order of use reflects this guideline:

- a. Non-spendable (if funds become spendable)
- b. Restricted
- c. Committed
- d. Assigned
- e. Unassigned

Fund Balance Policy Levels

Purpose

The City of Sebastopol (City) has enacted the Fund Balance policies in an effort to ensure financial security through the maintenance of a healthy fund contingency balance that guides the creation, maintenance, and use of resources for financial stabilization purposes. The City's primary objective is to maintain a prudent level of financial resources to protect against reducing service levels or raising taxes and fees due to temporary revenue shortfalls or unpredicted one-time expenditures. The City also seeks to maintain the highest possible credit ratings which are dependent, in part, on the City's maintenance of a healthy fund balance.

General Fund

The City's fiscal goal is to maintain annual expenditure increases at a sustainable growth rate, and to limit expenditures to anticipated revenue in order to maintain a balanced budget. The Council's directed target is to maintain an unassigned fund balance within the range of not less than 15% of annual operating expenditures for the fiscal year with a multi-year goal of achieving a 20% unassigned fund balance level for the reasons noted below. This level of coverage includes General Fund balance amounts specifically assigned for a specific purpose as discussed and defined further below:

- To provide funding to cover approximately two (2) months of operating expenses with the goal of achieving three months coverage in the long term.
- To provide the liquidity to respond to contingent liabilities.
- To adhere to Government Finance Officers Association (GFOA) recommendation that a minimum General Fund unassigned fund balance to be maintained of no less than either two (2) months of regular operating revenues or expenditures.

Buildings, Facilities & Infrastructure Reserve

Building, facilities and infrastructure replacement reserve should be established and maintained to provide for the timely replacement of City's owned fixed assets. The balance is hereby defined as assigned by the City Council to

allow the City to maintain an infrastructure reserve with a target balance equivalent to the projected annual cost of the first year Capital Improvement Plan funding expenditures.

Equipment, Technology and Vehicle Replacement Reserve

The balance is hereby defined as assigned by the City Council to allow the City to set aside an appropriate amount of money to properly fund equipment, technology and vehicle replacement. The City shall set aside funding annually in this reserve based on the vehicle and equipment replacement schedule.

CalPERS Retirement & Other Post-Employment Benefits Reserve

The City conducted an actuarial study to comply with GASB Statement No. 45, Accounting and Financial Reporting by Employers for Post-Employment Benefits and to determine the City's obligation for the other post-employment benefits (OPEB). The study concluded that the City should set aside annual funding for this obligation and the City should maintain internal funding of OPEB obligations for this purpose. Additionally, the City will conduct an actuarial update every two to three years to maintain the current status of this valuation.

Unassigned Operating Reserve

These balances are hereby defined as unassigned by the City Council to allow the City to weather unpredicted cyclical and rapid downturns in the economy. These funds would be available for use in such conditions to mitigate negative economic fiscal impacts or State takeaways and can be activated within any one budget cycle through Council action. An economic downturn would entail a projected and/or sudden drop in core revenues (major tax and service revenue loss) of equal to or greater than 10% (including the impact of inflation) and/or a change in economic parameters (such as interest rates, debt service rates, pension and health rates) that cause a material change in expenditures of 10% or more, or the occurrence of a local natural disaster or unexpected financial claim requiring the immediate use of cash balances.

Water and Sewer Fund Balances

The City should maintain the balances in the Water Sewer Fund at a level sufficient to accommodate operating and capital needs. This reserve is recommended at 25% of annual expenditures, including estimated capital improvements. Multi-year fee studies for this fund should be updated periodically as a basis for defining the revenue sources necessary to maintain system infrastructure and required services levels. As a result of the periodic fee or master plan studies, adjustments to user charges may be necessary to maintain recommended fund balance levels.

Workers' Compensation and Liability Insurance Funding

Periodic actuarial studies of self-insured workers' compensation and general liabilities will be conducted to ensure that proper levels of liabilities are accrued for claims and that rates charged to operating departments are appropriate.

FINANCIAL REPORTING

- The City's accounting and financial reports are to be maintained in conformance with GAAP.
- An annual financial audit will be performed by an independent public accounting firm familiar with municipal government activities. The independent auditor will issue an audit opinion to be included in the City's Comprehensive Annual Financial Report (CAFR). Additionally, the auditor will present the CAFR and discuss audit findings to the City Council. The City encourages the rotation of audit service providers every 5 year cycle.
- The City is encouraged to submit the Annual CAFR to State and/or National Government Finance Professional organizations (Government Finance Officers' Association's Certification of Achievement for Excellence in Financial Reporting California Society of Municipal Finance Officers CAFR Award) for independent review and evaluation.
- Internal financial status reports are to be issued on a periodic and timely basis no less than quarterly and be made readily available on the City website.

• The City is to record the depreciation of equipment, buildings and facilities, and infrastructure as follows and in line with internally established capitalization guidelines:

Capitalization Thresholds

Land purchases at any value

Equipment - \$5,000

Buildings and facility improvements - \$25,000

Infrastructure - \$100,000

Depreciation

Depreciation will be recorded on a straight-line basis over the following estimated useful lives:

Equipment 3 - 10 years
Site Improvements other than buildings 30 - 50 years
Buildings 50 years
Infrastructure 30 - 100 years

REVIEW AND UPDATE

This financial policy will be reviewed periodically and updated, if necessary, to reflect any changing re-	equirements
--	-------------

PURCHASING POLICY

Effective September 5, 2017 Revised: March 15, 2022 Council Policy # 89

I. OVERVIEW

This policy is written to document the policies and procedures that shall be followed when purchasing goods or services. All purchases of materials, supplies, equipment, vehicle and services required by the City shall be made in accordance with the following, and pursuant to applicable provisions of the Government Code. This policy will be reviewed with new members of the City Council and new Department Heads/Managers as soon as possible after they assume office/responsibility. This policy shall also be reviewed as part of the annual budgeting process.

II. ETHICS AND RESPONSIBILITY

The City Manager (or designee) serves as the Purchasing Agent, and is charged with the responsibility and authority for coordinating and controlling the City's purchasing function in accordance with Purchasing Policies.

The Purchasing Agent and all departments shall adhere to the Purchasing Policy when procuring materials, supplies, equipment, vehicles and services. All purchases shall be limited to the approved budget or as otherwise authorized by the City Manager. Purchasing dollar limits specified in the Purchasing Policy is "per order" unless otherwise indicated.

Applicable competitive bidding categories, authorization limits or contract award procedures will be based on unit cost, total purchase cost for consolidated bid items, or fiscal year aggregates in the case of standing purchase orders or similar ongoing purchasing arrangements. Staging of purchases to avoid competitive bidding procedures or authorization limits is prohibited.

All personnel engaged in the purchasing function shall exercise good judgment in the use and stewardship of City resources, and all purchasing functions shall be conducted with absolute integrity and objectivity. Purchases are subject to public scrutiny; employees shall follow a strict rule of personal conduct that will not compromise the City in the conduct of its business. Any employee intentionally and/or repeatedly making purchases in a manner that circumvents, ignores or fails to comply with Purchasing Policies will be subject to disciplinary action, in accordance with City Personnel procedures.

<u>Code Of Conduct</u> – Employees are responsible for providing access to City procurement opportunities in a fair and impartial manner to all responsible suppliers, vendors, and contractors. In addition, all employees shall behave in a manner that avoids improprieties or the appearance of improprieties to maintain the public's confidence in the integrity of the City's purchasing system.

<u>Conflict Of Interest</u> - If a city officer or employee has a real or apparent conflict of interest, said individual may not participate in the selection, award, or administration of any contract, including those supported by a federal award or funding, that implicates that conflict of interest. If a city

officer or employee participates in making a contract where said individual has a real or apparent conflict of interest, such conflict may nullify or void a contract. As nullification or voiding of a contract is a serious matter with potentially significant consequences for the City, every officer or employee is responsible for recognizing and reporting a potential conflict of interest in timely manner.

A conflict of interest may arise when the city officer or employee has a direct financial interest in, or would receive a direct or material benefit arising from a contract. City officers and employees shall not be financially interested in any contract made by them in their official capacity, as such terms are defined in California Government Code Sections 1090 et seq. and 87100 et seq., and relevant case law. Prohibited interests include interests of immediate family members, domestic partners, and their respective employers or prospective employers.

City officers and employees shall report any potential or actual conflict of interest to their respective Department Head or to the City Attorney as soon as a conflict is suspected or discovered. If city officers or employees are uncertain about whether they have a conflict of interest regarding a particular contract, the individual shall consult the City Attorney's Office as soon as practicable.

It is important to note that consultants of a public entity are considered public officials under Government Code section 1090 and are subject to the requirements therein. City officers and employees should consult the City Attorney on potential conflict of interest issues with respect to the City's third-party consultants and contractors.

III. PURCHASING AGENT RESPONSIBILITIES

The City Manager or his/her designee shall act as the City's Purchasing Agent. The Purchasing Agent is responsible for procurement of materials, supplies, equipment, vehicles and services; administration of purchasing policies and procedures; and management of surplus City property. To perform these functions efficiently and assist departments, the Purchasing Agent shall:

- **a.** Coordinate and manage procurement of the City's materials, supplies, equipment, vehicles and services from the lowest responsive and responsible bidder when required by the Purchasing Policies.
- **b.** Ensure full and open competition on all purchases as required by the Purchasing Policies, and make purchase award recommendations to the appropriate authority.
- **c.** Identify, evaluate and utilize purchasing methods that best meet the needs of the City (cooperative purchases, standing purchase orders, contractual agreements, etc.)
- **d.** Recommend revisions to purchasing policies and procedures when necessary, and keep informed of current developments in the field of Public Purchasing.
- **e.** Act as the City's agent in the transfer and disposal of surplus equipment, vehicle and materials.

IV. DEPARTMENT RESPONSIBILITIES

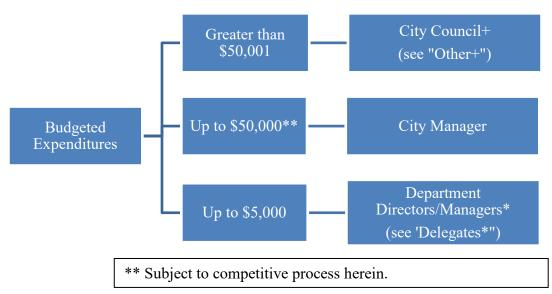
Each Department is responsible for facilitating prudent, efficient and cost-effective purchases. To meet these responsibilities, Departments shall:

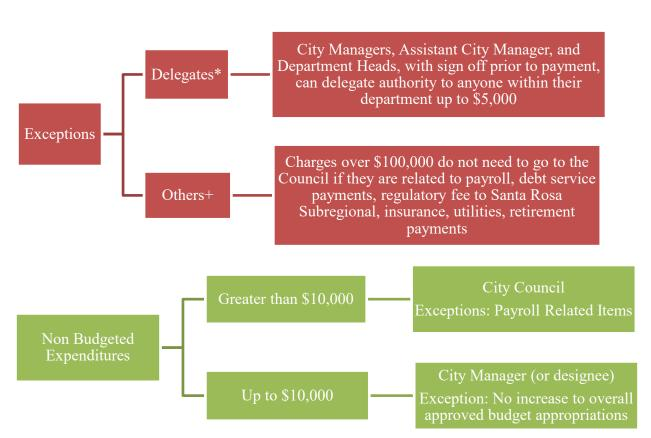
- **a.** Ensure staff is trained on the terminology and requirements set forth in the Purchasing Policies.
- **b.** Minimize urgent and sole source purchases, and provide written findings and documentation when such purchases may be necessary.
- **c.** Refrain from "splitting" orders or projects for the purpose of avoiding procurement requirements or authorization limits.
- **d.** Anticipate requirements sufficiently in advance to allow adequate time to obtain goods in accordance with best purchasing practices.
- **e.** Maximize coordination of purchases into a lesser number of large transactions to take advantage of cost savings for bulk purchases of commonly used goods and services.

V. PURCHASING AUTHORITY

The City Council adopts an annual budget, which includes detail of all capital items, professional fees for services and all other expenditures. Items referred to hereafter as "budgeted" refer to expenditures that have been appropriated in the adopted budget or approved for expenditure by the Council after the budget is adopted for the current fiscal year.

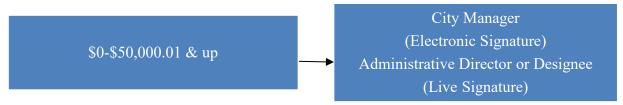
Authority to approve expenditures shall be determined as shown in the diagrams below. Expenditures shall not be broken down or divided into sub-groups for purposes of avoiding the guidelines.





CONTRACT or CHECK SIGNING AUTHORITY

The City Manager and Administrative Services may designate their signature authority in their absence.



In the course of conducting City business, the City is required to make a variety of different types of purchases. The type of purchase dictates the policies and procedures for procuring and formalizing the purchase. Before employees make a purchase, they should identify the type of purchase and the proper method for completing that purchase. This category of purchases includes the purchase of tangible durable and non-durable goods by the City. Examples of these types of purchases include fuel, tools, office supplies, chemicals, machinery, food, and furniture. These types of purchases are distinct from the purchase of nontangible services.

<u>Competitive Process</u> – This policy is designed to promote full and open competition among potential vendors. Through full and open competition, the City is able to realize better pricing and more favorable terms. In interpreting this policy, staff should rely on interpretations that favor greater and more robust competition among vendors.

<u>Best Overall Value</u> – This policy is designed to ensure that the City is getting the best value for its money when making purchaes. When not required by law to select the lowest bidder, the principle permits the City to consider factors other than just price in determining what constitues the best overall value to the City.

<u>Fairness And Transparency</u> – This policy is designed to promote fairness and transparency in the City's purchasing system. Complying with this policy fosters equal opportunities for vendors wishing to do business with the City and ensures that public expenditures are made in an open and consistent manner.

<u>Compliance With Law And Best Practices</u> – This policy is informed by and incorporates applicable laws, regulations, and best practices applicable to public procurements. Compliance with this policy ensures that purchases are conducted in accordance with the City's legal and ethical obligations and responsibilities.

<u>Conduct With Vendors</u> All employee interactions with vendors shall be conducted in a fair, open, and transparent manner. Employees shall:

- i. Refrain from showing favoritism to vendors or being unduly influenced by external factors outside the criteria outlined in this policy.
- ii. Select all vendors on the basis of meeting appropriate and fair criteria in accordance with the requirements of this policy.

<u>No Gratuities</u> - No City employee shall solicit, demand, accept, or agree to accept, and shall avoid the appearance of accepting, a gift of goods or services, payment, loan, advance, deposit of money, or employment offer presented, promised in return for, or in anticipation of favorable consideration in a City procurement.

VI. METHODS OF PROCUREMENT

The type of purchase and the amount of a purchase dictates the method of procurement. Smaller and less complex purchases involve less stringent competitive requirements. Conversely, more valuable and more complex purchases require stricter, more formalized competitive processes.

Informal Procurement

Micro purchases need not be awarded competitively, but the price must be determined to be fair and reasonable and should be distributed equitably among qualified suppliers. Micro Purchases do not require advertising or solicitation of quotes/bids. However, seeking multiple quotes/bids, even when not required, is a best practice and helps to ensure that the City receives better pricing for its purchases. Micro purchasing is defined as for purchases valued under \$5,000.

Informal Solicitation

Informal solicitation involves seeking three (3) written quotes from potential vendors. These written quotes may be informally documented, such as through emails between City employees and potential vendors. Informal solicitation may be used for purchases of goods, non-public works construction projects, and consultant/professional services valued at \$50,000 or less.

Formal Competitive Proposals (RFP)

In a formal competitive proposal process, the City must: (i) prepare a request for proposal document identifying the project requirements, vendor qualifications, and evaluation factors; (ii) send the RFP to an adequate number of qualified sources as determined by the relevant department head or the City Manager; (iii) post the RFP on the City's website at least ten (10) days prior to the deadline for receipt of proposals; and (iv) establish and implement procedures for evaluation of proposals. Formal competitive proposals shall be used for purchases valued at more than \$50,000.

Cooperative Procurement

Cooperative purchasing allows the City to buy goods or services based on a competitively bid contract prepared by another public agency, when that other agency and the vendor(s) agreed in advance to a cooperative process. Use of purchasing cooperatives is encouraged as a way to obtain goods and services by aggregating volume, securing value pricing, and reducing administrative overhead. Measured use of purchasing cooperatives can significantly reduce the time and resources needed to competitively purchase goods and services.

Sole Source Procurement

Regardless of the estimated cost of a purchase, the City is not required to engage in a competitive procurement process, either formal or informal when a competitive procurement is infeasible for the reasons articulated in this section. In all cases, the City must verify and document that a particular procurement meets the criteria for a sole source identified below, and the use of sole source must be approved by the City Manager. Sole source procurement is authorized if one of the following conditions are met:

- a. Unique or Innovative Concept The vendor demonstrates a unique or innovative concept or capability not available from another source. "Unique or Innovative Concept" means a new, novel, or changed concept, approach, or method that is the product of original thinking, the details of which are kept confidential or are patented or copyrighted, and is available to the City only from one source and has not in the past been available to the City from another source;
- b. Patents or Restricted Data Rights Patent or data rights restrictions preclude competition;
- c. Substantial Duplication Costs In the case of a subsequent contract for the continued development or production of highly specialized equipment or products and/or major components thereof, when it is likely that award to another contractor would result in substantial duplication of costs that are not expected to be recovered through competition;
- d. Unacceptable Delay In the case of a subsequent contract for the continued development or production of highly specialized equipment or products and/or major components thereof, when it is likely that award to another contractor would result in unacceptable delays in fulfilling the City's needs.

Emergency Procurement

Emergency procurements are those purchases necessary to avoid or mitigate a clear and imminent threat or danger where delay could result in loss of life or danger to health, welfare, or property or threaten the continued operation of the City or the provision of essential City services. (See Section XI Urgent and Emergency Purchases for more details)

Exempt Procurement

This Section outlines types of procurements that are exempt from the standard competitive requirements outlined in this policy and also includes special considerations related to those exempt procurements. Despite the fact that a procurement may be exempt, the City may still conduct negotiations as to price, delivery and terms in connection with the award of a contract that does not require a competitive process. Nothing in this section shall preclude the solicitation of competitive bids or proposals when possible. The following is a list of procurements that are exempt from the competitive requirements outlined in this Policy.

- 1. Emergency procurements as defined above;
- 2. Specified materials or equipment that can be obtained from only one source and there is no adequate substitute in accordance with the criteria outlined in sole source section above;
- 3. Legal or professional services that are highly specialized;
- 4. Procurements funded by grants, donations or gifts when any special conditions require the purchase of particular materials and/or services;
- 5. Purchase of surplus property owned by another public entity, or payment to other public entities or utilities;
- 6. Membership dues, conventions, training, travel arrangements, or advertisements in magazines, newspapers, or other media;
- 7. Works of art, entertainment or performance; and
- 8. Where competitive bids or proposals have been solicited and no bid or proposal has been received. In such situations the City Manager may proceed to have the goods procured or services performed without further competitive bidding.

VII. LOCAL VENDOR PREFERENCE:

Whenever possible, the City wishes to support, promote the use of local businesses, suppliers an services providers to help create a sustainable economy, preserve local businesses, and make a commitment to circulate tax dollars within city limits.

VIII. ENVIRONMENTALLY PREFERABLE PURCHASING (EPP) POLICY

1. STATEMENT OF POLICY

The Environmentally Preferable Purchasing Policy will commit the City to:

- 1.1. Protect and conserve natural resources, water, and energy
- 1.2. Minimize the contribution to climate change, pollution, and solid waste disposal;
- 1.3. Institute practices that reduce waste by increasing product efficiency and effectiveness;
- 1.4. Purchase products that minimize environmental impacts, toxics, pollution, and hazards to worker and community safety;
- 1.5. Purchase products that include recycled content, are durable and long-lasting, conserve energy and water, use agricultural fibers and residues, use unbleached or

- chlorine free manufacturing processes, are lead-free and mercury-free, and use wood from sustainably harvested forests; and
- 1.6. Comply with State requirements as contained in the SB 1383 procurement regulations to procure a specified amount of Recovered Organic Waste Products to support Organic Waste disposal reduction targets and markets for products made from recycled and recovered Organic Waste materials.*

2. PURPOSE

The purpose of the policy is to incorporate considerations that include the following:

- 2.1. Conserve natural resources;
- 2.2. Minimize environmental impacts such as pollution and use of water and energy;
- 2.3. Eliminate or reduce toxics that create hazards to workers and our community;
- 2.4. Support a strong recycling market and circular economy;
- 2.5. Incorporate environmental considerations including recycled-content and recovered Organic Waste product use into purchasing practices and procurement;
- 2.6. Reduce materials that are landfilled;
- 2.7. Increase the use and availability of environmentally preferable products that protect the environment;
- 2.8. Identify environmentally preferable products and distribution systems;
- 2.9. Reward manufacturers and vendors that reduce environmental impacts in their production and distribution systems or services;
- 2.10. Align with the Zero Waste Sonoma's goal of Zero Waste by 2030 as adopted in the Zero Waste Resolution; and
- 2.11. Create a model for successfully purchasing environmentally preferable products that encourages the use of agricultural fibers, chlorine-free manufacturing processes, wood from sustainably harvested forests, and other environmentally friendly practices, and that encourages other purchasers in our community to adopt similar goals.

3. DEFINITIONS

3.1. "Annual Recovered Organic Waste Product Procurement Target" means the amount of Organic Waste in the form of a Recovered Organic Waste Product that the Jurisdiction is required to procure annually under 14 CCR Section 18993.1. This target shall be calculated by multiplying the per capita procurement target, which shall be 0.08 tons of Organic Waste per California resident per year, times

- the Jurisdiction's residential population using the most recent annual data reported by the California Department of Finance. Annually, CalRecycle will provide notice to each Jurisdiction of its Annual Recovered Organic Waste Product Procurement Target by posting such information on CalRecycle's website and providing written notice directly to the Jurisdiction
- 3.2. "American Society for Testing and Materials" means ASTM International, an open forum for the development of high quality, market relevant international standards use around the globe.
- 3.3. "Bay Area Green Business Program" is a partnership of governments and businesses that certifies the environmental performance of government agencies and businesses.
- 3.4. "Bio-Based Products" means commercial or industrial products (other than food or feed) that utilize agricultural crops or residues but does not include products made from forestry materials
- 3.5. "Biodegradable Products Institute" (BPI) is a multi-stakeholder association of key individuals and groups from government, industry and academia, which promotes the use, and recycling of biodegradable polymeric materials (via composting). BPI does not create standards but certifies products that demonstrate they meet the requirements in ASTM D6400 or 06868, based on testing in an approved laboratory.
- 3.6. "Buyer" means anyone authorized to purchase or contract for purchases on behalf of this jurisdiction or its subdivisions
- 3.7. "The Carpet and Rug Institute" (CRI) is the national trade association representing the carpet and rug industry. CRI has developed and administered the "Green Label" indoor air quality testing and labeling program for carpet, adhesives, cushion materials and vacuum cleaners. The "Green Label Plus" testing program incorporates additional requirements to meet California's Collaborative for High Performance Schools low-emitting materials criteria
- 3.8. "Compost" means the product resulting from the controlled biological decomposition of organic solid wastes that are source separated from the municipal solid waste stream or which are separated at a centralized facility or as otherwise defined in 14 CCR Section 17896.2(a)(4).
- 3.9. Compost eligible for meeting the Annual Recovered Organic Waste Product Procurement Target must be produced at a compostable material handling operation or facility permitted or authorized under 14 CCR Chapter 3.1 of Division 7 or produced at a large volume in-vessel digestion facility that composts on-site as defined and permitted under 14 CCR Chapter 3.2 of Division 7. Compost shall meet the State's composting operations regulatory requirements.
- 3.10. "Compostable plastic" means a polymer that is made from plants such as corn or

- soybeans, and breaks downduring composting to yield carbon dioxide, water and inorganic compounds and biomass, at a rate consistent with other known compostable materials and leaves no visually distinguishable or toxic residues
- 3.11. "Contractor" means any person, group of persons, business, consultant, designing architect, association, partnership, corporation, supplier, vendor or other entity that has a contract or serves in a subcontracting capacity with an entity having a contract for the provision of goods or services.
- 3.12. Direct Service Provider" means a person, company, agency, district, or other entity that provides a service or services to Jurisdiction pursuant to a contract or other written agreement or as otherwise defined in 14 CCR Section 18982(a)(17).
- 3.13. "Ecologo" is a third-party, multi-attribute eco-labeling program founded by the Canadian government in 1988 and part of UL Environment since 2010. The Program compares products / services with others in the same category, develops rigorous and scientifically relevant criteria, and awards the Ecologo to those that are environmentally preferable throughout their entire lifecycle.
- 3.14. "Electronic Product Environmental Assessment Tool" (EPEAT) is a procurement tool to help institutional purchasers in the public and private sectors evaluate, compare and select personal computers, displays, imaging equipment and televisions based on their environmental attributes.
- 3.15. "Electricity Procured from Biomass Conversion" means electricity generated from biomass facilities that convert recovered Organic Waste, such as wood and prunings from the municipal stream, into electricity. Electricity procured from a biomass conversion facility may only count toward the Jurisdiction's Annual Recovered Organic Waste Product Procurement Target if the facility receives feedstock directly from certain permitted or authorized compostable material handling operations or facilities, transfer/processing operations or facilities, or landfills, as described in 14 CCR Section 18993.1(i).
- 3.16. "Energy Star" means the U.S. EPA's energy efficiency product labeling program.
- 3.17. "Energy-Efficient Product" means a product that is in the upper 25% of energy efficiency for all similar products, or that is at least 10% more efficient than the minimum level that meets Federal standards.
- 3.18. "Environmentally Preferable Purchasing" means EPP is the procurement of goods and services that have a reduced impact on human health and the environment compared to competing products serving the same purpose. It is an essential part of our search for high quality products and services at competitive prices.
- 3.19. "Federal Energy Management Program" is a program of the Department of Energy that issues a series of Product Energy Efficiency Recommendations that identify recommended efficiency levels for energy-using products.
- 3.20. "Forest Stewardship Council" is a global organization that certifies responsible,

- on-the- ground forest management according to rigorous standards developed by a broad variety of stakeholder groups.
- 3.21. "Green Seal" is an independent, non-profit environmental labeling organization. Green Seal standards for products and services meet the U.S. EPA's criteria for third-party certifiers. The Green Seal is a registered certification mark that may appear only on certified products.
- 3.22. "Integrated Pest Management" is an ecosystem-based strategy that focuses on long-term prevention of pests or their damage through a combination of techniques such as biological control, habitat manipulation, modification of cultural practices, and use of resistant varieties. Pesticides are used only after monitoring indicates they are needed according to established guidelines, and treatments are made with the goal of removing only the target organism. Pest control materials are selected and applied in a manner that minimizes risks to human health, beneficial and nontarget organisms, and the environment.
- 3.23. "Jurisdiction" means a city, county, a combined city and county, or a regional agency with the responsibility for meeting Integrated Waste Management Act requirements. Jurisdictions may utilize a Joint Powers Authority (JPA) to comply with the requirements of SB 1383, however, the jurisdiction shall remain ultimately responsible for compliance. For this EPP Policy, Jurisdiction is the City of Sebastopol.
- 3.24. "LEED Rating System" means the most recent version of the Leadership in Energy and Environmental Design (LEED) Rating System, approved by the U.S. Green Building Council, and designed for rating new and existing commercial, institutional, and residential buildings.
- 3.25. "NSF/ANSI" means NSF International follows the American National Standards Institute (ANSI) standards development process. Standards are developed by joint committees (balanced stakeholder groups of public health, industry and user representatives).
- 3.26. "Organic Pest Management" prohibits the use and application of toxic chemical pesticides and strives to prevent pest problems through the application of natural, organic horticultural and maintenance practices. All pest control products shall be in keeping with, but not limited to, those products on the approved list of California Certified Organic Farmers (CCOF).
- 3.27. "Organic Waste" means solid wastes containing material originated from living organisms and their metabolic waste products including, but not limited to, food, yard trimmings, organic textiles and carpets, lumber, wood, Paper Products, Printing And Writing Paper, manure, biosolids, digestate, and sludges, or as otherwise defined in 14 CCR Section 18982(a)(46). Biosolids and digestate are as defined in 14 CCR Section 18982(a)(4) and 14 CCR Section 18982(a)(16.5), respectively.

- 3.28. "Paper Products" include, but are not limited to, paper janitorial supplies, cartons, wrapping, packaging, file folders, hanging files, corrugated boxes, tissue, and toweling;
- 3.29. "Post-consumer Material" means a finished material which would normally be disposed of as a solid waste, having reached its intended end-use and completed its life cycle as a consumer item, and does not include manufacturing or converting wastes.
- 3.30. "Pre-consumer Material" means material or by-products generated after manufacture of a product is completed but before the product reaches the end-use consumer. Pre- consumer material does not include mill and manufacturing trim, scrap, or broke which is generated at a manufacturing site and commonly reused on-site in the same or another manufacturing process.
- 3.31. "Printing and Writing Papers" include, but are not limited to, copy, xerographic, watermark, cotton fiber, offset, forms, computer printout paper, white wove envelopes, manila envelopes, book paper, note pads, writing tablets, newsprint, and other uncoated writing papers, posters, index cards, calendars, brochures, reports, magazines, and publications;
- 3.32. "Postconsumer Content" means any product which has served its intended use by a business or a consumer, which has been disposed and subsequently separated from solid waste for use as a constituent in a new product.
- 3.33. "Procurement of Recovered Organic Waste Products" shall mean purchase or acquisition (e.g., free delivery or free distribution from a hauler or other entity via a written agreement or contract), and end use by the Jurisdiction or others. The Jurisdiction's Annual Recovered Organic Waste Product Procurement Target can be fulfilled directly by the Jurisdiction or by Direct Service Providers through written contracts or agreements for Procurement of Recovered Organic Waste Products at the Jurisdiction's behest.
- 3.34. "Post-manufacture Content" means, waste that is created by a manufacturing process, and that is subsequently only used as a constituent in another manufacturing process.
- 3.35. "Recovered Material" means fragments of products or finished products of a manufacturing process, which has converted a resource into a commodity of real economic value, and includes pre-consumer and post-consumer material but does not include excess resources of the manufacturing process.
- 3.36. "Recovered Organic Waste Products" means products made from California, landfill- diverted recovered Organic Waste processed at a permitted or otherwise authorized operation or facility, or as otherwise defined in 14 CCR Section 18982(a)(60). Products that can be used to meet the Annual Recovered Organic Waste Product Procurement Target shall include Compost, SB 1383 Eligible Mulch, Renewable Gas from an in-vessel digestion facility, and Electricity

- Procured from Biomass Conversion as described herein and provided that such products meet requirements of 14 CCR, Division 7, Chapter 12, Article 12.
- 3.37. "Recordkeeping Designee" means the public employee appointed by the Jurisdiction Manager or their designee to track procurement and maintain records of Recovered Organic Waste Product procurement efforts both by the Jurisdiction and others, if applicable, as required by 14 CCR, Division 7, Chapter 12, Articles 12 and 13. In Sonoma County, Zero Waste Sonoma will be considered the Recordkeeping Designee.
- 3.38. "Recyclability" means that the Paper Products and Printing and Writing Paper offered or sold to the Jurisdiction are eligible to be labeled with an unqualified recyclable label as defined in 16 Code of Federal Regulations Section 260.12 (2013).
- 3.39. "Recycled-Content Paper Products and Recycled-Content Printing and Writing Paper" means such products that consist of at least thirty percent (30%), by fiber weight, postconsumer fiber, consistent with the requirements of Sections 22150 to 22154 and Sections 12200 and 12209 of the Public Contract Code, and as amended.
- 3.40. Recycled Content Standard" means the minimum level of recovered material and/or post- consumer material necessary for products to qualify as "recycled products."
- 3.41. "Recycling" means using waste as material to manufacture a new product.

 Recycling involves altering the physical form of an object or material and making a new object from the altered material.
- 3.42. "Renewable Gas" means gas derived from Organic Waste that has been diverted from a landfill and processed at an in-vessel digestion facility that is permitted or otherwise authorized by 14 CCR to recover Organic Waste.
- 3.43. "Reuse" means using an object or material again, either for its original purpose or for a similar purpose, without significantly altering the physical or chemical form of the object or material.
- 3.44. "Remanufactured Product" means any product diverted from the supply of discarded materials by refurbishing and marketing said product without substantial change to its original form.
- 3.45. "Reused Product" means any product designed to be used many times for the same or other purposes without additional processing except for specific requirements such as cleaning, painting or minor repairs.
- 3.46. "Russian River Friendly Landscaping" means working with the natural ecosystems of the Russian River region to foster soil health, to reduce runoff and pollution, prevent and reuse plant waste, and conserve water and other natural resources. The Russian River- Friendly Landscape Guidelines are a revision of the

- Bay-Friendly Landscape Guidelines by the Russian River Watershed Association (RRWA), originally published by StopWaste.Org.
- 3.47. "Source Reduction" Section 40196 of the California Public Resources Code defines source reduction as any action which causes a net reduction in the generation of solid waste. "Source Reduction" includes, but is not limited to, reducing the use of nonrecyclable materials, replacing disposable materials and products with reusable materials and products, reducing packaging, reducing the amount of yard wastes generated, establishing garbage rate structures with incentives to reduce the amount of wastes that generators produce, and increasing the efficiency of the use of paper, cardboard, glass, metal, plastic, and other materials.
- 3.48. "SB 1383" means Senate Bill 1383 of 2016 approved by the Governor on September 19, 2016, which added Sections 39730.5, 39730.6, 39730.7, and 39730.8 to the Health and Safety Code, and added Chapter 13.1 (commencing with Section 42652) to Part 3 of Division 30 of the Public Resources Code, establishing methane emissions reduction targets in a statewide effort to reduce emissions of short-lived climate pollutants, as amended, supplemented, superseded, and replaced from time to time.
- 3.49. "SB 1383 Regulations" or "SB 1383 Regulatory" means or refers to, for the purposes of this policy, the Short-Lived Climate Pollutants (SLCP): Organic Waste Reductions regulations developed by CalRecycle and adopted in 2020 that created Chapter 12 of 14 CCR, Division 7 and amended portions of regulations of 14 CCR and 27 CCR.
- 3.50. "State" means the State of California.
- 3.51. "Water-Saving Products" are those that are in the upper 25% of water conservation for all similar products, or at least 10% more water-conserving than the minimum level that meets the Federal standards.
- 3.52. "WaterSense" means a partnership program by the U.S. Environmental Protection Agency. Independent, third-party licensed certifying bodies certify that products meet EPA criteria for water efficiency and performance by following testing and certification protocols specific to each product category. Products that are certified to meet EPA specifications are allowed to bear the WaterSense label.

4. STRATEGIES FOR IMPLEMENTATION

- 4.1. Source Reduction
 - 4.1.1. Institute practices that reduce waste, encourage reuse, and result in the purchase of fewer products.
 - 4.1.2. Purchase remanufactured products such as toner cartridges, tires, furniture, equipment and automotive parts.

- 4.1.3. Consider short-term and long-term costs in comparing product alternatives. This includes evaluation of total costs expected during the time a product is owned, including, but not limited to, acquisition, extended warranties, operation, supplies, maintenance and replacement parts, disposal costs and expected lifetime compared to other alternatives.
- 4.1.4. Purchase products that are durable, long lasting, reusable or refillable and avoid purchasing one-time use or disposable products.
- 4.1.5. Request vendors eliminate packaging or use the minimum amount necessary for product protection. Vendors shall be encouraged to take back packaging for reuse. A vendor's willingness to take back packaging will be used as part of the consideration in the procurement process.
- 4.1.6. Specify a preference for packaging that is reusable, recyclable, or compostable, when suitable uses and programs exist.
- 4.1.7. Encourage vendors to take back and reuse pallets and other shipping materials.
- 4.1.8. Encourage suppliers of electronic equipment, including but not limited to computers, monitors, printers, and copiers, to take back equipment for reuse or environmentally sound recycling when discarding or replacing such equipment, whenever possible. Suppliers will be required to state their take-back, reuse or recycling programs during the procurement process.
- 4.1.9. Consider provisions in contracts with suppliers of non-electronic equipment that require suppliers to take back equipment for reuse or environmentally sound recycling when discarding or displacing such equipment, whenever possible.
- 4.1.10. Suppliers will be required to state their take back, reuse or recycling programs during the procurement process.
- 4.1.11. Promote electronic distribution of documents rather than printing or copying.
- 4.1.12. When producing paper documents, print and copy all documents on both sides to reduce the use and purchase of paper. Printers and copiers shall be set to default to duplex.
- 4.1.13. Ensure all imaging equipment is installed with energy and resource-efficient settings set as default.
- 4.1.14. Reduce the number and type of equipment needed to perform office functions to save energy and reduce purchasing and maintenance costs. Eliminate desktop printers, redundant network printers and reduce the number of fax machines leased or owned. Consider lease or purchase of

multi-function devices.

- 4.2. Recycled Content Products (SB 1383 Model Language for City Compliance)
 - 4.2.1. Requirements for City Departments
 - 4.2.1.1. Option 1: Comparable or more favorable pricing: If fitness and quality of Recycled-Content Paper Products and Recycled-Content Printing and Writing Paper are equal to that of non-recycled items, all departments and divisions of Jurisdiction shall purchase Recycled-Content Paper Products and Recycled-Content Printing and Writing Paper that consists of at least thirty percent (30%), by fiber weight, postconsumer fiber, whenever available at the same or a lesser total cost than non-recycled items.
 - 4.2.1.2. Option 2: Price preference: If fitness and quality of Recycled-Content Paper Products and Recycled-Content Printing and Writing Paper are equal to that of non-recycled items, all departments and divisions of Jurisdiction shall purchase Recycled-Content Paper Products and Recycled-Content Printing and Writing Paper that consists of at least thirty percent (30%), by fiber weight, postconsumer fiber, whenever the total cost is the same or a lesser total cost than non-recycled items.
 - 4.2.1.3. Option 3: No price preference: If fitness and quality of Recycled-Content Paper Products and Recycled-Content Printing and Writing Paper are equal to that of non-recycled items, all departments and divisions of Jurisdiction shall purchase Recycled-Content Paper Products and Recycled-Content Printing and Writing Paper (rather than non-recycled items) that consists of at least thirty percent (30%), by fiber weight, postconsumer fiber, consistent with the requirements of the Public Contract Code, Sections 22150 through 22154 and Sections 12200 and 12209, as amended.
 - 4.2.1.4. All Paper Products and Printing and Writing Paper shall be eligible to be labeled with an unqualified recyclable label as defined.
 - 4.2.1.5. Provide records to Zero Waste Sonoma of all Paper Products and Printing and Writing Paper purchases within thirty (30) days of the purchase (both recycled-content and non-recycled content, if any is purchased) made by a division or department or employee of the Jurisdiction. Records shall include a copy of the invoice or other documentation of purchase, written certifications, vendor name, purchaser name, quantity purchased, date purchased, and recycled content (including

products that contain none), and if non-Recycled-Content Paper Products and/or non-Recycled-Content Printing and Writing Paper are provided, include a description of why Recycled-Content Paper Products and/or Recycled-Content Printing and Writing Paper were not provided.

4.3. Requirements for Vendors

- 4.3.1. All vendors that provide Paper Products (including janitorial Paper Products) and Printing and Writing Paper to Jurisdiction shall:
 - 4.3.1.1. Provide Recycled-Content Paper Products and Recycled-Content Printing and Writing Paper that consists of at least thirty percent (30%), by fiber weight, postconsumer fiber, if fitness and quality are equal to that of non-recycled item.
 - 4.3.1.2. Only provide Paper Products and Printing and Writing Papers that meet Federal Trade Commission Recyclability standard as defined in Title 16 Code of Federal Regulations Section 260.12 (2013).
 - 4.3.1.3. Certify in writing, under penalty of perjury, the minimum percentage of postconsumer material in the Paper Products and Printing and Writing Paper offered or sold to the Jurisdiction. This certification requirement may be waived if the percentage of postconsumer material in the Paper Products, Printing and Writing Paper, or both can be verified by a product label, catalog, invoice, or a manufacturer or vendor internet website.
 - 4.3.1.4. Certify in writing, under penalty of perjury, that the Paper Products and Printing and Writing Paper offered or sold to the Jurisdiction is eligible to be labeled with an unqualified recyclable label as defined
 - 4.3.1.5. Provide records to Zero Waste Sonoma of all Paper Products and Printing and Writing Paper purchased from the vendor within thirty (30) days of the purchase (both recycled-content and non-recycled content, if any is purchased) made by a division or department or employee of the Jurisdiction. Records shall include a copy of the invoice or other documentation of purchase, written certifications as required in Section 4.2.A.3-4 for recycled-content purchases, purchaser name, quantity purchased, date purchased, and recycled content (including products that contain none), and if non-Recycled-Content Paper Products and/or non- Recycled-Content Printing and Writing Paper are provided, include a description of why Recycled-Content Paper Products and/or Recycled-Content Printing and Writing Paper were not provided.

- 4.3.2. All vendors providing printing services to the Jurisdiction via a printing contract or written agreement, shall use Printing and Writing Paper that consists of at least thirty percent (30%), by fiber weight, postconsumer fiber.
- 4.4. Recovered Organic Waste Product Procurement (SB 1383 Model Language for Jurisdiction Compliance)

4.4.1. Procurement Target

- 4.4.1.1. Jurisdiction will annually procure for use or giveaway a quantity of Recovered Organic Waste Products that meets or exceeds its Annual Recovered Organic Waste Product Procurement Target.
- 4.4.1.2. To be eligible to meet the Annual Recovered Organic Waste Product Procurement Target, products that may be procured include the following SB 1383 eligible Compost, SB 1383 eligible Mulch, Renewable Gas (in the form of transportation fuel, electricity, or heat), and Electricity Procured from Biomass Conversion.
- 4.4.2. Requirements for City Departments
 - 4.4.2.1. Compost and SB 1383 Eligible Mulch procurement. Divisions and departments responsible for landscaping maintenance, renovation, or construction shall:
 - 4.4.2.1.1. Use Compost and SB 1383 Eligible Mulch produced from recovered Organic Waste, as defined in Section 2.8 and 2.R of this Policy, for landscaping maintenance, renovation, or construction, as practicable, whenever available, and capable of meeting quality standards and criteria specified. SB 1383 Eligible Mulch used for land application must meet or exceed the physical contamination, maximum metal concentration and pathogen density standards specified in 14 CCR Section 17852(a)(24.5)(A)(1) through (3).
 - 4.4.2.1.2. When the City uses Compost and SB 1383 Eligible Mulch and the applications are subject to the City's Water Efficient Landscaping
 - 4.4.2.1.3. Ordinance (WELO), pursuant to Sebastopol Municipal Code Section 15.36.010, the City will comply with one of the following, whichever is more stringent, (i) the City's WELO, Code Section

15.36.010, if more stringent than the State's Model Water Efficient Landscape Ordinance (MWELO), or (ii) Sections 492.6 (a)(3)(B), (C), (D), and (G) of the State's Model Water Efficient Landscape Ordinance, Title 23, Division 2, Chapter 2.7 of the CCR, as amended September 15, 2015, which requires the submittal of a landscape design plan with a "Soil Preparation, Mulch, and Amendments Section."

- 4.4.2.1.4. For landscape installations, Compost at a rate of a minimum of 4 cubic yards per 1,000 square feet of permeable area shall be incorporated to a depth of six (6) inches into the soil. Soils with greater than six percent (6%) organic matter in the top six (6) inches of soil are exempt from adding Compost and tilling.
- 4.4.2.1.5. Apply a minimum three- (3-) inch layer of mulch on all exposed soil surfaces of planting areas except in turf areas, creeping or rooting groundcovers, or direct seeding applications where mulch is contraindicated. To provide habitat for beneficial insects and other wildlife, leave up to five percent (5%) of the landscape area without mulch. Designated insect habitat must be included in the landscape design plan as such.
- 4.4.2.1.6. Procure mulch materials made from recycled or post-consumer materials rather than inorganic materials or virgin forest products unless the recycled post-consumer organic products are not locally available. Organic mulches are not required where prohibited by local Fuel Modification Plan Guidelines or other applicable local ordinances.
- 4.4.2.1.7. For all mulch that is land applied, procure SB 1383 Eligible Mulch that meets or exceeds the physical contamination, maximum metal concentration, and pathogen density standards for land applications. The mulch must also be produced at a permitted composting facility, transfer station, or landfill. The procured mulch cannot be from a chipping and grinding operation, as specified in 12 CCR Section 18993.1 (f)(4).
- 4.4.2.1.8. Keep records, including invoices or proof of Recovered Organic Waste Product procurement

- (either through purchase or acquisition), and submit records to Zero Waste Sonoma, upon completion of project. Records shall include general procurement records, including:
- 4.4.2.1.9. General description of how and where the product was used and applied, if applicable;
- 4.4.2.1.10. Source of product, including name, physical location, and contact information for each entity, operation, or facility from whom the Recovered Organic Waste Products were procured;
- 4.4.2.1.11. Type of product;
- 4.4.2.1.12. Quantity of each product; and,
- 4.4.2.1.13. Invoice or other record demonstrating purchase or procurement.
- 4.4.2.2. For Compost and SB 1383 Eligible Mulch provided to residents through giveaway events or other types of distribution methods, keep records of the Compost and SB 1383 Eligible Mulch provided to residents. Records shall be maintained and submitted to Zero Waste Sonoma in accordance with the requirements specified in Section 3.2.A.3.
- 4.4.2.3. For procurement of SB 1383 Eligible Mulch, maintain an updated copy of the ordinance or enforceable mechanism(s) requiring that the mulch procured by the City or Direct Service Provider meets the land application standards specified, as it may be amended from time to time, as currently reflected in Municipal Code Section
- 4.4.2.4. When Procurement of Recovered Organic Waste Products occurs through a Direct Service Provider, enter into a written contract or agreement or execute a purchase order with enforceable provisions that includes: (i) definitions and specifications for SB 1383 Eligible Mulch, Compost, Renewable Gas, and/or Electricity Procured from Biomass Conversion; and, (ii) an enforcement mechanism (e.g., termination, liquidated damages) in the event the Direct Service Provider is not compliant with the requirements.
- 4.4.2.5. Renewable Gas procurement (used for fuel for transportation, electricity, or heating applications). For Renewable Gas procurement, Jurisdiction shall:
 - 4.4.2.5.1. Procure Renewable Gas made from recovered

Organic Waste for transportation fuel, electricity, and heating applications to the degree that it is appropriate and available for the Jurisdiction and to help meet the Annual Recovered Organic Waste Product Procurement Target.

4.4.2.5.2. Keep records in the same manner for the amount of Renewable Gas procured and used by the Jurisdiction, including the general procurement record information specified in Section 3.2.A.3.a, and submit records to Zero Waste Sonoma on a quarterly schedule. The quarterly schedule shall be as follows: Renewable Gas records are to be provided to Zero Waste Sonoma by April 15 for January 1 through March 31, July 15 for April 1 through June 30, October 15 for July 1 through September 30, and January 15 for October 1 through December 31. Jurisdiction shall additionally obtain the documentation and submit records specified.

4.4.3. Requirements for Direct Service Providers

- 4.4.3.1. Direct Service Providers of landscaping maintenance, renovation, and construction shall:
 - 4.4.3.1.1. Use Compost and SB 1383 Eligible Mulch, as practicable, produced from recovered Organic Waste, as defined in Section 2.8 and 2.R of this Policy, for all landscaping renovations, construction, or maintenance performed for the Jurisdiction, whenever available, and capable of meeting quality standards and criteria specified. SB 1383 Eligible Mulch used for land application shall comply with 14 CCR, Division 7, Chapter 12, Article 12 and must meet or exceed the physical contamination, maximum metal concentration and pathogen density standards specified in 14 CCR Section 17852(a)(24.5)(A)(1) through (3).If Direct Service Provider is subject to the City's WELO
 - 4.4.3.1.2. pursuant to Jurisdiction Code Section 15.36.010 and Sections 492.6 (a)(3)(B), (C), (D), and (G) of the State's MWELO, Title 23, Division 2, Chapter 2.7 of the CCR, as amended September 15, 2015, which requires the submittal of a landscape design plan with a "Soil Preparation, Mulch, and Amendments Section."

- 4.4.3.1.3. For landscape installations, Compost at a rate of a minimum of 4 cubic yards per 1,000 square feet of permeable area shall be incorporated to a depth of six (6) inches into the soil. Soils with greater than six percent (6%) organic matter in the top six (6) inches of soil are exempt from adding Compost and tilling.
- 4.4.3.1.4. Apply a minimum three- (3-) inch layer of mulch on all exposed soil surfaces of planting areas except in turf areas, creeping or rooting groundcovers, or direct seeding applications where mulch is contraindicated. To provide habitat for beneficial insects and other wildlife, leave up to five percent (5%) of the landscape area without mulch. Designated insect habitat must be included in the landscape design plan as such.
- 4.4.3.1.5. Procure organic mulch materials made from recycled or post- consumer materials rather than inorganic materials or virgin forest products unless the recycled post-consumer organic products are not locally available. Organic mulches are not required where prohibited by local Fuel Modification Plan Guidelines or other applicable local ordinances.
- 4.4.3.1.6. For all mulch that is land applied, procure SB 1383 Eligible Mulch that meets or exceeds the physical contamination, maximum metal concentration, and pathogen density standards for land applications specified.
- 4.4.3.1.7. Keep and provide records of Procurement of Recovered Organic Waste Products (either through purchase or acquisition) to Recordkeeping Designee, upon completion of projects.

 Information to be provided shall include general description of how and where the product was used and if applicable, applied; source of product, including name, physical location, and contact information for each entity, operation, or facility from whom the Recovered Organic Waste Products wereprocured, type of product, quantity of each product; and invoice or other record demonstrating purchase or procurement.
- 4.4.3.2. Direct Service Provider of Organic Waste collection services

shall:

- 4.4.3.2.1. Provide a specified quantity of Compost or SB 1383 Eligible Mulch to Jurisdiction and its customers via periodic "giveaways" as specified in a franchise agreement or other agreement.
- 4.4.3.2.2. Keep and provide records to the City including the following dates provided, source of product including name, physical location and contact information for each entity, operation or facility from whom the Recovered Organic Waste Products were procured, type of product, quantity provided; and invoice or other record or documentation demonstrating purchase, procurement, or transfer of material to giveaway location.

4.5. Energy Efficient and Water Saving Products

- 4.5.1. Purchase energy-efficient equipment with the most up-to-date energy efficiency functions. This includes, but is not limited to, high efficiency space heating systems and high efficiency space cooling equipment.
- 4.5.2. Replace inefficient interior lighting with energy-efficient equipment. Replace inefficient exterior lighting, street lighting and traffic signal lights with energy-efficient equipment. Minimize exterior lighting where possible to avoid unnecessary lighting of architectural and landscape features while providing adequate illumination for safety and accessibility.
- 4.5.3. Purchase U.S. EPA Energy Star certified products when available. When Energy Star labels are not available, choose energy-efficient products that are in the upper 25% of energy efficiency as designated by the Federal Energy Management Program.
- 4.5.4. Purchase U.S. EPA WaterSense labeled water-saving products when available and practicable. This includes, but is not limited to, high-performance fixtures like toilets, low-flow faucets and aerators, and upgraded irrigation systems.

4.6. Green Building Products and Practices

- 4.6.1. The City will comply with the adopted Green Building Code guidelines and green points system for the construction of all permanent municipal building and renovation projects which exceed 2,000 square feet in area.
- 4.6.2. In accordance with California Public Contract Code, Sec. 10409, purchase re- refined lubricating and industrial oil for use in its vehicles

- and other equipment, as long as it is certified by the American Petroleum Institute (API) as appropriate for use in such equipment. This section does not preclude the purchase of virgin-oil products for exclusive use in vehicles whose warranties expressly prohibit the use of products containing recycled oil.
- 4.6.3. When specifying asphalt, concrete, aggregate base or portland cement concrete for construction projects, use recycled, reusable or reground materials.
- 4.6.4. Specify and purchase recycled content traffic control products, including signs, cones, parking stops, delineators, channelizers and barricades.

4.7. Landscaping Products and Practices

- 4.7.1. Employ Russian River Friendly Landscaping or sustainable landscape management techniques for all landscape renovations, construction and maintenance, including workers and contractors providing landscaping services, including, but not limited to, integrated pest management, grasscycling, drip irrigation, computerized central irrigation linked with the local weather station, composting, and procurement and use of mulch and compost that give preference to those produced from regionally generated plant debris and/or food scrap programs.
- 4.7.2. Choose a Russian River-Friendly Qualified Landscape Professional for landscape design and maintenance services. Training and qualifications shall include landscaping locally, landscaping for less to the landfill, nurturing the soil, conserving water, conserving energy, protecting water and air quality, and creating wildlife habitat.
- 4.7.3. Select plants to minimize waste by choosing species for purchase that are appropriate to the microclimate, species that can grow to their natural size in the space allotted them, and perennials rather than annuals for color. Native and drought-tolerant plants that require no or minimal watering once established are preferred.
- 4.7.4. Hardscapes and landscape structures constructed of recycled content materials are encouraged. Limit the amount of impervious surfaces in the landscape. Permeable substitutes, such as permeable asphalt or pavers, are encouraged for walkways, patios and driveways.
- 4.8. Household Hazardous Waste and Pollution Prevention Products and Practices
 - 4.8.1. Manage pest problems through prevention and physical, mechanical and biological controls when contractors maintain buildings and landscapes. Either adopt and implement an Organic Pest Management (OPM) policy and practices or adopt andimplement an Integrated Pest Management (1PM) policy and practices using the least toxic pest control as a last

- resort. Anticoagulant rodenticides shall never be used.
- 4.8.2. Use products with the lowest amount of volatile organic compounds (VOCs), highest recycled or reused content, low or no formaldehyde and no halogenated organic flame retardants when purchasing building maintenance materials such as paint, carpeting, adhesives, furniture and casework.
- 4.8.3. Purchase or require janitorial contractors to supply industrial and institutional cleaning products that meet Green Seal, EPA Safer Choice, or UL/Ecologo certification standards for environmental preferability and performance.
- 4.8.4. Purchase, or require janitorial contractors to supply, vacuum cleaners that meet the requirements of the Carpet and Rug Institute Green Label/Seal of Approval Program for soil removal, dust containment and carpet fiber retention for indoor air quality protection and performance cleaning standards. Other janitorial cleaning equipment should be capable of capturing fine particulates, removing sufficient moisture so as to dry within 24 hours, operate with a sound level less than 70dBA, and use high- efficiency, low-emissions engines.
- 4.8.5. Purchase paper, paper products, and janitorial paper products that are unbleached or are processed without chlorine or chlorine derivatives.
- 4.8.6. Prohibit the purchase of products that use polyvinyl chloride (PVC) such as, but not limited to, furniture and flooring.
- 4.8.7. Prohibit the purchase of food service ware containing per- and polyfluoroalkyl substances (PFAS).
- 4.8.8. Purchase products and equipment with no lead or mercury whenever possible. For products that contain lead or mercury, preference should be given to those products with lower quantities of these metals and to vendors with established lead and mercury recovery programs. In addition, whenever lead- or mercury-containing products require disposal, products will be disposed in the most environmentally safe manner possible. All fluorescent lamps and batteries will be recycled.
- 4.8.9. Purchase or specify personal computers, displays, imaging equipment and televisions that meet, at a minimum, all Electronic Product Environmental Assessment Tool (EPEAT) environmental criteria designated as "required" as contained in the IEEE 1680 family of Environmental Assessment Standards.
- 4.8.10. Purchase or specify office furniture that meets the California Bureau of Household Goods and Services (BHGS) standard Technical Bulletin 117-2013 for testing upholstered furniture flammability without the use of

flame retardant chemicals.

- 4.8.11. Purchase or specify commercial carpeting that meets NSF/ANSI 140 Standard for Sustainable Carpet Assessment and require old carpet that is removed be recycled.
- 4.8.12. Purchase or specify non-carpet floor coverings that meet NSF/ANSI 332 Standard for Resilient Flooring including vinyl, linoleum and rubber flooring. In conjunction with California State agency requirements, at least 50 percent of the quantity of paint used for architectural projects should contain reused or recycled paint with a recycled content consisting of at least 50 percent post-consumer paint. Reused paint can be acquired from the Sonoma HHW Facility by either visiting the reuse lockers or by prearranging remixed paint in 5-gallon containers in off-white, tan, light grey, or light green.
- 4.8.13. When replacing vehicles, consider less-polluting alternatives to diesel such as compressed natural gas, bio-based fuels, hybrids, electric batteries, and fuel cells, as available.

4.9. Fiber-only Products

- 4.9.1. Use paper, paper products and construction products made from non-wood, plant-based contents such as agricultural crops and residues.
- 4.9.2. Priority should be given to reusable food service ware, however, if single-use food service ware is purchased, it is to be fiber only and BPI certified
- 4.9.3. Ask vendors to provide proof of compliance with ASTM standards for compostable, biodegradable and degradable plastic products upon request. One acceptable proof of compliance for compostable plastic products will be certification by the Biodegradable Products Institute (BPI).

4.10. Forest Conservation Products

- 4.10.1. To the greatest extent practicable, do not procure wood products such as lumber and paper that originate from forests harvested in an environmentally unsustainable manner. When possible, give preference to wood products that are certified to be sustainably harvested by a comprehensive, performance-based certification system. The certification system shall include independent third-party audits, with standards equivalent to, or stricter than, those of the Forest Stewardship Council certification.
- 4.10.2. Encourage the purchase or use of previously used or salvaged wood and wood products whenever practicable

5. RECORDKEEPING RESPONSIBILITIES

- 5.1. The department will be the responsible department and will select an employee to act as the Recordkeeping Designee that will be responsible for organizing records pertaining to Procurement of Recovered Organic Waste Products and Recycled-Content Paper Products and Recycled-Content Printing and Writing Paper. The Recordkeeping Designee shall communicate frequently with Zero Waste Sonoma to transfer all the required documentation for reporting to CalRecycle.
- 5.2. The Recordkeeping Designee will do the following to track Procurement of Recovered Organic Waste Products, Recycled-Content Paper Products, and Recycled-Content Printing and Writing Paper:
 - 5.2.1. Collect and collate copies of invoices or receipts (paper or electronic) or other proof of purchase that describe the procurement of Printing and Writing Paper and Paper Products, including the volume and type of all paper purchases; and, copies of certifications and other required verifications from all departments and/or divisions procuring Paper Products and Printing and Writing Paper (whether or not they contain recycled content) and/or from the vendors providing Printing and Writing Paper and Paper Products. These records must be kept as part of Jurisdiction's documentation.
 - 5.2.2. Collect and collate copies of invoices or receipts or documentation evidencing procurement from all departments and divisions procuring Recovered Organic Waste Products and invoices or similar records from vendors/contractors/others procuring Recovered Organic Waste Products on behalf of the Jurisdiction to develop evidence of Jurisdiction meeting its Annual Recovered Organic Waste Product Procurement Target. These records must be kept as part of the Jurisdiction's documentation.
 - 5.2.3. Collect, collate, and maintain documentation submitted by the Jurisdiction, Direct Service Providers, and/or vendors, including the information reported to the Recordkeeping Designee.
 - 5.2.4. Compile an annual report on the Jurisdiction's direct procurement, and vendor/other procurement on behalf of the Jurisdiction, of Recovered Organic Waste Products, Recycled-Content Paper Products, and Recycled-Content Printing and Writing Paper, consistent with the recordkeeping requirements contained in 14 CCR Section 18993.2 for the Annual Recovered Organic Waste Product Procurement Target and 14 CCR Section 18993.4 for Recycled-Content Paper Products and Recycled- Content Printing and Writing Paper procurement. This report shall be made available to the Jurisdiction's responsible entity for compiling the annual report to be submitted to CalRecycle (which will include a description of compliance on many other SB 1383 regulatory requirements). The procurement report shall also be shared with Council, JPA or other regulating body annually as evidence of implementing this

Policy.

6. RESPONSIBILITIES

- 6.1. The health and safety of workers and citizens is of utmost importance and takes precedence over all other practices. Nevertheless, the duty to act in a fiscally responsible as well as a timely manner is recognized.
- 6.2. Nothing contained in this policy shall be construed as requiring a department, purchaser or contractor to procure products that do not perform adequately for their intended use, exclude adequate competition, risk the health or safety of workers and citizens, or are not available at a reasonable price in a reasonable period of time
- 6.3. Nothing contained in this policy shall be construed as requiring the jurisdiction, department, purchaser, or contractor to take any action that conflicts with local, state or federal requirements.
- 6.4. The jurisdiction has made significant investments in developing a successful recycling system and recognizes that recycled content products are essential to the continuingviability of that recycling system and for the foundation of an environmentally sound production system. Therefore, to the greatest extent practicable, recycled content shall be included in products that also meet other specifications, such as chlorine free or bio- based.

7. IMPLEMENTATION

- 7.1. The City Manager shall implement this policy in coordination with other appropriate personnel.
- 7.2. Require successful vendors to certify in writing that the environmental attributes claimed in competitive proposals are accurate. In compliance with State law, vendors shall be required to specify the minimum or actual percentage of recovered and post-consumer material in their products, even when such percentages are zero.
- 7.3. Upon request, buyers making the selection from competitive procurement process shall be able to provide justification for product choices that do not meet the environmentally preferable purchasing criteria in this policy.
- 7.4. Include businesses certified by the Bay Area Green Business Program in purchasing requests for products and services.
- 7.5. Encourage vendors, contractors and grantees to comply with applicable sections of this policy for products and services provided.

8. PROGRAM EVALUATION

8.1. The City Manager shall periodically evaluate the success of this policy's implementation

9. EXCEPTIONS

Every effort will be made to adhere to the Environmentally Preferable Purchasing Policy to the extent possible, recognizing that certain procurement decisions such as for cleaning products, janitorial equipment, and electronics may be outside of the City's authority.

IX. PUBLIC PROJECTS

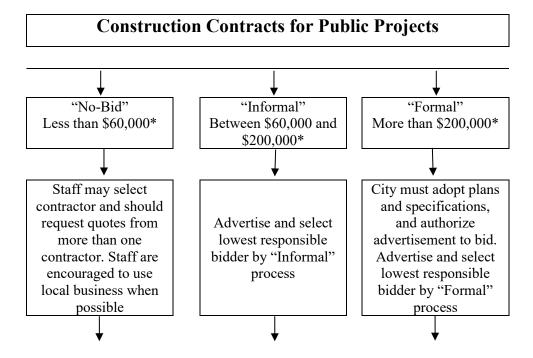
Accounting procedures were established by the California Uniform Public Construction Cost Accounting Commission, and are detailed in the Commission's Accounting Policies and Procedures Manual. Public Contract Code (PCC) §22000-22050 describe both the informal and formal bidding procedures, project dollar thresholds, bidding and noticing requirements, rejection of bids, the definition and procedure for emergency Public Projects, and other mandates related to California Uniform Public Construction Cost Accounting Act (CUPCCAA).

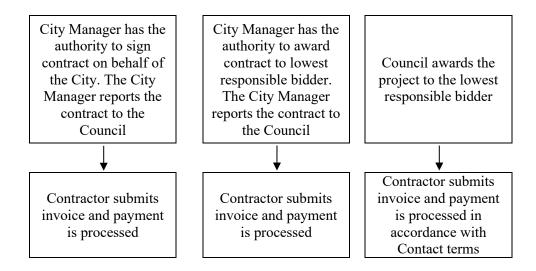
Rather than the City's Purchasing Policy, Public Projects are subject to definitions, terms and conditions specified in the CUPCCAA, PCC Section 2200, et seq., as may be amended from time to time. When PCC requirements contradict City requirements, the PCC will apply. PCC § 22002(c), as may be amended, defines a "Public Project" as:

- (c) "Public project" means any of the following:
 - 1) Construction, reconstruction, erection, alteration, renovation, improvement, demolition, and repair work involving any publicly owned, leased, or operated facility.
 - 2) Painting or repainting of any publicly owned, leased, or operated facility.
 - 3) In the case of a publicly owned utility system, "public project" shall include only the construction, erection, improvement, or repair of dams, reservoirs, power-plants, and electrical transmission lines of 230,000 volts and higher.
- (d) "Public project" does not include maintenance work. For purposes of this section, "maintenance work" includes all of the following:
 - 1) Routine, recurring, and usual work for the preservation or protection of any publicly owned or publicly operated facility for its intended purposes.
 - 2) Minor repainting.
 - 3) Resurfacing of streets and highways at less than one inch.
 - 4) Landscape maintenance, including mowing, watering, trimming, pruning, planting, replacement of plants, and servicing of irrigation and sprinkler systems.

- 5) Work performed to keep, operate, and maintain publicly owned water, power, or waste disposal systems, including, but not limited to, dams, reservoirs, power-plants, and electrical transmission lines of 230,000 volts and higher.
- (e) For purposes of this chapter, "facility" means any plant, building, structure, ground facility, utility system, subject to the limitation found in paragraph (3) of subdivision (c), real property, streets and highways, or other public work improvement.
- (f) Every November of each year, Department of Public Works will send out a written notice to all constructions trade journals designated for the City under PCC §22036(c), inviting all licensed contractors to register on the City's Bidders List for Notification of Informal Bids for the following calendar year. A qualified bidders' list can be obtained at the Public Works Department.
- (g) City Council adopted Resolution No. 5763 electing that the City be subject to the CUPPCCAA.
- (g) Projects valued at less than \$200,000, or as may be revised from time to time by the State of California, may be let by informal bidding, in accordance with the informal bidding procedures of the Uniform Public Construction Cost Accounting Act. Projects valued at less than \$60,000, or as may be revised from time to time by the State of California, may be performed by City forces or be let by informal quotes and negotiated price.

The following diagram illustrates the steps to follow for construction contracts:





* Dollar limits as may be revised, from time to time by the State of California, shall apply.

EXCEPTIONS TO COMPETITIVE BIDDING

Competitive bidding may be waived in the case of an emergency as defined above or when:

- The items or services to be furnished are in such short supply that there is no competition.
- Where the specifications or other restrictions limit the number of prospective suppliers.
- Where the skill or knowledge of a particular individual is sought.
- Piggy-backing" or consolidating its procurement with that of another agency or entity constituted for governmental purposes; provided that the commodities or contractual services to be procured have been subjected to competitive bidding by said other agency or entity and documentation of such competitive bidding exists.

CHANGE ORDERS, TASK ORDERS, AND CONTRACT AMENDMENTS

A substantial change to a Purchase Order or Contract (i.e., pricing, terms and conditions, specifications and/or scope of work) shall be documented as a Change Order, Task Order, or Contract Amendment.

- **a.** Department Heads or their designees may sign Change Orders, Task Orders, and Contract Amendments for purchases and contracts up to \$5,000.
- **b.** When the initial purchase or contract exceeds \$5,000, the signature authority for that purchase shall be the City Manager or his/her designee.
- c. Change Orders, Task Orders, and Contract Amendments generally should not exceed 10% of the original contract amount, unless authorized by the City Manager or his/her designee. A new scope of work and/or a new contract may be required when the change

- exceeds 10% of the original amount. The signature authority for this purchase shall be the City Manager or his/her designee
- **d.** A Change Order, Task Order or Contract Amendment is not required when taxes, shipping and/or handling cause a purchase to exceed the authorized (Purchase Order) amount; the signatory limit may also be exceeded in that circumstance.

This section replaces and rescinds Council Policy #27 (Change Orders), Administrative Policy #27 (Work Order Procedures), #3 (Small Purchase Order Procedures) and #17 (Processing Invoices)

X. URGENT AND EMERGENCY PURCHASES

Sound judgment shall be used in keeping urgent and emergency purchases to an absolute minimum. Specific procedures for managing these purchases shall apply, as determined by the Purchasing Agent.

- a. Urgent Purchases Immediate purchases of material, supplies, equipment, vehicle and services may be made when an urgent circumstance (as defined in the Purchasing Policies) exists, and procurement should not be delayed by use of normal competitive and financial procedures. Urgent purchases of up to \$5,000 shall be authorized by the Department Head or designee; the City Manager may authorize urgent purchases up to \$50,000. Urgent purchases shall be followed, as soon as practical, with submission of a written justification for the purchase having been made outside normal procedures.
- **b.** Emergency Purchases In an emergency (as defined in the Purchasing Policy), the City Manager or designee may authorize the immediate purchase of material, supplies, equipment, and services, including those in excess of his/her City Council-approved signature threshold. Such purchases shall be followed, as soon as practical, with submission of a written justification for the purchase having been made outside normal procedures. City Council shall be notified, at its next regular meeting, of any emergency purchases in excess of \$50,000.
 - a. Poor and/or lack of planning does not constitute justification for an urgent and emergency condition. An urgent and/or emergency condition is defined as "a situation that creates a threat to public health, welfare, safety, or public property such as floods, epidemics, riots, fire, unexpected equipment failures, or such other reasons as may be determined by the City Manager or his/her designee." An urgent and emergency purchase may be made when the existence of an urgent and/or emergency condition creates an immediate and serious need for goods or services that cannot be met through normal procurement methods.
- c. In the case of a disaster or for civil defense, nothing contained in this document shall limit the authority of the City Manager to make purchases and take such other emergency steps as are, or may be, authorized by the City Council, including opening a line or lines of credit to accommodate necessary purchases.

- **d.** Emergency purchases related to Public Projects are authorized under jurisdiction of the Public Contract Code/UCCAP, and are subject to definitions, regulations and processes that vary from City policy. Emergency purchases to repair or replace public facilities may proceed prior to adoption of the working details, drawing, plans and specifications, only when in accordance with the UCAAP definition and requirements. Staff responsible for Public Projects shall be held accountable for compliance with these requirements.
- e. Should any urgent or emergency purchase cause any budget line item to exceed the approved budget, the Department shall request City Manager approval to exceed and amend the budget, subject to subsequent City Council approval of an additional budget appropriation or budget amendment to cover the purchase. This section runs concurrent with the Amended City Council Policy #69 (Financial Policies).

XI. DISPOSAL OF SURPLUS PROPERTY

The City Manager or designee is authorized to exchange, trade-in, sell and dispose of surplus property having salvage value in the open market, by public auction, by competitive sealed bids or by exchange or trade in for new goods. The sale or lease of surplus property to a governmental, public or quasi-public agency may be without advertisement for or receipt of bids. Employees are not eligible to receive or purchase surplus property, however, employees may receive personalized items, and receive or purchase at market value items considered to be memorial or commemorative in nature, subject to City Manager approval. This section replaces and rescinds Council Policy #3 (Disposal of Surplus City Property to Qualified Charitable Organizations)

XII. PROPERTY WITH NO SALVAGE VALUE

Surplus property with no salvage value, as determined by the Department and recommended by the Administrative Services Director to the City Manager or designee, shall be disposed of in a manner that salvages recyclable components, if practical.

XIII. UNCLAIMED, SEIZED OR ABANDONED PROPERTY

The Department is hereby authorized to make recommendation to the City Manager to sell or dispose of all goods in the possession or custody of the Police Department which are unclaimed, seized and/or abandoned and may be legally disposed of by the City.

XIV. DONATIONS OF SURPLUS PROPERTY

Upon approval in advance in writing by the Administrative Services Director with the City Manager approval, surplus property may be donated to governmental, public or quasi-public agencies, charitable or non-profit organizations on a first-come first-served basis to be utilized for non-profit purposes.

XV. REPORTING

The Department shall provide regular reports to the City Manager indicating surplus property disposed of, the method of disposal, and the amounts received from disposal, and shall maintain

records for public inspection relative to the disposal of surplus property for a period of time in compliance with State law and the City's records retention schedule. Annual reports shall be provided to City Council accordingly.

XVI. CAPITAL EQUIPMENT

Purchase of equipment or furniture at a unit cost of \$10,000 or greater with a useful life greater than 5 years shall be capitalized. At the time of receipt, an asset number shall be issued and affixed to the asset.

XVII. INFORMATION TECHNOLOGY-RELATED PURCHASES

To keep costs under control and assure implemented technologies work together harmoniously and meet staff needs, the City shall work with our I.T consultant to standardize and control all purchases of equipment, including but not limited to desktops, laptops, and other electronic devices.

- **a.** With limited exceptions, the department shall include in its annual budget funding to support technology purchases. While the Information Technology consultant may provide support for specific departmental technology needs, those needs shall be funded through department budgets.
- **b.** The list of those authorized by the City Manager to request technology purchases shall be maintained by the Administrative Services (Finance) Department.

XVIII. CREDIT CARDS

The City Manager or designee may acquire credit cards in the name of the City for use by designated City Department Heads. The City shall maintain a written log of credit cards. Department Heads assigned credit cards will sign an acknowledgement form (Exhibit A) agreeing to the limitations of the card use as described below.

- May be used to charge necessary supplies and equipment, authorized travel, food and lodging for the person in possession of the credit card and any other City employee.
- May be used for the purchase of gas, oil, supplies, and repairs for City vehicles.
- May be used to purchase conference/seminar registration, airline, hotel, meals, car rental costs for the City Council, City Manager, or other City employee.
- May be acquired for vendors (i.e. Office Depot, Sebastopol Hardware, etc.)
- May not be used for personal benefit or personal use.
- May not be issued to members of the City Council. They will be reimbursed according to the City's established Reimbursement Policy.

Must be returned to the City upon termination or resignation prior to receiving their last paycheck.

Misuse of the credit card privilege can result in disciplinary action, including termination.

Receipts for all credit card expenditures must be promptly turned into the Administrative Services (Finance) Department along with appropriate documentation stating the purpose of the expenditure.

Credit card limits are as follows:

City Manager	\$10,000
Assistant City Manager/City Clerk	\$10,000
Administrative Services Director	\$10,000
Planning Director	\$5,000
Building Official	\$5,000
Engineering Manager	\$5,000
Police Chief	\$5,000
Fire Chief	\$5,000
Public Works Superintendent	\$5,000

This section replaces and rescinds Council Policy #71 (Credit Card Use Policy)

XIX. PURCHASE ORDERS

A signed purchase order will be made for all expenditures in excess of \$5,000 and a copy will be given to the Administrative Services (Finance) Department. Purchase orders should be approved (signed by the City Manager or his/her designee) prior to making the actual purchase or commitment of funds. It is the responsibility of each department directors/managers to verify that the funding amount of the requested purchase is available before authorizing the purchase order.

XX. PETTY CASH FUND

A Petty Cash fund of \$200 will be established for each City department. Expenditures up to \$20 may be made for postage, freight, permit fees, licenses and similar charges, and employee expenses. In each instance a written receipt for payment is required. The Administrative Services Director or designee will be responsible for the Petty Cash Fund.

XXI. PREVAILING WAGES

State Law requires that contractors pay their workers "prevailing wages" when a project is a "public work". The meaning of "public works" is defined in the California Labor Code Section 1720-1743. Therefore, the City will affirmatively state in all "public works" contracts over \$1,000 that contractors are required to pay their workers "prevailing wages".

agreements,	equipment sup	ply contracts a	nd construction	documents, profession as needed disclosure of an a	d. City contracts
-					-

EXHIBIT A

CITY OF SEBASTOPOL CREDIT CARD HOLDER AGREEMENT Employee: Department: (Cardholder) The Cardholder has been issued a City credit card and hereby agrees to comply with all terms and conditions set forth in the City's Purchasing policy, including but not limited to: 1. Official Use Only. Charging personal expenses on City cards is a misuse of public funds even if the intent is to reimburse the City at a later time and may result in disciplinary action, including termination, at the City Manager's discretion. 2. Timely, Accurate and Supported Payments. Credit card payments will be processed on a timely basis, and adequate supporting documentation (such as vendor order forms, receipts, invoices and credit card receipts) will be retained for all charges and submitted to the Administrative Services (Finance) Department. 3. **Disputed Charges.** It is the responsibility of the cardholder to immediately notify the vendor and issuing bank of any disputed charges. 4. Lost or Stolen Cards. The issuing bank and the Administrative Services (Finance) Department will be notified immediately of a lost or stolen card. Failure to do so could make the Cardholder responsible for any fraudulent use of the card. 5. Surrender Upon Request or Separation. The credit card will be immediately surrendered upon separation from the City or upon request of the City Manager or designee. Use of the credit card for any purpose after its surrender is prohibited. The bottom section of this form will be signed upon return of the credit card. 6. Credit Card Limit. The credit limit of this card is \$... Cardholder Signature Date RETURN OF CREDIT CARD UPON SEPARATION FROM CITY EMPLOYMENT I HEREBY SURRENDER the credit card issued to me by the City of Sebastopol to the Administrative Services Director. I declare that all outstanding charges on the credit card are for official City business and will be paid through established procedures. Cardholder Signature Administrative Services Director Date Date

Zero Waste Sonoma Environmentally Preferable Purchasing (EPP) Model Policy

1. STATEMENT OF POLICY

The Environmentally Preferable Purchasing Policy will commit the Agency to:

- 1.1 Protect and conserve natural resources, water, and energy;
- 1.2 Minimize the contribution to climate change, pollution, and solid waste disposal;
- 1.3 Institute practices that reduce waste by increasing product efficiency and effectiveness;
- 1.4 Purchase products that minimize environmental impacts, toxics, pollution, and hazards to worker and community safety;
- 1.5 Purchase products that include recycled content, are durable and long-lasting, conserve energy and water, use agricultural fibers and residues, use unbleached or chlorine free manufacturing processes, are lead-free and mercury-free, and use wood from sustainably harvested forests; and
- 1.6 Comply with State requirements as contained in the SB 1383 procurement regulations to procure a specified amount of Recovered Organic Waste Products to support Organic Waste disposal reduction targets and markets for products made from recycled and recovered Organic Waste materials.*

2. PURPOSE

The purpose of the policy is to incorporate considerations that include the following:

- 2.1 Conserve natural resources;
- 2.2 Minimize environmental impacts such as pollution and use of water and energy;
- 2.3 Eliminate or reduce toxics that create hazards to workers and our community;
- 2.4 Support a strong recycling market and circular economy;
- 2.5 Incorporate environmental considerations including recycled-content and recovered Organic Waste product use into purchasing practices and procurement;
- 2.6 Reduce materials that are landfilled;
- 2.7 Increase the use and availability of environmentally preferable products that protect the environment:
- 2.8 Identify environmentally preferable products and distribution systems;
- 2.9 Reward manufacturers and vendors that reduce environmental impacts in their production and distribution systems or services;
- 2.10 Align with the Agency's goal of Zero Waste by 2030 as adopted in the Zero Waste Resolution; and
- 2.11 Create a model for successfully purchasing environmentally preferable products that encourages the use of agricultural fibers, chlorine-free manufacturing processes, wood from sustainably harvested forests, and other environmentally friendly practices, and that encourages other purchasers in our community to adopt similar goals.

3 DEFINITIONS

- 3.1 "Annual Recovered Organic Waste Product Procurement Target" means the amount of Organic Waste in the form of a Recovered Organic Waste Product that the Jurisdiction is required to procure annually under 14 CCR Section 18993.1. This target shall be calculated by multiplying the per capita procurement target, which shall be 0.08 tons of Organic Waste per California resident per year, times the Jurisdiction's residential population using the most recent annual data reported by the California Department of Finance. Annually, CalRecycle will provide notice to each Jurisdiction of its Annual Recovered Organic Waste Product Procurement Target by posting such information on CalRecycle's website and providing written notice directly to the Jurisdiction
- 3.2 "American Society for Testing and Materials" means ASTM International, an open forum for the development of high quality, market relevant international standards use around the globe.
- 3.3 "Bay Area Green Business Program" is a partnership of governments and businesses that certifies the environmental performance of government agencies and businesses.
- 3.4 "Bio-Based Products" means commercial or industrial products (other than food or feed) that utilize agricultural crops or residues but does not include products made from forestry materials
- 3.5 "Biodegradable Products Institute" (BPI) is a multi-stakeholder association of key individuals and groups from government, industry and academia, which promotes the use, and recycling of biodegradable polymeric materials (via composting). BPI does not create standards but certifies products that demonstrate they meet the requirements in ASTM D6400 or 06868, based on testing in an approved laboratory.
- 3.6 "Buyer" means anyone authorized to purchase or contract for purchases on behalf of this jurisdiction or its subdivisions
- 3.7 "The Carpet and Rug Institute" (CRI) is the national trade association representing the carpet and rug industry. CRI has developed and administered the "Green Label" indoor air quality testing and labeling program for carpet, adhesives, cushion materials and vacuum cleaners. The "Green Label Plus" testing program incorporates additional requirements to meet California's Collaborative for High Performance Schools low-emitting materials criteria
- 3.8 "Compost" means the product resulting from the controlled biological decomposition of organic solid wastes that are source separated from the municipal solid waste stream or which are separated at a centralized facility or as otherwise defined in 14 CCR Section 17896.2(a)(4).
- Compost eligible for meeting the Annual Recovered Organic Waste Product Procurement Target must be produced at a compostable material handling operation or facility permitted or authorized under 14 CCR Chapter 3.1 of Division 7 or produced at a large volume in-vessel digestion facility that composts on-site as defined and permitted under 14 CCR Chapter 3.2 of Division 7. Compost shall meet the State's composting operations regulatory requirements
- 3.10 "Compostable plastic" means a polymer that is made from plants such as corn or

soybeans, and breaks downduring composting to yield carbon dioxide, water and inorganic compounds and biomass, at a rate consistent with other known compostable materials and leaves no visually distinguishable or toxic residues

- 3.11 "Contractor" means any person, group of persons, business, consultant, designing architect, association, partnership, corporation, supplier, vendor or other entity that has a contract or serves in a subcontracting capacity with an entity having a contract for the provision of goods or services.
- 3.12 Direct Service Provider" means a person, company, agency, district, or other entity that provides a service or services to Jurisdiction pursuant to a contract or other written agreement or as otherwise defined in 14 CCR Section 18982(a)(17).
- 3.13 "Ecologo" is a third-party, multi-attribute eco-labeling program founded by the Canadian government in 1988 and part of UL Environment since 2010. The Program compares products / services with others in the same category, develops rigorous and scientifically relevant criteria, and awards the Ecologo to those that are environmentally preferable throughout their entire lifecycle.
- 3.14 "Electronic Product Environmental Assessment Tool" (EPEAT) is a procurement tool to help institutional purchasers in the public and private sectors evaluate, compare and select personal computers, displays, imaging equipment and televisions based on their environmental attributes.
- 3.15 "Electricity Procured from Biomass Conversion" means electricity generated from biomass facilities that convert recovered Organic Waste, such as wood and prunings from the municipal stream, into electricity. Electricity procured from a biomass conversion facility may only count toward the Jurisdiction's Annual Recovered Organic Waste Product Procurement Target if the facility receives feedstock directly from certain permitted or authorized compostable material handling operations or facilities, transfer/processing operations or facilities, or landfills, as described in 14 CCR Section 18993.1(i).
- 3.16 "Energy Star" means the U.S. EPA's energy efficiency product labeling program.
- 3.17 "Energy-Efficient Product" means a product that is in the upper 25% of energy efficiency for all similar products, or that is at least 10% more efficient than the minimum level that meets Federal standards.
- 3.18 "Environmentally Preferable Purchasing" means EPP is the procurement of goods and services that have a reduced impact on human health and the environment compared to competing products serving the same purpose. It is an essential part of our search for high quality products and services at competitive prices.
- 3.19 "Federal Energy Management Program" is a program of the Department of Energy that issues a series of Product Energy Efficiency Recommendations that identify recommended efficiency levels for energy-using products.
- "Forest Stewardship Council" is a global organization that certifies responsible, on-the-ground forest management according to rigorous standards developed by a broad variety of stakeholder groups.
- 3.21 "Green Seal" is an independent, non-profit environmental labeling organization. Green Seal standards for products and services meet the U.S. EPA's criteria for third-party certifiers. The Green Seal is a registered certification mark that may appear only on

certified products.

- 3.22 "Integrated Pest Management" is an ecosystem-based strategy that focuses on long-term prevention of pests or their damage through a combination of techniques such as biological control, habitat manipulation, modification of cultural practices, and use of resistant varieties. Pesticides are used only after monitoring indicates they are needed according to established guidelines, and treatments are made with the goal of removing only the target organism. Pest control materials are selected and applied in a manner that minimizes risks to human health, beneficial and nontarget organisms, and the environment.
- 3.23 "Jurisdiction" means a city, county, a combined city and county, or a regional agency with the responsibility for meeting Integrated Waste Management Act requirements.

 Jurisdictions may utilize a Joint Powers Authority (JPA) to comply with the requirements of SB 1383, however, the jurisdiction shall remain ultimately responsible for compliance. For this EPP Policy, Jurisdiction means the City of Sebastopol.
- 3.24 "LEED Rating System" means the most recent version of the Leadership in Energy and Environmental Design (LEED) Rating System, approved by the U.S. Green Building Council, and designed for rating new and existing commercial, institutional, and residential buildings.
- 3.25 "NSF/ANSI" means NSF International follows the American National Standards Institute (ANSI) standards development process. Standards are developed by joint committees (balanced stakeholder groups of public health, industry and user representatives).
- 3.26 "Organic Pest Management" prohibits the use and application of toxic chemical pesticides and strives to prevent pest problems through the application of natural, organic horticultural and maintenance practices. All pest control products shall be in keeping with, but not limited to, those products on the approved list of California Certified Organic Farmers (CCOF).
- 3.27 "Organic Waste" means solid wastes containing material originated from living organisms and their metabolic waste products including, but not limited to, food, yard trimmings, organic textiles and carpets, lumber, wood, Paper Products, Printing And Writing Paper, manure, biosolids, digestate, and sludges, or as otherwise defined in 14 CCR Section 18982(a)(46). Biosolids and digestate are as defined in 14 CCR Section 18982(a)(4) and 14 CCR Section 18982(a)(16.5), respectively.
- 3.28 "Paper Products" include, but are not limited to, paper janitorial supplies, cartons, wrapping, packaging, file folders, hanging files, corrugated boxes, tissue, and toweling;
- 3.29 "Post-consumer Material" means a finished material which would normally be disposed of as a solid waste, having reached its intended end-use and completed its life cycle as a consumer item, and does not include manufacturing or converting wastes.
- 3.30 "Pre-consumer Material" means material or by-products generated after manufacture of a product is completed but before the product reaches the end-use consumer. Pre-consumer material does not include mill and manufacturing trim, scrap, or broke which is

- generated at a manufacturing site and commonly reused on-site in the same or another manufacturing process.
- 3.31 "Printing and Writing Papers" include, but are not limited to, copy, xerographic, watermark, cotton fiber, offset, forms, computer printout paper, white wove envelopes, manila envelopes, book paper, note pads, writing tablets, newsprint, and other uncoated writing papers, posters, index cards, calendars, brochures, reports, magazines, and publications;
- 3.32 "Postconsumer Content" means any product which has served its intended use by a business or a consumer, which has been disposed and subsequently separated from solid waste for use as a constituent in a new product.
- 3.33 "Procurement of Recovered Organic Waste Products" shall mean purchase or acquisition (e.g., free delivery or free distribution from a hauler or other entity via a written agreement or contract), and end use by the Jurisdiction or others. The Jurisdiction's Annual Recovered Organic Waste Product Procurement Target can be fulfilled directly by the Jurisdiction or by Direct Service Providers through written contracts or agreements for Procurement of Recovered Organic Waste Products at the Jurisdiction's behest.
- 3.34 "Post-manufacture Content" means, waste that is created by a manufacturing process, and that is subsequently only used as a constituent in another manufacturing process.
- 3.35 "Recovered Material" means fragments of products or finished products of a manufacturing process, which has converted a resource into a commodity of real economic value, and includes pre-consumer and post-consumer material but does not include excess resources of the manufacturing process.
- 3.36 "Recovered Organic Waste Products" means products made from California, landfill-diverted recovered Organic Waste processed at a permitted or otherwise authorized operation or facility, or as otherwise defined in 14 CCR Section 18982(a)(60). Products that can be used to meet the Annual Recovered Organic Waste Product Procurement Target shall include Compost, SB 1383 Eligible Mulch, Renewable Gas from an in-vessel digestion facility, and Electricity Procured from Biomass Conversion as described herein and provided that such products meet requirements of 14 CCR, Division 7, Chapter 12, Article 12.
- 3.37 "Recordkeeping Designee" means the public employee appointed by the Jurisdiction Manager or their designee to track procurement and maintain records of Recovered Organic Waste Product procurement efforts both by the Jurisdiction and others, if applicable, as required by 14 CCR, Division 7, Chapter 12, Articles 12 and 13. In Sonoma County, Zero Waste Sonoma will be considered the Recordkeeping Designee.
- 3.38 "Recyclability" means that the Paper Products and Printing and Writing Paper offered or sold to the Jurisdiction are eligible to be labeled with an unqualified recyclable label as defined in 16 Code of Federal Regulations Section 260.12 (2013).
- 3.39 "Recycled-Content Paper Products and Recycled-Content Printing and Writing Paper" means such products that consist of at least thirty percent (30%), by fiber weight, postconsumer fiber, consistent with the requirements of Sections 22150 to 22154 and Sections 12200 and 12209 of the Public Contract Code, and as amended.

- 3.40 Recycled Content Standard" means the minimum level of recovered material and/or post-consumer material necessary for products to qualify as "recycled products."
- 3.41 "Recycling" means using waste as material to manufacture a new product. Recycling involves altering the physical form of an object or material and making a new object from the altered material.
- 3.42 "Renewable Gas" means gas derived from Organic Waste that has been diverted from a landfill and processed at an in-vessel digestion facility that is permitted or otherwise authorized by 14 CCR to recover Organic Waste.
- 3.43 "Reuse" means using an object or material again, either for its original purpose or for a similar purpose, without significantly altering the physical or chemical form of the object or material.
- 3.44 "Remanufactured Product" means any product diverted from the supply of discarded materials by refurbishing and marketing said product without substantial change to its original form.
- 3.45 "Reused Product" means any product designed to be used many times for the same or other purposes without additional processing except for specific requirements such as cleaning, painting or minor repairs.
- 3.46 "Russian River Friendly Landscaping" means working with the natural ecosystems of the Russian River region to foster soil health, to reduce runoff and pollution, prevent and reuse plant waste, and conserve water and other natural resources. The Russian River-Friendly Landscape Guidelines are a revision of the Bay-Friendly Landscape Guidelines by the Russian River Watershed Association (RRWA), originally published by StopWaste.Org.
- 3.47 "Source Reduction" Section 40196 of the California Public Resources Code defines source reduction as any action which causes a net reduction in the generation of solid waste. "Source Reduction" includes, but is not limited to, reducing the use of nonrecyclable materials, replacing disposable materials and products with reusable materials and products, reducing packaging, reducing the amount of yard wastes generated, establishing garbage rate structures with incentives to reduce the amount of wastes that generators produce, and increasing the efficiency of the use of paper, cardboard, glass, metal, plastic, and other materials.
- 3.48 "SB 1383" means Senate Bill 1383 of 2016 approved by the Governor on September 19, 2016, which added Sections 39730.5, 39730.6, 39730.7, and 39730.8 to the Health and Safety Code, and added Chapter 13.1 (commencing with Section 42652) to Part 3 of Division 30 of the Public Resources Code, establishing methane emissions reduction targets in a statewide effort to reduce emissions of short-lived climate pollutants, as amended, supplemented, superseded, and replaced from time to time.
- "SB 1383 Regulations" or "SB 1383 Regulatory" means or refers to, for the purposes of this policy, the Short-Lived Climate Pollutants (SLCP): Organic Waste Reductions regulations developed by CalRecycle and adopted in 2020 that created Chapter 12 of 14 CCR, Division 7 and amended portions of regulations of 14 CCR and 27 CCR.
- 3.50 "State" means the State of California.
- 3.51 "Water-Saving Products" are those that are in the upper 25% of water conservation for all

similar products, or at least 10% more water-conserving than the minimum level that meets the Federal standards.

3.52 "WaterSense" means a partnership program by the U.S. Environmental Protection Agency. Independent, third-party licensed certifying bodies certify that products meet EPA criteria for water efficiency and performance by following testing and certification protocols specific to each product category. Products that are certified to meet EPA specifications are allowed to bear the WaterSense label.

4 STRATEGIES FOR IMPLEMENTATION

4.1 Source Reduction

- 4.1.1 Institute practices that reduce waste, encourage reuse, and result in the purchase of fewer products.
- 4.1.2 Purchase remanufactured products such as toner cartridges, tires, furniture, equipment and automotive parts.
- 4.1.3 Consider short-term and long-term costs in comparing product alternatives. This includes evaluation of total costs expected during the time a product is owned, including, but not limited to, acquisition, extended warranties, operation, supplies, maintenance and replacement parts, disposal costs and expected lifetime compared to other alternatives.
- 4.1.4 Purchase products that are durable, long lasting, reusable or refillable and avoid purchasing one-time use or disposable products.
- 4.1.5 Request vendors eliminate packaging or use the minimum amount necessary for product protection. Vendors shall be encouraged to take back packaging for reuse. A vendor's willingness to take back packaging will be used as part of the consideration in the procurement process.
- 4.1.6 Specify a preference for packaging that is reusable, recyclable, or compostable, when suitable uses and programs exist.
- 4.1.7 Encourage vendors to take back and reuse pallets and other shipping materials.
- 4.1.8 Encourage suppliers of electronic equipment, including but not limited to computers, monitors, printers, and copiers, to take back equipment for reuse or environmentally sound recycling when discarding or replacing such equipment, whenever possible. Suppliers will be required to state their take-back, reuse or recycling programs during the procurement process.
- 4.1.9 Consider provisions in contracts with suppliers of non-electronic equipment that require suppliers to take back equipment for reuse or environmentally sound recycling when discarding or displacing such equipment, whenever possible.

- Suppliers will be required to state their take back, reuse or recycling programs during the procurement process.
- 4.1.10 Promote electronic distribution of documents rather than printing or copying.
- 4.1.11 When producing paper documents, print and copy all documents on both sides to reduce the use and purchase of paper. Printers and copiers shall be set to default to duplex.
- 4.1.12 Ensure all imaging equipment is installed with energy and resource-efficient settings set as default.
- 4.1.13 Reduce the number and type of equipment needed to perform office functions to save energy and reduce purchasing and maintenance costs. Eliminate desktop printers, redundant network printers and reduce the number of fax machines leased or owned. Consider lease or purchase of multi-function devices.
- 4.2 Recycled Content Products (SB 1383 Model Language for Jurisdiction Compliance)
 - 4.2.1 Requirements for Agency and Jurisdiction Departments
 - 4.2.1.1 Option 1: Comparable or more favorable pricing: If fitness and quality of Recycled-Content Paper Products and Recycled-Content Printing and Writing Paper are equal to that of non-recycled items, all departments and divisions of Jurisdiction shall purchase Recycled-Content Paper Products and Recycled-Content Printing and Writing Paper that consists of at least thirty percent (30%), by fiber weight, postconsumer fiber, whenever available at the same or a lesser total cost than non-recycled items.
 - 4.2.1.2 Option 2: Price preference: If fitness and quality of Recycled-Content Paper Products and Recycled-Content Printing and Writing Paper are equal to that of non-recycled items, all departments and divisions of Jurisdiction shall purchase Recycled-Content Paper Products and Recycled-Content Printing and Writing Paper that consists of at least thirty percent (30%), by fiber weight, postconsumer fiber, whenever the total cost is the same or a lesser total cost than non-recycled items or whenever the total cost is no more than ____ percent (%) of the total cost for the non-recycled items.
 - 4.2.1.3 Option 3: No price preference: If fitness and quality of Recycled-Content Paper Products and Recycled-Content Printing and Writing Paper are equal to that of non-recycled items, all departments and divisions of Jurisdiction shall purchase Recycled-Content Paper Products and Recycled-Content Printing and Writing Paper (rather than non-recycled items) that consists of at least thirty percent (30%), by fiber weight, postconsumer fiber, consistent with the requirements of the Public Contract Code, Sections 22150 through 22154 and Sections 12200 and 12209, as amended.
 - 4.2.2All Paper Products and Printing and Writing Paper shall be eligible to be labeledwith an unqualified recyclable label as defined. Provide records to Zero Waste Sonoma of all Paper Products and Printing and Writing Paper purchases within thirty (30) days of the purchase (both recycled-content and non-recycled content, if any is purchased) made by a division or department or employee of the Jurisdiction.

Records shall include a copy of the invoice or other documentation of purchase, written certifications, vendor name, purchaser name, quantity purchased, date purchased, and recycled content (including products that contain none), and if non-Recycled-Content Paper Products and/or non-Recycled-Content Printing and Writing Paper are provided, include a description of why Recycled-Content Paper Products and/or Recycled-Content Printing and Writing Paper were not provided.

4.3 Requirements for Vendors

- 4.3.1 All vendors that provide Paper Products (including janitorial Paper Products) and Printing and Writing Paper to Jurisdiction shall:
 - 4.3.1.1 Provide Recycled-Content Paper Products and Recycled-Content Printing and Writing Paper that consists of at least thirty percent (30%), by fiber weight, postconsumer fiber, if fitness and quality are equal to that of non-recycled item.
 - 4.3.1.2 Only provide Paper Products and Printing and Writing Papers that meet Federal Trade Commission Recyclability standard as defined in Title 16 Code of Federal Regulations Section 260.12 (2013).
 - 4.3.1.3 Certify in writing, under penalty of perjury, the minimum percentage of postconsumer material in the Paper Products and Printing and Writing Paper offered or sold to the Jurisdiction. This certification requirement may be waived if the percentage of postconsumer material in the Paper Products, Printing and Writing Paper, or both can be verified by a product label, catalog, invoice, or a manufacturer or vendor internet website.
 - 4.3.1.4 Certify in writing, under penalty of perjury, that the Paper Products and Printing and Writing Paper offered or sold to the Jurisdiction is eligible to be labeled with an unqualified recyclable label as defined
 - 4.3.1.5 Provide records to Zero Waste Sonoma of all Paper Products and Printing and Writing Paper purchased from the vendor within thirty (30) days of the purchase (both recycled-content and non-recycled content, if any is purchased) made by a division or department or employee of the Jurisdiction. Records shall include a copy of the invoice or other documentation of purchase, written certifications as required in Section 4.2.A.3-4 for recycled-content purchases, purchaser name, quantity purchased, date purchased, and recycled content (including products that contain none), and if non-Recycled-Content Paper Products and/or non-Recycled-Content Printing and Writing Paper are provided, include a description of why Recycled-Content Paper Products and/or Recycled-Content Printing and Writing Paper were not provided.
- 4.3.2 All vendors providing printing services to the Jurisdiction via a printing contract or written agreement, shall use Printing and Writing Paper that consists of at least thirty percent (30%), by fiber weight, postconsumer fiber.

4.4 Recovered Organic Waste Product Procurement

- 4.4.1 Procurement Target
 - 4.4.1.1 City will annually procure for use or giveaway a quantity of Recovered Organic Waste Products that meets or exceeds its Annual Recovered OrganicWaste Product Procurement Target.

- 4.4.1.2 To be eligible to meet the Annual Recovered Organic Waste Product Procurement Target, products that may be procured include the following SB 1383 eligible Compost, SB 1383 eligible Mulch, Renewable Gas (in the form of transportation fuel, electricity, or heat), and Electricity Procured from Biomass Conversion.
- 4.4.2 Requirements for City Departments
 - 4.4.2.1 Compost and SB 1383 Eligible Mulch procurement. Divisions and departments responsible for landscaping maintenance, renovation, or construction shall:
 - 4.4.2.1.1 Use Compost and SB 1383 Eligible Mulch produced from recovered Organic Waste, as defined in Section 2.8 and 2.R of this Policy, for landscaping maintenance, renovation, or construction, as practicable, whenever available, and capable of meeting quality standards and criteria specified. SB 1383 Eligible Mulch used for land application must meet or exceed the physical contamination, maximum metal concentration and pathogen density standards specified in 14 CCR Section 17852(a)(24.5)(A)(1) through (3).
 - 4.4.2.1.2 When Jurisdiction uses Compost and SB 1383 Eligible Mulch and the applications are subject to the Jurisdiction's Water Efficient Landscaping Ordinance (WELO), pursuant to Jurisdiction Code Section_ comply with one of the following, whichever is more stringent, (i) the Jurisdiction's WELO, Jurisdiction Code Section, if more stringent than the State's Model Water Efficient Landscape Ordinance (MWELO), or (ii) Sections 492.6 (a)(3)(B), (C), (D), and (G) of the State's Model Water Efficient Landscape Ordinance, Title 23, Division 2, Chapter 2.7 of the CCR, as amended September 15, 2015, which requires the submittal of a landscape design plan with a "Soil Preparation, Mulch, and Amendments Section" to include the following: Guidance: Jurisdictions may, at their option, choose to establish and enforce water efficient landscaping requirements that are more stringent than required by SB 1383 regulations, including enforcement of updates to the MWELO provided that any updated MWELO requirements are more stringent than the September 15, 2015 MWELO requirements identified in the MWELO sections listed above.
 - 4.4.2.1.3 For landscape installations, Compost at a rate of a minimum of 4 cubic yards per 1,000 square feet of permeable area shall be incorporated to a depth of six (6) inches into the soil. Soils with greater than six percent (6%) organic matter in the top six (6) inches of soil are exempt from adding Compost and tilling.

- 4.4.2.1.4 Apply a minimum three- (3-) inch layer of mulch on all exposed soil surfaces of planting areas except in turf areas, creeping or rooting groundcovers, or direct seeding applications where mulch is contraindicated. To provide habitat for beneficial insects and other wildlife, leave up to five percent (5%) of the landscape area without mulch. Designated insect habitat must be included in the landscape design plan as such.
- 4.4.2.1.5 Procure mulch materials made from recycled or post-consumer materials rather than inorganic materials or virgin forest products unless the recycled post-consumer organic products are not locally available. Organic mulches are not required where prohibited by local Fuel Modification Plan Guidelines or other applicable local ordinances.
- 4.4.2.1.6 For all mulch that is land applied, procure SB 1383 Eligible Mulch that meets or exceeds the physical contamination, maximum metal concentration, and pathogen density standards for land applications. The mulch must also be produced at a permitted composting facility, transfer station, or landfill. The procured mulch cannot be from a chipping and grinding operation, as specified in 12 CCR Section 18993.1 (f)(4).
- 4.4.2.1.7 Keep records, including invoices or proof of Recovered Organic Waste Product procurement (either through purchase or acquisition), and submit records to Zero Waste Sonoma, upon completion of project. Records shall include general procurement records, including:
- 4.4.2.1.8 General description of how and where the product was used and applied, if applicable;
- 4.4.2.1.9 Source of product, including name, physical location, and contact information for each entity, operation, or facility from whom the Recovered Organic Waste Products were procured;
- 4.4.2.1.10 Type of product;
- 4.4.2.1.11 Quantity of each product; and,
- 4.4.2.1.12 Invoice or other record demonstrating purchase or procurement.
- 4.4.2.2 For Compost and SB 1383 Eligible Mulch provided to residents through giveaway events or other types of distribution methods, keep records of the Compost and SB 1383 Eligible Mulch provided to residents. Records shall be maintained and submitted to Zero Waste Sonoma in accordance with the requirements specified in Section 3.2.A.3.
- 4.4.2.3 For procurement of SB 1383 Eligible Mulch, maintain an updated copy of the ordinance or enforceable mechanism(s) requiring that the mulch procured by the Jurisdiction or Direct Service Provider meets the land application standards specified, as it may be amended from time to time, as currently reflected in Municipal Code Section 13.16.022.
- 4.4.2.4 When Procurement of Recovered Organic Waste Products occurs through a Direct Service Provider, enter into a written contract or agreement or execute a purchase order with enforceable provisions that includes: (i) definitions and

specifications for SB 1383 Eligible Mulch, Compost, Renewable Gas, and/or Electricity Procured from Biomass Conversion; and, (ii) an enforcement mechanism (e.g., termination, liquidated damages) in the event the Direct Service Provider is not compliant with the requirements.

- 4.4.3 Requirements for Direct Service Providers
 - 4.4.3.1 Direct Service Providers of landscaping maintenance, renovation, and construction shall:
 - 4.4.3.1.1 Use Compost and SB 1383 Eligible Mulch, as practicable, produced from recovered Organic Waste, as defined in Section 2.8 and 2.R of this Policy, for all landscaping renovations, construction, or maintenance performed for the Jurisdiction, whenever available, and capable of meeting quality standards and criteria specified. SB 1383 Eligible Mulch used for land application shall comply with 14 CCR, Division 7, Chapter 12, Article 12 and must meet or exceed the physical contamination, maximum metal concentration and pathogen density standards specified in 14 CCR Section 17852(a)(24.5)(A)(1) through (3).
 - 4.4.3.1.2 If Direct Service Provide is subject to the City's WELO, comply with the State's MWELO as required under Municipal Code Section 15.26.010
 - 4.4.3.1.3 For landscape installations, Compost at a rate of a minimum of 4 cubic yards per 1,000 square feet of permeable area shall be incorporated to a depth of six (6) inches into the soil. Soils with greater than six percent (6%) organic matter in the top six (6) inches of soil are exempt from adding Compost and tilling.
 - 4.4.3.1.4 Apply a minimum three- (3-) inch layer of mulch on all exposed soil surfaces of planting areas except in turf areas, creeping or rooting groundcovers, or direct seeding applications where mulch is contraindicated. To provide habitat for beneficial insects and other wildlife, leave up to five percent (5%) of the landscape area without mulch. Designated insect habitat must be included in the landscape design plan as such.
 - 4.4.3.1.5 Procure organic mulch materials made from recycled or postconsumer materials rather than inorganic materials or virgin forest products unless the recycled post-consumer organic products are not locally available. Organic mulches are not required where prohibited by applicable local ordinances.
 - 4.4.3.1.6 For all mulch that is land applied, procure SB 1383 Eligible Mulch that meets or exceeds the physical contamination, maximum metal concentration, and pathogen density standards for land applications specified.
 - 4.4.3.1.7 Keep and provide records of Procurement of Recovered Organic Waste Products (either through purchase or acquisition) to Recordkeeping Designee, upon completion of projects. Information to be provided shall include general description of how and where the product was used and if applicable, applied; source of product, including name, physical location, and contact information for each entity, operation, or facility from whom the Recovered Organic Waste Products were

procured, type of product, quantity of each product; and invoice or other record demonstrating purchase or procurement.

- 4.4.3.2 Direct Service Provider of Organic Waste collection services shall:
 - 4.4.3.2.1 Provide a specified quantity of Compost or SB 1383 Eligible Mulch to City and its customers via periodic "giveaways" as specified in a franchise agreement or other agreement.
 - 4.4.3.2.2 Keep and provide records to the City including the following dates provided, source of product including name, physical location and contact information for each entity, operation or facility from whom the Recovered Organic Waste Products were procured, type of product, quantity provided; and invoice or other record or documentation demonstrating purchase, procurement, or transfer of material to giveaway location.

4.5 Energy Efficient and Water Saving Products

- 4.5.1 Purchase energy-efficient equipment with the most up-to-date energy efficiency functions. This includes, but is not limited to, high efficiency space heating systems and high efficiency space cooling equipment.
- 4.5.2 Replace inefficient interior lighting with energy-efficient equipment.
- 4.5.3 Replace inefficient exterior lighting, street lighting and traffic signal lights with energy-efficient equipment. Minimize exterior lighting where possible to avoid unnecessary lighting of architectural and landscape features while providing adequate illumination for safety and accessibility.
- 4.5.4 Purchase U.S. EPA Energy Star certified products when available. When Energy Star labels are not available, choose energy-efficient products that are in the upper 25% of energy efficiency as designated by the Federal Energy Management Program.
- 4.5.5 Purchase U.S. EPA WaterSense labeled water-saving products when available. This includes, but is not limited to, high-performance fixtures like toilets, low-flow faucets and aerators, and upgraded irrigation systems.

4.6 Green Building Products and Practices

- 4.6.1 Consider Green Building practices for design, construction, and operation as described in the CalGreen, LEED, local requirements and other current Green Building best practices for all building and renovations undertaken.
- 4.6.2 In accordance with California Public Contract Code, Sec. 10409, purchase rerefined lubricating and industrial oil for use in its vehicles and other equipment, as long as it is certified by the American Petroleum Institute (API) as appropriate for use in such equipment. This section does not preclude the purchase of virgin-oil products for exclusive use in vehicles whose warranties expressly prohibit the use of products containing recycled oil.
- 4.6.3 When specifying asphalt, concrete, aggregate base or portland cement concrete for

construction projects, use recycled, reusable or reground materials.

4.6.4 Specify and purchase recycled content traffic control products, including signs, cones, parking stops, delineators, channelizers and barricades.

4.7 Landscaping Products and Practices

- 4.7.1 Employ Russian River Friendly Landscaping or sustainable landscape management techniques for all landscape renovations, construction and maintenance, including workers and contractors providing landscaping services, including, but not limited to, integrated pest management, grasscycling, drip irrigation, computerized central irrigation linked with the local weather station, composting, and procurement and use of mulch and compost that give preference to those produced from regionally generated plant debris and/or food scrap programs.
- 4.7.2 Choose a Russian River-Friendly Qualified Landscape Professional for landscape design and maintenance services. Training and qualifications shall include landscaping locally, landscaping for less to the landfill, nurturing the soil, conserving water, conserving energy, protecting water and air quality, and creating wildlife habitat.
- 4.7.3 Select plants to minimize waste by choosing species for purchase that are appropriate to the microclimate, species that can grow to their natural size in the space allotted them, and perennials rather than annuals for color. Native and drought-tolerant plants that require no or minimal watering once established are preferred.
- 4.7.4 Hardscapes and landscape structures constructed of recycled content materials are encouraged. Limit the amount of impervious surfaces in the landscape. Permeable substitutes, such as permeable asphalt or pavers, are encouraged for walkways, patios and driveways.

4.8 Household Hazardous Waste and Pollution Prevention Products and Practices

- 4.8.1 Manage pest problems through prevention and physical, mechanical and biological controls when contractors maintain buildings and landscapes. Either adopt and implement an Organic Pest Management (OPM) policy and practices or adopt andimplement an Integrated Pest Management (1PM) policy and practices using the least toxic pest control as a last resort. Anticoagulant rodenticides shall never be used.
- 4.8.2 Use products with the lowest amount of volatile organic compounds (VOCs), highest recycled or reused content, low or no formaldehyde and no halogenated organic flame retardants when purchasing building maintenance materials such as paint, carpeting, adhesives, furniture and casework.
- 4.8.3 Purchase or require janitorial contractors to supply industrial and institutional cleaning products that meet Green Seal, EPA Safer Choice, or UL/Ecologo certification standards for environmental preferability and performance.
- 4.8.4 Purchase, or require janitorial contractors to supply, vacuum cleaners that meet the requirements of the Carpet and Rug Institute Green Label/Seal of Approval Program for soil removal, dust containment and carpet fiber retention for indoor air quality

protection and performance cleaning standards. Other janitorial cleaning equipment should be capable of capturing fine particulates, removing sufficient moisture so as to dry within 24 hours, operate with a sound level less than 70dBA, and use high-efficiency, low-emissions engines.

- 4.8.5 Purchase paper, paper products, and janitorial paper products that are unbleached or are processed without chlorine or chlorine derivatives.
- 4.8.6 Prohibit the purchase of products that use polyvinyl chloride (PVC) such as, but not limited to, furniture and flooring.
- 4.8.7 Prohibit the purchase of food service ware containing per- and polyfluoroalkyl substances (PFAS).
- 4.8.8 Purchase products and equipment with no lead or mercury whenever possible. For products that contain lead or mercury, preference should be given to those products with lower quantities of these metals and to vendors with established lead and mercury recovery programs. In addition, whenever lead- or mercury-containing products require disposal, products will be disposed in the most environmentally safe manner possible. All fluorescent lamps and batteries will be recycled.
- 4.8.9 Purchase or specify personal computers, displays, imaging equipment and televisions that meet, at a minimum, all Electronic Product Environmental Assessment Tool (EPEAT) environmental criteria designated as "required" as contained in the IEEE 1680 family of Environmental Assessment Standards.
- 4.8.10 Purchase or specify office furniture that meets the California Bureau of Household Goods and Services (BHGS) standard Technical Bulletin 117-2013 for testing upholstered furniture flammability without the use of flame retardant chemicals.
- 4.8.11 Purchase or specify commercial carpeting that meets NSF/ANSI 140 Standard for Sustainable Carpet Assessment and require old carpet that is removed be recycled.
- 4.8.12 Purchase or specify non-carpet floor coverings that meet NSF/ANSI 332 Standard for Resilient Flooring including vinyl, linoleum and rubber flooring. In conjunction with California State agency requirements, at least 50 percent of thequantity of paint used for architectural projects should contain reused or recycled paint with a recycled content consisting of at least 50 percent post-consumer paint. Reused paint can be acquired from the Sonoma HHW Facility by either visiting the reuse lockers or by pre-arranging remixed paint in 5-gallon containers in off-white, tan, light grey, or light green.
- 4.8.13 When replacing vehicles, consider less-polluting alternatives to diesel such as compressed natural gas, bio-based fuels, hybrids, electric batteries, and fuel cells, as available.

4.9 Fiber-only Products

- 4.9.1 Use paper, paper products and construction products made from non-wood, plant-based contents such as agricultural crops and residues.
- 4.9.2 Priority should be given to reusable food service ware, however, if single-use food service ware is purchased, it is to be fiber only and BPI certified

4.9.3 Ask vendors to provide proof of compliance with ASTM standards for compostable, biodegradable and degradable plastic products upon request. One acceptable proof of compliance for compostable plastic products will be certification by the Biodegradable Products Institute (BPI).

4.10 Forest Conservation Products

- 4.10.1 To the greatest extent practicable, do not procure wood products such as lumber and paper that originate from forests harvested in an environmentally unsustainable manner. When possible, give preference to wood products that are certified to be sustainably harvested by a comprehensive, performance-based certification system. The certification system shall include independent third-party audits, with standards equivalent to, or stricter than, those of the Forest Stewardship Council certification.
- 4.10.2 Encourage the purchase or use of previously used or salvaged wood and wood products whenever practicable

5 RECORDKEEPING RESPONSIBILITIES

- 5.1 The department will be the responsible department and will select an employee to act as the Recordkeeping Designee that will be responsible for organizing records pertaining to Procurement of Recovered Organic Waste Products and Recycled-Content Paper Products and Recycled-Content Printing and Writing Paper. The Recordkeeping Designee shall communicate frequently with Zero Waste Sonoma to transfer all the required documentation for reporting to CalRecycle.
 - 5.1.1 The Recordkeeping Designee will do the following to track Procurement of Recovered Organic Waste Products, Recycled-Content Paper Products, and Recycled-Content Printing and Writing Paper:Collect and collate copies of invoices or receipts (paper or electronic) or other proofof purchase that describe the procurement of Printing and Writing Paper and Paper Products, including the volume and type of all paper purchases; and, copies of certifications and other required verifications from all departments and/or divisions procuring Paper Products and Printing and Writing Paper (whether or not they contain recycled content) and/or from the vendors providing Printing and Writing Paper and Paper Products. These records must be kept as part of Jurisdiction's documentation.
 - 5.1.2 Collect and collate copies of invoices or receipts or documentation evidencing procurement from all departments and divisions procuring Recovered Organic Waste Products and invoices or similar records from vendors/contractors/others procuring Recovered Organic Waste Products on behalf of the Jurisdiction to develop evidence of Jurisdiction meeting its Annual Recovered Organic Waste Product Procurement Target. These records must be kept as part of the Jurisdiction's documentation.
 - 5.1.3 Collect, collate, and maintain documentation submitted by the Jurisdiction, Direct Service Providers, and/or vendors, including the information reported to the Recordkeeping Designee.
 - 5.1.4 Compile an annual report on the Jurisdiction's direct procurement, and vendor/other procurement on behalf of the Jurisdiction, of Recovered Organic Waste Products, Recycled-Content Paper Products, and Recycled-Content Printing and Writing Paper, consistent with the recordkeeping requirements contained in 14 CCR Section

18993.2 for the Annual Recovered Organic Waste Product Procurement Target and 14 CCR Section 18993.4 for Recycled-Content Paper Products and Recycled-Content Printing and Writing Paper procurement. This report shall be made available to the Jurisdiction's responsible entity for compiling the annual report to be submitted to CalRecycle (which will include a description of compliance on many other SB 1383 regulatory requirements). The procurement report shall also be shared with Council, JPA or other regulating body annually as evidence of implementing this Policy.

6 RESPONSIBILITIES

- 6.1 The health and safety of workers and citizens is of utmost importance and takes precedence over all other practices. Nevertheless, the duty to act in a fiscally responsible as well as a timely manner is recognized.
- 6.2 Nothing contained in this policy shall be construed as requiring a department, purchaser or contractor to procure products that do not perform adequately for their intended use, exclude adequate competition, risk the health or safety of workers and citizens, or are not available at a reasonable price in a reasonable period of time
- 6.3 Nothing contained in this policy shall be construed as requiring the jurisdiction, department, purchaser, or contractor to take any action that conflicts with local, state or federal requirements.
 - 6.4 The jurisdiction has made significant investments in developing a successful recyclingsystem and recognizes that recycled content products are essential to the continuingviability of that recycling system and for the foundation of an environmentally sound production system. Therefore, to the greatest extent practicable, recycled content shall beincluded in products that also meet other specifications, such as chlorine free or bio- based.

7 IMPLEMENTATION

- 7.1 The Administrative Services Director shall implement this policy in coordination with other appropriate personnel.
- 7.2 Require successful vendors to certify in writing that the environmental attributes claimed in competitive proposals are accurate. In compliance with State law, vendors shall be required to specify the minimum or actual percentage of recovered and post-consumer material in their products, even when such percentages are zero.
- 7.3 Upon request, buyers making the selection from competitive procurement process shall be able to provide justification for product choices that do not meet the environmentally preferable purchasing criteria in this policy.
- 7.4 Include businesses certified by the Bay Area Green Business Program in purchasing requests for products and services.
- 7.5 Encourage vendors, contractors and grantees to comply with applicable sections of this policy for products and services provided.

8 PROGRAM EVALUATION

8.1 The Administrative Services Director shall periodically evaluate the success of this policy's implementation

9 EXCEPTIONS

9.1 Every effort will be made to adhere to the Environmentally Preferable Purchasing Policy to the extent possible, recognizing that certain procurement decisions such as for cleaning products, janitorial equipment, and electronics may be outside of the City's authority.

10 EFFECTIVE DATES

10.1 This EPP policy shall take effect on July 1, 2022.

INVESTMENT POLICY

Effective September 1, 2017

OVERVIEW

This policy describes the parameters for investing government funds and identifies the investment objectives, preferences or tolerance for risk, constraints on the investment portfolio, and how the investment program will be managed and monitored. The document serves as a communication tool for staff, elected officials, the public, rating agencies, bondholders, and any other stakeholders on investment guidelines and priorities. An investment policy enhances the quality of decision making and demonstrates a commitment to the fiduciary care of public funds, making it the most important element in a public funds investment program.

I. Governing Authority

The investment program shall be operated in conformance with governing legislation and other legal requirements.

II. Scope

This policy applies to the investment of all funds, excluding the investment of employees' retirement funds if applicable.

a. <u>Pooling of Funds</u> - Except for cash in certain restricted and special funds, the City will consolidate cash and reserve balances from all funds to maximize investment earnings and to increase efficiencies with regard to investment pricing, safekeeping and administration. Investment income will be allocated to the various funds based on their respective participation and in accordance with generally accepted accounting principles.

III. General Objectives

The primary objectives of investment activities shall be safety, liquidity, and return:

- > <u>SAFETY</u> Investments shall be undertaken in a manner that seeks to ensure the preservation of capital in the overall portfolio. The objective will be to mitigate credit risk and interest rate risk.
- a. <u>Credit Risk</u> The City will minimize credit risk, which is the risk of loss of all or part of the investment due to the failure of the security issuer or backer, by:
 - Limiting investments to the types of securities listed in Section VII of this Investment Policy.
 - Pre-qualifying and conducting ongoing due diligence of the financial institutions, broker/dealers, intermediaries, and advisers with which the City will do business in accordance with Section V.
 - Diversifying the investment portfolio so that the impact of potential losses from any one type of security or from any one individual issuer will be minimized.

- b. <u>Interest Rate Risk</u> The City will minimize interest rate risk, which is the risk that the market value of securities in the portfolio will fall due to changes in market interest rates, by:
 - Structuring the investment portfolio so that security maturities match cash requirements for ongoing operations, thereby avoiding the need to sell securities on the open market prior to maturity.
 - Investing operating funds primarily in shorter-term securities, money market mutual funds, or similar investment pools and limiting individual security maturity as well as the average maturity of the portfolio in accordance with this policy (see section VIII).
- ➤ <u>LIQUIDITY</u> The investment portfolio shall remain sufficiently liquid to meet all operating requirements that may be reasonably anticipated. This is accomplished by structuring the portfolio so that securities mature concurrent with cash needs to meet anticipated demands (static liquidity). Furthermore, since all possible cash demands cannot be anticipated, the portfolio should consist largely of securities with active secondary or resale markets (dynamic liquidity). Alternatively, a portion of the portfolio may be placed in money market mutual funds or local government investment pools which offer sameday liquidity for short-term funds.
- **RETURN** The investment portfolio shall be designed with the objective of attaining a market rate of return throughout budgetary and economic cycles, taking into account the investment risk constraints and liquidity needs. Return on investment is of secondary importance compared to the safety and liquidity objectives described above. The core investments are limited to relatively low risk securities in anticipation of earning a fair return relative to the risk being assumed. Securities shall generally be held until maturity with the following exceptions:
 - A security with declining credit may be sold early to minimize loss of principal;
 - Selling a security and reinvesting the proceeds that would improve the quality, yield, or target duration in the portfolio may be undertaken;
 - Unanticipated liquidity needs of the portfolio require that the security be sold.

IV. Standards of Care

1. Prudence

The standard of prudence to be used by investment officials shall be the "uniform prudent investor act" standard and shall be applied in the context of managing an overall portfolio. Investment officers acting in accordance with written procedures and this investment policy and exercising due diligence shall be relieved of personal responsibility for an individual security's credit risk or market price changes, provided deviations from expectations are reported in a timely fashion and the liquidity and the sale of securities are carried out in accordance with the terms of this policy.

2. Ethics and Conflicts of Interest

Officers and employees involved in the investment process shall refrain from personal business activity that could conflict with the proper execution and management of the investment program, or that could impair their ability to make impartial decisions. Employees

and investment officials shall disclose any material interests in financial institutions with which they conduct business, in accordance with applicable laws. They shall further disclose any personal financial/investment positions that could be related to the performance of the investment portfolio. Employees and officers shall refrain from undertaking personal investment transactions with the same individual with whom business is conducted on behalf of the City.

3. Delegation of Authority

Authority to manage the investment program is granted to the Finance Director. Responsibility for the operation of the investment program is hereby delegated to the Finance Director, who shall act in accordance with established written procedures and internal controls for the operation of the investment program consistent with this investment policy. No person may engage in an investment transaction except as provided under the terms of this policy and the procedures established by the Finance Director. The Finance Director shall be responsible for all transactions undertaken and shall establish a system of controls to regulate the activities of subordinate officials.

V. Authorized Financial Institutions, Depositories, and Broker/Dealers

1. Authorized Financial Institutions, Depositories, and Broker/Dealers

A list will be maintained of financial institutions and depositories authorized to provide investment services. In addition, a list will be maintained of approved security broker/dealers selected by creditworthiness and/or other factors, such as FINRA broker check.

All financial institutions and broker/dealers who desire to become qualified for investment transactions must supply the following as appropriate:

- Audited financial statements demonstrating compliance with state and federal capital adequacy guidelines
- Proof of Financial Industry Regulatory Authority (FINRA) certification (not applicable to Certificate of Deposit counterparties)
- Proof of state registration
- Completed broker/dealer questionnaire (not applicable to Certificate of Deposit counterparties)
- Certification of having read and understood and agreeing to comply with the City's investment policy.
- Evidence of adequate insurance coverage.

An annual review of the financial condition and registration of all qualified financial institutions and broker/dealers will be conducted by the Finance Director.

VI. Safekeeping and Custody

1. Delivery vs. Payment

All trades of marketable securities will be executed by delivery vs. payment (DVP) to ensure that securities are deposited in an eligible custody account prior to the release of funds.

2. Safekeeping

Securities will be held by an independent third-party custodian selected by the entity as with all securities held in the City's name. The safekeeping institution shall annually provide a copy of their most recent report on internal controls (Statement of Auditing Standards No. 70, or SAS 70).

3. Internal Controls

The Finance Director shall establish a system of internal controls, which shall be documented in writing. The internal controls shall be reviewed annually by the Budget Subcommittee, where present, and with the independent auditor. The controls shall be designed to prevent the loss of public funds arising from fraud, employee error, mis-representation by third parties, unanticipated changes in financial markets, or imprudent actions by employees and officers of the City.

VII. Suitable and Authorized Investments

- 1. *Investment Types* The following investments will be permitted by this policy:
- U.S. Treasury obligations which carry the full faith and credit guarantee of the United States government;
- U.S. government agency and instrumentality obligations that have a liquid market with a readily determinable market value;
- Certificates of deposit and other evidences of deposit at financial institutions,
- Bankers' acceptances;
- Commercial paper, rated in the highest tier (e.g., A-1, P-1, F-1, or D-1 or higher) by a nationally recognized rating agency;
- Corporate Bonds;
- Obligations of state, provincial and local governments and public authorities rated A or better:
- Repurchase agreements whose underlying purchased securities consist of the aforementioned instruments;
- Money market mutual funds regulated by the Securities and Exchange Commission and whose portfolios consist only of dollar-denominated securities; and
- Local government investment pools either state-administered or developed through joint powers statutes and other intergovernmental agreement legislation;
- Other investment types or asset classes as approved by the City Council.

Investment in derivatives of the above instruments shall require authorization by the City Council.

VIII. Investment Diversification & Constraints

1. Diversification

It is the policy of the City to diversify its investment portfolios. To eliminate risk of loss resulting from the overconcentration of assets in a specific maturity, issuer, or class of securities, all cash and cash equivalent assets in all City's funds shall be diversified by maturity, issuer, and security type. Diversification strategies shall be determined and revised periodically by the Finance Director for all funds except for the employee retirement fund.

In establishing specific diversification strategies, the following general policies and constraints shall apply: Portfolio maturities shall be staggered to avoid undue concentration of assets in a specific maturity sector. Maturities selected shall provide for stability of income and reasonable liquidity.

- Liquidity shall be assured through practices ensuring that the next disbursement date and payroll date are covered through maturing investments or marketable U.S. Treasury bills.
- Positions in securities having potential default risk (e.g., commercial paper) shall be limited in size so that in case of default, the portfolio's annual investment income will exceed a loss on a single issuer's securities.
- Risks of market price volatility shall be controlled through maturity diversification and duration management.
- The investment committee/investment officer shall establish strategies and guidelines for the percentage of the total portfolio that may be invested in securities other than repurchase agreements, Treasury bills or collateralized certificates of deposit. The committee shall conduct a quarterly review of these guidelines and evaluate the probability of market and default risk in various investment sectors as part of its considerations.

The following diversification limitations shall be imposed on the portfolio:

- **Maturity:** No more than xx percent of the portfolio may be invested beyond xx months, and the weighted average maturity of the portfolio shall never exceed xx years.
- **Default risk:** No more than xx percent of the overall portfolio may be invested in the securities of a single issuer, except for securities of the U.S. Treasury. No more than xx percent of the portfolio may be invested in each of the following categories of securities:
 - a) Commercial paper,
 - b) Negotiable certificates of deposit,
 - c) Bankers' acceptances,
 - d) Any other obligation that does not bear the full faith and credit of the United States government or which is not fully collateralized or insured and
- **Liquidity risk:** Based on liquidity needs, at least xx percent of the overall portfolio shall be invested in overnight instruments or in marketable securities which can be converted to cash within one day.

2. Maximum Maturities

To the extent possible, the [entity] shall attempt to match its investments with anticipated cash flow requirements. Unless matched to a specific cash flow, the [entity] will not directly invest in securities maturing more than five (5) years from the date of purchase or in accordance with governing legislation. The [entity] shall adopt weighted average maturity limitations consistent with the investment objectives.

Reserve funds and other funds with longer-term investment horizons may be segregated into a long-term "core" investment portfolio and invested in securities exceeding five (5) years if the maturities of such investments are made to coincide as nearly as practicable with the expected use of funds. The intent to invest in securities with longer maturities

shall be disclosed in writing to the legislative body. (See the GFOA Recommended Practice on "Maturities of Investments in a Portfolio" in Appendix.)

3. Competitive Bids

The investment officer shall obtain competitive bids from at least three brokers or financial institutions on all purchases and sales of investment instruments transacted on the secondary market.

IX. Reporting

1. Methods

The investment officer shall prepare an investment report at least quarterly [or monthly], including a management summary that provides an analysis of the status of the current investment portfolio and the individual transactions executed over the last quarter [or month]. This management summary will be prepared in a manner which will allow the [entity] to ascertain whether investment activities during the reporting period have conformed to the investment policy. The report should be provided to the entity's chief administrative officer, the legislative body, the investment committee and any pool participants. The report will include the following:

- Listing of individual securities held at the end of the reporting period including type, acquisition cost, book cost, and market value.
- Realized and unrealized gains or losses resulting from appreciation or depreciation by listing the cost and market value of securities over one-year duration that are not intended to be held until maturity (in accordance with Governmental Accounting Standards Board (GASB) requirements).
- Average weighted return on investments as compared to applicable benchmarks.
- Percentage of the total portfolio which each type of investment represents.
- A statement that the investment portfolio is in compliance with the investment policy and is meeting the investment policy objectives

2. Performance Standards

The investment portfolio will be managed in accordance with the parameters specified within this policy. The portfolio should obtain a market average rate of return during a market/economic environment of stable interest rates. A series of appropriate benchmarks shall be established against which portfolio performance shall be compared on a regular basis. The benchmarks shall be reflective of the actual securities being purchased and risks undertaken, and the benchmarks shall have a similar weighted average maturity as the portfolio.

3. Marking to Market

The market value of the portfolio shall be calculated at least quarterly [or monthly] and a statement of the market value of the portfolio shall be issued at least quarterly [or monthly]. This will ensure that review of the investment portfolio, in terms of value and price volatility, has been performed consistent with the GFOA Recommended Practice on "Mark-to-Market Practices for State and Local Government Investment Portfolios and Investment Pools." (See GFOA Recommended Practices in Appendix.) In defining market value, considerations should be given to the GASB Statement 31 pronouncement.

X. Policy Considerations

1. Amendments

This policy shall be reviewed on an annual basis. Any changes must be submitted by the investment officer and approved by the investment oversight committee or authoritative body acting in such capacity.

XI. Approval of Investment Policy

The investment policy shall be formally approved and adopted by the governing body of the [entity] and reviewed annually.

XII. List of Attachments

The following documents, as applicable, are attached to this policy:

- Listing of authorized personnel;
- Relevant investment statutes and ordinances;
- Listing of authorized broker/dealers and financial institutions;
- Detailed listing of authorized investment classes, sectors, and types;
- Internal Controls;
- Glossary

XIII. Other Documentation

- Master Repurchase Agreement, other repurchase agreements and tri-party agreements,
- Broker/Dealer Questionnaire,
- Credit studies for securities purchased and financial institutions used,
- Safekeeping agreements,
- Wire transfer agreements,
- Sample investment reports,
- Methodology for calculating rate of return,



CITY OF SEBASTOPOL Capitalization and Depreciation Policy #91

The City of Sebastopol has a Capital (Fixed) Asset Accounting System to safeguard a sizeable investment, fix responsibility for the custody of equipment, assist in the formulation of acquisition and retirement policies through accumulation of data regarding prices, sources of supply and useful life, to provide data for financial reporting, to provide record support and to account for reimbursement of depreciation under grants and proprietary service programs, and to provide information for insurance purposes.

Fixed assets are capitalized because they are used in the production of the goods or services provided and sold. Depreciation must be recorded to determine total expenses, user charges, net income, and changes in fund equity. Capital assets also may serve as a basis for debt issued to establish, acquire, or improve a public enterprise.

Capital assets are reported in the applicable proprietary funds or in the general fixed assets account group.

Definitions:

<u>Capital assets</u> are assets of a relatively permanent nature and of significant value, and are broadly classified as property, plant, equipment, and infrastructure (e.g. roads, bridges, sidewalks, and similar items) assets.

Land includes the investment in real estate other than:

- a. Structures, pipeline, pump stations, reservoirs and other improvements, and
- b. Land acquired for pipeline and road purposes.

All land, as above defined, shall be capitalized without regard for significance of cost.

<u>Buildings</u> and <u>improvements</u> are physical property of a permanent nature, examples of which are buildings, structural attachments, storage tanks, reservoirs, pump stations, wells, and parking areas. Sidewalks, trees and drives in connection with other structures should also be capitalized. Fixtures are permanent attachments to structures which are not intended to be removed and which function as part of the structure, such as boilers, pumps, lighting fixtures or plumbing.

<u>Pipelines</u> include mains, services, valves, hydrants, manholes, and other appurtenances. Paving of ditch lines is also included in plant values.

<u>Equipment</u> includes moveable personal property of a relatively permanent nature and of significant value, such as machines, tools, and vehicles, computer equipment and software.

Relatively permanent is defined as a useful life in excess of one year.

<u>Significant value</u> is defined as a minimum initial cost of more than \$10,000 (\$25,000 for infrastructure type assets.

<u>Treatment of Costs Subsequent to Acquisition</u>

Expenditures on fixed assets which are incurred after their original acquisition are defined and recorded as follows:

Maintenance is defined as expenditures, which neither materially add to the value of property nor appreciably prolong its life, but merely keep it in an ordinary efficient operating condition. Maintenance costs shall not be capitalized.

Capitalized Expenditures are defined as expenditures, which materially add to the value of property or appreciably extend its life. The cost of capitalized expenditures should be added to the book value of the asset where the original cost of a component being improved can be specifically identified. This amount should be written off and the new cost capitalized. Capitalized expenditures are on occasion referred to as betterments. The decision as to whether an expenditure should be capitalized shall be made by an evaluation of engineering, physical, or other relevant factors apart from cost.

Additions are new and separate units, or extensions of existing units, and are considered to be fixed assets. As with betterments the test of significance should be applied.

Alterations are changes in the physical structure or arrangement of fixed assets, the cost of which does not qualify as an increase in fixed assets under the foregoing definitions of betterments and additions. Alterations shall not be capitalized.

Valuation

Reasons for Assigning Value

A dollar-value should be assigned to each fixed asset item for the following reasons:

- a. Dollar amounts serve as a control device; they are an important aspect of identification of a particular item or group of items.
- b. Dollar amounts make it possible to present to the public the City's investment in fixed assets.
- c. Dollar amounts provide a check on the adequacy of the City's insurance coverage.
- d. Dollar amounts on individual items provide information for cost accounting.

Valuation Basis

Fixed assets should be accounted for at historical cost, or estimated historical cost if purchased or constructed. Donated fixed assets should be recorded at their estimated fair market value at the date of donation. Surplus property purchases at nominal prices far below actual value are in part donations and should be so valued.

Land Cost

The cost of land includes all expenditures in connection with its acquisition, such as: purchase price; appraisal and negotiation fees; title search fees; surveying fees; cost of consents; relocation costs; condemnation costs; clearing land for use; demolishing or removing structures; and filing costs. Receipts from the sales of salvage should be credited against the land cost.

Buildings and Improvements Cost

The cost of structures and improvements includes all expenditures in connection with their acquisitions, such as: purchase price or construction cost; fixtures attached to the structure; architects' fees; accident or injury costs; payment of damages; insurance during construction; cost of permits and licenses; and net interest cost during construction.

Major outlays for capital assets and improvements are capitalized as projects are constructed. Interest incurred during the construction phase of capital assets of business-type activities is included as part of the capitalized value of the assets constructed.

The cost should be reduced for: sale of salvage from materials charged against the construction; discounts, allowance and rebates secured; and amounts recovered through surrender of liability and casualty insurance. Rentals of property during the construction period should be credited to revenue unless otherwise restricted.

Equipment Cost

The cost of equipment includes: purchase price or construction cost less discounts; freight or other carriage charges; sale, use, or transportation taxes; and installation costs.

Construction by Force Account

Fixed assets constructed by the City are recorded in the same manner as those acquired by purchase or construction contract. Costs are initially charged to the accounts of the cost center performing the construction and are then transferred to the project. These costs include direct labor, materials, equipment usage and overhead. Overhead is limited to those items, such as worker's compensation and employee group insurance premiums, retirement, sick leave and vacation allowances, which can be distributed on the basis of direct labor. Administrative overhead outside the cost center may be capitalized when clearly related to the construction.

Assets Acquired Under Lease Purchase Agreements

Lease contracts convey property to another for a specific period of time for a specified rent. Lease contracts are accounted for either by the operating method under which periodic payments are charged as expenditures, or by the financing method under which the payments are treated as debt service.

Sources of Information

Information regarding fixed asset additions is best taken from purchase invoices and contracts, even though there is sometimes an undue lag between physical possession of the property and the receipt of these documents. The individual department head controls the purchase, movement, and disposition of assets.

Disposition of Fixed Assets

With City Manager approval, capital assets may be sold, abandoned or traded in on new assets. Regardless of the manner of disposition or the amount of the proceeds, the asset must be removed from the fixed asset account at its recorded value along with the asset's accumulated depreciation. The resulting gain or loss is recorded in the revenue and expense accounts.

Recordkeeping

Individual Records

An individual record of each unit of accountability should be maintained. Information recorded should include:

- a. Date acquired.
- b. Classification, such as: Buildings, Vehicles, Machinery & Equipment, etc.
- c. The vehicle unit number assigned.
- d. An abbreviated word description.
- e. Cost or other basis.
- f. Method by which acquired, such as: lease, grant, donation, purchase.
- g. Grant from which purchased, if applicable.
- h. Vendors name, if purchased.
- i. Date and method of retirement.
- j. Posting reference.

Optional data might include value for insurance purposes, estimated life, and equipment class code.

Subsidiary Records

For control purposes it is convenient to group detailed records by classification, department, or by location. Such records constitute a subsidiary ledger to the fixed asset control accounts.

Depreciation

Depreciation, depletion, or amortization of capital assets must be recorded to determine the total expenses, net income, and changes in fund equity. In addition, as an option, depreciation on fixed assets acquired by contributed capital can be closed to the contributed capital account. This method should be considered when there is no obligation and the policy is not to replace the fixed assets with future contributed capital. In such circumstances, the contributed capital rather than the retained earnings account is decreased by the related depreciation expense.

Depreciation is computed using the straight-line method over the estimated years of useful life at the time the asset is placed in service. Useful life shall be determined by the Public Works Superintendent, Finance Director or City Manager or his/her designee, as appropriate, using the following guidelines:

<u>Assets</u>	<u>Years</u>
Buildings	30
Building improvements	15-20
Public Domain Infrastructure	50
System Infrastructure	50-100
Vehicles	7
Office Equipment	3-7
Computer Equipment	3-5

Once established, the useful life may be modified as necessary to account for betterments or impairments of an asset.

CITY OF SEBASTOPOL Vehicle, Travel & Reimbursement Policy # 92



Overview

To establish the policy, procedures and guidelines for the use of City and personal vehicles for the efficient and effective delivery of City services, while minimizing City expenditures and maximizing current resources, and to establish policy for City travel and reimbursements. This procedure applies to all City employees and officials, and supersedes all other administrative directives previously issued pertaining to the use of City owned or personal vehicle use while conducting City business, or City travel and reimbursement procedures. This policy is written to document the policies and procedures that shall be followed when traveling on City business, attending City related meeting expense for reimbursement, use and care of City vehicles and property by all employees and officials. Transportation required for employees to conduct official City business will be available by the use of a City provided vehicle or the use of an authorized personal vehicle at the City's sole discretion. Everyone who travels for City related business and/or attends meetings for City business purposes (or supervises someone who does) is responsible for reading and understanding guidelines.

Vehicle Policy

The City Council is responsible for adopting the City's vehicle and meeting guidelines, and for approving any significant policy revisions to them. The City Manager or his/her designee has the responsibility for administration of the provisions of this policy, and is responsible for making decisions regarding certain specific vehicle uses as described in this policy. The Finance Director is responsible for developing administrative procedures as needed to implement the guidelines. In this role, the Finance Director is authorized to make minor administrative changes in the guidelines as long as they are intended to carry out the purpose of these guidelines and will not have any significant policy impacts.

This policy assumes a mutual trust between the City of Sebastopol and its employees and City Officials. The City expects to reimburse its employees and officials for all reasonable costs incurred on behalf of the City. Employees and officials are expected to use good judgment in the expenditure of public funds. These guidelines are not intended to address every issue, exception, or contingency that may arise in the course of City travel; however, the basic standard that should always prevail is to exercise good judgment in the use and stewardship of the City's resources. Many of these guidelines simply reaffirm values in judgments that are already practiced.

This policy is to assure that City employees and officials adhere to procedures when arranging for travel, lodging, meals and other expenses and that they are paid for reasonable expenses incurred for travel, conferences, meetings, and meals as a result of conducting authorized City business. The policy assures that payments made by the City are for actual and necessary expenses incurred for City business as well as ensuring that City employees and officials will received advances/reimbursements in a timely manner.

VEHICLE POLICY:

City provided vehicles shall be used only for official City business.

I. <u>Transportation Types</u>:

The following transportation options listed below are potentially available for conducting City business.

A. City Vehicles

<u>Use of City-Owned Vehicles</u> - REMIF's liability coverage extends to include use of all city-owned vehicles when an employee or volunteer is driving the vehicle on city business. The employee or volunteer must not use city vehicles for unauthorized purposes. The coverage agreement states that coverage extends to "any person while using a city-owned automobile – provided the actual use of the automobile is by or with the permission of the named "covered party." Although "permission" is usually broadly interpreted by courts, if city employees or volunteers are made aware of this limitation, it should provide them with additional incentive to obey regulations concerning use of vehicles. In any case, the city always has the full protection of the coverage agreement.

- 1. <u>Special Purpose Vehicles</u>: Vehicles whose primary use requires special equipment designed to perform job functions, or whose primary use is in a restricted area where non-City vehicles are prohibited.
- 2. <u>Police and Fire Vehicles</u>: Vehicles whose primary use involves official business conducted by the Police or Fire Departments.
- 3. <u>Take-Home Vehicles</u>: Take-home vehicles are to enable after-hours emergency response by authorized City employees who are on standby duty assignments that require Special Purpose vehicles. Authorization for a take-home vehicle is granted to a classification meeting the requirements as described below, and in no event does authority for a take-home vehicle belong to any specific City employee who is not in a classification that meets the requirements. This means that an individual employee previously granted authorization for a take-home vehicle whose assignments are updated and no longer require Special Purpose vehicles is no longer authorized for a take-home vehicle. Non-City employees shall not be permitted to take City vehicles home under any circumstances.
 - a. The employee is required to be on standby duty and must respond to after hour emergencies; and
 - b. The standby duty job function requires a Special Purpose vehicle; and
 - c. The employee responding to the call-back will be able to respond to the first call-back instance and be onsite within a maximum of 30 minutes of the call; and
 - d. The one-way commute miles of the employee assigned to call-back duty do not exceed 30 miles; and
 - e. The Department Director has received authorization from the City Manager's Office for take-home use of the vehicle.

B. Employee-Owned Vehicles

<u>Use of privately-owned vehicles on City business</u>. If employees or volunteers receive a mileage allowance for use of personally-owned vehicles on city business, such persons should be advised that:

- 1. The mileage allowance is intended to cover the city's share of the employee or volunteer's personal auto insurance premium.
- 2. Each employee or volunteer is expected to maintain an automobile insurance policy whether or not they receive a mileage allowance.
- 3. Each such policy should be maintained with liability limits of no less than:

- a) \$100,000 per person Bodily Injury; \$300,000 per accident Bodily Injury; \$100,000 per accident Property Damage; or
- b) \$300,000 Combined (Bodily Injury and Property damage) single limit.
- 4. Each such policy is primary coverage in the event of a loss or claim, with REMIF coverage applying in excess.

The form <u>Authorization to Use Privately-Owned Automobiles</u> on city business should be completed and filed with the appropriate office designated by the City Manager or his/her designee. A diary system should be maintained to assure that policies are in force (Exhibit A)

In order to protect the city's interests no employee or volunteer should be allowed to drive a vehicle on city business until the city has verified that the employee or volunteer has a valid driver's license. Verification is the responsibility of the employee's supervisor.

Once authorized by the Department Director (or designee) to use an employee-owned vehicle, employees will be eligible for mileage reimbursement subject to the provisions of the Mileage Reimbursement as follows:

- a. Authorized employees will be compensated for the use of their automobiles on City business at the prevailing mileage reimbursement rate for employee business use of private automobiles as established and used the Internal Revenue Service (IRS) standard mileage rate. For miles driven on or after January 14, 2018, the City's mileage reimbursement rate shall be \$.545 per mile and will be re-evaluated when the IRS issues a new rate. Any changes to this rate will be updated on the Mileage Reimbursement Form.
- b. Mileage from the employee's home to the first point of duty, and from the last point of duty to home will not be considered as City business, unless the employee's first or last point of duty is outside of City of Sebastopol limits. Immediate supervisors are responsible for ensuring that employees provide appropriate documentation for all trips for which reimbursement is requested.
- c. Employees requesting mileage reimbursement shall complete the Mileage Reimbursement Claim Form. Claims must be submitted to the employee's supervisor and timekeeper for approval within thirty (30) calendar days of when the travel occurred. Claims outside the 30 days shall be paid only by approval of the City Manager or his/her designee.
- d. Report only travel on authorized City business. If the continuity of a day's travel is interrupted by a personal trip, deduct this trip from the mileage claim.
- e. Odometer readings or a printed copy of an online map for each business trip must be specified on the form and are subject to audit verifications at any time.
- f. Report only beginning and ending mileage during working hours, related to official City business.

- g. In instances when an employee's first and/or last point of duty is outside City of Sebastopol limits, an employee shall be reimbursed for the number of miles driven between the employee's home and the first and/or last point of duty, minus the number of miles the employee normally commutes from home to and/or from the employee's regular work location.
- h. Adequate explanation of locations covered must be shown. Where applicable or required by the supervisor, indicate assigned area and number of trips.
- i. Employees shall sign all mileage reimbursement claim forms and submit the claim to the supervisor or department director or designee for approval. Employees who submit false claims for mileage reimbursement are subject to disciplinary action, up to and including termination.
- j. The employee's supervisor or designee is responsible for conducting periodic odometer checks or other checks as deemed necessary to assure propriety of trips and to certify that only necessary mileage has been included for reimbursement and that the amount claimed is correct and proper.

II. Qualifications for Employees Operating Vehicles

- a. The City recognizes the benefit of the assignment of City-owned vehicle to specific employees, officials, or volunteers for City related business. City vehicle, property, materials, supplies, tools, and equipment are intended for the maintenance and operations of the City and shall be readily available for use of authorized City staff. Authorization for use of such vehicles must be controlled and limited to business use only. Personal items or information shall not be stored in City vehicles. Any loss, damage or misuse of personal items stored in City vehicles shall not be the responsibility of the City. No personal or political use of any City property, materials, supplies, tools, equipment is permitted, except for de minimums vehicle use by authorized staff for benefit of the City.
- b. City employees who drive a vehicle in the course of conducting City business must possess a valid California State Driver License appropriate to the type of vehicle being driven. Employees authorized to use special purpose vehicles will maintain and comply with vehicle specific training and licensing requirements as defined by any relevant rules and regulations, and/or the California Department of Motor Vehicles, and/or the employee's job classification minimum qualifications.
- c. Employees authorized to drive a vehicle on City business shall notify their supervisor in writing of the suspension, revocation, cancellation, expiration, lost privilege, disqualification, or other action affecting the status of their driver license or their authority to drive a vehicle. Notification must be made as soon as practicable, but in no case more than five (5) calendar days following the day the employee received notice of the suspension, revocation, cancellation, expiration, lost privilege, disqualification, or other action affecting the status of their driver license or their authority to drive a vehicle.
- d. If an employee is notified that an action MAY be taken which could affect the employee's license, including the possible suspension, revocation, cancellation, expiration, lost privilege, disqualification, or other action affecting the status of their

driver license or their authority to drive a vehicle, the employee shall notify their supervisor as soon as practicable, but in no case more than five (5) calendar days following the day the employee received notice of the potential action. The employee shall continue to keep their supervisor informed of any further changes or updates regarding their driving status.

- e. Employees cannot drive their vehicles on City business unless all of these requirements are met. Employees are specifically required to immediately contact their supervisor if, at any time, there is a change to these requirements or they do not meet all of the requirements.
- f. Employees who are unable to comply with these requirements shall not be permitted to drive any vehicle (City or personal) to conduct City business and may not drive onto any City property or City facility.

III. Conditions of Vehicle Use

City and employee owned vehicles used for City business shall be operated in a manner consistent with all safety and legal requirements. Vehicles authorized for use based on this Policy shall only be used to conduct official City business.

A. Transportation of Passengers and Goods

Vehicles driven to conduct official City business should not be used to transport any passengers other than authorized City employees on official City business or persons directly related to the official City business being conducted. Nothing herein shall be construed to prohibit the carrying of any person or persons in case of accident or emergency.

City owned vehicles should not be used to transport any items or goods that are not the property of the City, unless such transportation is directly related to official business being conducted by the City.

B. Vehicle Idling

In order to reduce emissions that are a result of idling diesel and gasoline engines, no City-owned diesel or gasoline powered vehicles/equipment or stationary engines may idle for more than five (5) consecutive minutes, with the following exceptions:

- Idling when queuing;
- Idling to verify that the vehicle is in safe operating condition;
- Idling for testing, servicing, repairing or diagnostic purposes;
- Idling when it is necessary to accomplish work for which the vehicle was designed (such as operating a crane or when emergency vehicles used by Police and Fire are at the scene of an incident);
- Idling to bring the machine system to operating temperature; and
- Idling to ensure safe operation of the vehicle.

For the purpose of this section, queuing shall mean the intermittent starting and stopping of a vehicle while the driver, in the normal course of doing business, is waiting to perform work or a service, and when shutting the vehicle engine off would impede the progress of the queue and is impracticable. Queuing does not include the time a driver may wait

motionless in line in anticipation of the start of a workday or a location where work or a service will be performed.

C. Cellular Telephone Safety While Driving

1. Wireless Telephones

Employees shall not use their wireless telephone (either City issued phones or personal phones) while driving on City business or while conducting City business unless the telephone is designed and configured to allow hands free listening and talking, and is used in that manner while driving. Even when using a hands-free wireless telephone, conducting City business on a cellular telephone while driving should be kept to a minimum and only done when necessary. This section does not apply to an employee or non-City employee using a wireless telephone for emergency purposes (such as calling 911) while driving on City business.

2. Electronic Wireless Communication Devices

Employees shall not use an electronic wireless communication device to write, send, or read a text-based communication while driving on City business. "Write, send, or read a text-based communication" means using an electronic wireless communications device to manually communicate with any person using a text-based communication, including, but not limited to, communications referred to as a text message, instant message, or electronic mail.

3. Sworn Police and Fire Personnel

Sworn police and fire personnel using wireless telephones and electronic wireless communication devices in the course and scope of their duties shall do so in accordance with their respective Duty Manuals and applicable policies and procedures relating to the use of wireless telephones and electronic wireless communication devices.

IV. Collision/Accident Reporting

A. Non-sworn Employees - Reporting of vehicle collisions or accidents by City employees driving a City-owned vehicle or their authorized personal vehicle on City business is required. Reporting must be prompt, accurate and complete. These reports shall be made within no less than 24 hours (or 48 hours if the accident occurs on a weekend) to the employee's immediate supervisor. In all cases, accident reports involving city-owned equipment shall be provided to the City Manager's Office.

Incidental damage to a vehicle or equipment, defined as damage while the vehicle is unattended or damage such as a broken windshield from a flying rock must also be reported to the employee's immediate supervisor. In all cases, incidental damage to city-owned equipment shall be reported to the City Manager's Office.

The reporting procedure to be followed by City employees and non-City employees who are involved in a vehicle accident while driving a City-owned or authorized personal vehicle on City business shall be as follows:

- a) Stop immediately and render aid if such is necessary.
- b) Call the police. Tell the police this is an accident involving a City owned vehicle or authorized private vehicle on City business.

- c) Do not make or sign statements for anyone except the police.
- d) Obtain the Accident Report and give it to the supervisor, who is responsible for the services being provided by the City or non-City employee. The Department Director will route one copy of the accident report to the City Manager's Office.
- B. Sworn Police and Fire Personnel Reporting of vehicle collisions or accidents by sworn Police and Fire personnel driving a City-owned vehicle or their authorized personal vehicle while in the course and scope of their duties shall do so in accordance with their respective Duty Manuals and applicable policies and procedures relating to vehicle collisions or accidents. In all cases, accident reports involving city-owned equipment shall be provided to the City Manager's Office.

V. Traffic and Parking Citations

Traffic and/or parking citations issued to a City employee while using a City or authorized personal vehicle on City business are the sole responsibility of the employee receiving the citation.

Travel & Reimbursement Policy

The purpose of The Employee Travel Policy is to provide guidelines for authorization of travel; and reimbursement and payment of travel expenses. This policy is not intended to cover short trips during work hours made by employees in the course of their regularly assigned work duties. In all areas, not just in economy pricing, officials and employees are responsible for exercising good judgement in requesting, arranging, and making a trip. Trips should be planned in advance if possible. Personal business should not be mixed with official business if it will cost the City anything in dollars or lost time, or if it will harm the City's interest in any way.

I. <u>Traveler Accountability</u> - The Travel Policy is in place to provide accountability to employees traveling for the purpose of benefiting the City. Travelers are responsible for ensuring compliance with this Policy, as may be amended from time to time.

How will you travel?

To drive a privately-owned vehicle on City business you must:

- > Possess a valid California driver's license.
- ➤ Carry liability insurance limits required by the City's Redwood Empire Municipal Insurance Fund.
- ➤ Realize that any damage to your car, needed service or repair occurring on the trip will be your responsibility, as these costs are included in the City's per mile cost reimbursement.

If a car rental is required, you may use a City credit card or request reimbursement when you return. Car rentals must have prior approval from the City Manager or his/her designee.

When will you travel?

You should schedule your trip so that you depart at the latest reasonable hour and still arrive at your destination on time. You should also return promptly when your business is finished, thereby minimizing the time away from work and ensuring full reimbursement of all related expenses.

Where will I stay?

The city will pay for a single room (including taxes and parking) for as many nights as necessary. The accommodations used should be economical but practical. For example, it is preferable to stay at the hotel where a conference is held, even if that hotel may be slightly more expensive than others in the area. Location is also important; a hotel close to where you will be conducting business may be slightly more expensive than outlying hotels, but it may be easier to achieve the City's travel goal by staying at closer location. In general, you should stay at the most reasonably priced accommodations available consistent with the purpose and goals of your travel. If you have a question about using a particular hotel, obtain concurrence or direction from your Department Head before making a reservation.

Should you make reservation?

Whenever possible, you should make reservations. They are often required for large conferences. You can use a City credit card to confirm reservations. Be sure to cancel any reservations you will not use. If the City is charged for an unused reservation, you will be billed for that charge unless circumstances requiring cancellation were reasonably beyond your control.

II. Travel Authorizations

Travel authorizations (TA's) are required approval of Department Heads, and out of state travel requires the further approval of City Manager or his/her designee. Department Heads approving travel authorizations are responsible for determining that the cost is reasonable and justified by the trip's purpose. They should be certain that:

- a. The purpose cannot be accomplished by mail or telephone.
- b. The seminar, meeting or conference is necessary to accomplish key City goals and objectives and is unavailable locally if overnight accommodations are required.
- c. The minimum number of City staff members are going.
- d. The itinerary ensures accomplishment of the purpose at the lowest reasonable cost.
- e. The traveler understands and follows these guidelines.
- f. There is adequate funding in the appropriate travel budget to cover the costs.

Ultimately, the responsibility for following these guidelines and exercising good judgment in the use and stewardship of the City's resources rest with each City employee traveling on City business.

Requests for Payments to Vendors

The City will pay all legitimate expenses of your trip. These include transportation, lodging, registration fees, meals and any other related expenses if they are for official business and fit within these guidelines.

In advance booking payment for transportation, e.g. airfare, City authorized credit card shall be utilized for the transaction. Each department director has been issued a credit card. Credit cards are issued pursuant to the City Purchasing Policy#89.

Direct vendor payments are made by the City to an organization to pay for specific costs related to a trip (usually registration fees) through Accounts Payable.

To obtain either direct vendor payments you must complete the appropriate sections of the TA (Exhibit B) and attach payment requests for all payments.

III. Making The Trip

There are two key "golden rules" to remember about making an official trip:

- a. Keep it official.
- b. Keep records for all expenses.

Keeping It Official

If you take time away from official business for personal matters, or if you delay your return after completing your business, you will not be reimbursed for expenses incurred during that time. When combining business and personal travel in this manner, Department Head approval is required. If this extended period occurs during your regular scheduled work hours, the time will be counted as vacation, comp time (if available) or leave without pay.

Keeping Records for All Expenses

As discussed below under Accounting for Expenses, you must maintain a detailed record of all expenses incurred during your travel: meals, transportation, lodging, baggage handling, parking fees, registration fees, telephone and any other reasonable and necessary expenses. It is important to save receipts to be able to claim for reimbursement. Unless otherwise approved by the City Manager or his/her designee, payments will not be issued for reimbursement requests without receipts.

Meal Allowances:

The allowable maximum amount, unless otherwise approved by the City Manager or his/her designee, is \$60.00* per day (including beverages, taxes and gratuities) for meals, which reimbursement is available on presentation of supporting receipts and conference agenda to document amounts spent while travelling and completion of an expense report upon returning from your travel.

*The following break-down applies to partial day of meal allowance.

- ➤ If your conference is between 7:00 a.m. to 11:00 a.m. breakfast only allowance \$10.00
- ➤ If your conference is between 11:00 a.m. to 4:00 p.m. lunch only allowance \$20.00
- ➤ If your conference is beyond 4:00 p.m. dinner only allowance \$30.00

Breakfast	\$10.00
Lunch	\$20.00
Dinner	\$30.00
Total Per Diem	\$60.00

➤ If the event is scheduled to take place all day from 7:00 a.m. to 5:00 p.m., you are entitled to the full \$60.00 meal allowance.

Alcoholic Beverages

City funds should not be used to purchase alcohol or reimburse employees for alcohol related costs. The Council or City Manager or his/her designee may approve exceptions to this policy on a case-by-case basis for special receptions or other unique circumstances. This discretion applies primarily to non-travel related expenditures such as special receptions, and not to routine travel or meetings by City employees.

Spouses and Guests

Spouses and guests may accompany you on City travel and at conferences, seminars and meetings. However, any additional costs associated with the participation of your spouse or guests are your responsibility.

IV. Accounting for Expenses

When you return from your trip or official function, a final accounting of all expenses must be approved by your Department Head and submitted to Finance within ten working days. An expense report is always required.

The final accounting is made by completing the Expense Report (Exhibit B). After completing the expense report, you should attach required receipts, sign the report attesting to its accuracy and submit it to your Department Head for review and approval.

Department Heads approving expense reports are responsible for ensuring that:

- All expenses are reasonable, necessary and consistent with these guidelines.
- Any required receipts are attached.
- The final disposition is correct.
- Final accounting of all expenses is submitted to Finance.

Upon approval by the Department Head, the expense report should be forwarded to Finance along with a claim for payment to you; the reimbursement will be processed in accordance with the Accounts Payable calendar.

Exhibit A



AUTHORIZATION TO USE PRIVATELY OWNED AUTOMOBILES ON CITY OF SEBASTOPOL BUSINESS

I. CERTIFICATION

In accordance with City policy, approval is requested to use a privately-owned automobile on official City business.

I hereby certify that, whenever I drive a privately-owned vehicle on City business, the vehicle shall always be:

- 1. Covered by liability insurance for the minimum amount prescribed by the city: \$100,000 per person Bodily Injury; \$300,000 per accident Bodily Injury; \$100,000 per accident Property Damage or \$300,0000 Combined (Bodily Injury and Property damage) single limit.
- 2. Adequate for the work to be performed.
- 3. Equipped with seat belts.
- 4. To the best of my knowledge, in safe mechanical condition.

I further certify that while using a privately-owned vehicle on official City business, I will follow all federal, state, and local laws, including distracted driving. I will certify that I will not engage in any activity that diverts my attention from driving, including talking or texting on my phone, eating and drinking, talking to people in my vehicle, adjusting my stereo, entertainment or navigation system or anything that takes my attention away from the task of safe driving. I understand that I will be subject to disciplinary action, up to and including dismissal, if this not followed. I certify all accidents will be reported to my supervisor and law enforcement within twenty-four (24) hours.

Name of Insurance Company:	
Policy Number:	
I possess a valid California driver's license. Driver's License.	cense No
I understand that permission to drive a privately-owned value be suspended or revoked at any time.	vehicle on City business is a privilege which may
Employee's Signature	Date
Employee's Name - Please Print or Type	
II. <u>APPROV</u>	<u>/AL</u>
Use of a privately-owned automobile on City business is	recommended.
Department Head	 Date



City of Sebastopol

TRAVEL AUTHORIZATION/EXPENSE REPORT

(Due within two weeks after travel)

<u>Name:</u>		Departm	ent:	
Date(s) of Travel:		Purpose:		
<u>Destination:</u>				
Please attach all corresponding backup	p/proof of pa	yment to supp	ort reimburs	sement requested
Check where applicable:	Paid b	<u>-</u>	id by ployee	Account # (General Ledger
☐ Airfare				
(receipt must be attached for reimbursement)	\$	- \$	_	XXX-XX-XX-XXXX
☐ Personal Auto	·			
Miles @ 0.545 per miles (attach map with destination for				
☐ Car Rental	\$	- \$	-	XXX-XX-XX-XXXX
Days @ \$Per Day				
(receipt must be attached for reimbursement)	\$	- \$	-	XXX-XX-XX-XXXX
Lodging				
Nights @ \$Per Night				
(receipt must be attached for reimbursement)	\$	- \$	-	XXX-XX-XX-XXXX
Registration Fees (receipt must be attached for reimbursement)				
(receipt must be attached for reimbursement)	\$	\$	_	XXX-XX-XX-XXXX
☐ Per Diem Days	7	1	_	**************************************
(receipt must be attached for reimbursement)				
	\$	- \$	-	XXX-XX-XX-XXXX
☐ Other				
(receipt must be attached for reimbursement)				
	\$	- \$	-	XXX-XX-XX-XXXX
Total Difference				
owed:	\$	- \$	-	ххх-хх-хх-хххх
	to City	\$ to emp	oloyee: \$	
EMPLOYEE SIGNATURE:			D	ate:
DEDT HEAD ADDROVAL			_	.
DEPT HEAD APPROVAL:				Pate:
CITY MANAGER OR DESIGNEE APPR	ROVAL:			
(OUT OF STATE TRAVEL ONLY)				ate:

FINANCIAL AND BUDGET TERMS GLOSSARY

Adopted Budget - appropriations adopted by the City Council.

Adoption - formal action by the City Council, which sets the spending path for the fiscal year.

Appropriation - legal authorization given by the City Council to make expenditures and incur obligations using City funds.

Assessed Value - the valuation of real property established by the Property Appraiser as a basis for levying taxes.

Bond - a special type of "loan" that provides funding for capital projects. Local governments are prohibited from borrowing funds to cover standard operating expenses.

CAD/RMS – Computer Aided Dispatch/Records Management System. These are the systems that capture all data and information for calls that come into the police dispatch center. Additionally, all police reports and incidents are produced utilizing this system. It provides for tracking and archival retrieval and statistical analysis as well.

Debt Service Budget - the debt service budget is money used to repay bond issues.

Non-Departmental Budget - The purpose of the Non-Departmental account/program is to record expenditures for those items that are not directly associated with any one department or operating budget, but to the City as a whole. Non-Departmental operating expenses include, personnel payout cost (per MOUs provisions), unfunded accrual liability, retiree medical contributions, and transfer out to assigned reserve.

EOC – Emergency Operations Center. During an emergency, an activation occurs and assigned staff report to the Police Department which is the official location of the center. Assigned personnel are assigned to different functions to allow for organized tracking, management, resource allocation and planning for the event. Sections include Logistics, Planning, Finance, Operations, and sub-branches such as law, fire, EMS.

EMS – Emergency Medical Services. This term covers services provided by first responders including police and fire, paramedic and ambulance services. It is used broadly to specifically refer to paramedic, ambulance, and medical providers such as clinics and hospitals as part of the EMS system.

Enterprise Fund – the funding source for city agencies that are self-supporting, such as resource recovery facilities and water and wastewater facilities.

Fiscal Year - the 12-month financial period in which funds are appropriated and accounted for by the City, which begins July 1 and ends June 30 of the following year. A fiscal year is identified by the year in which it ends.

Fund - monies set aside and accounted for separately in order to ensure that the monies are spent for a specific purpose.

Fund Balance - the balance remaining after accounting for all liabilities and revenue incurred during that year, plus the previous year's fund balance. It is calculated at the end of each fiscal year.

Mandated Service - required by State, Federal, County law, health and safety code of California, contractual obligations, legal and tort liabilities.

MOU - Memorandum of Understanding. A labor contract pursuant to state, law, the Meyers, Millias and Brown Act, between the City and a labor union or organized group of employees under which all conditions of employment are negotiated.

Operating Budget - a plan of financial operations that provides a basis for the planning, controlling, and evaluating the operational portion of governmental activities. The operating budget supports ongoing services and programs.

Property Tax base – total value of land and property upon which a taxing authority can levy taxes. The tax base is often different from the total property value in any area because some types of property, like schools and government facilities, are exempted from property taxes.

Redwood Empire Municipal Fund (REMIF) | California Intergovernmental Risk Authority (CIRA) – Annually, the Redwood Empire Municipal Insurance Fund (REMIF) and the California Intergovernmental Risk Agency (CIRA), which are the City's self-insured joint powers authorities, manage the insurance claims, benefit programs, and risk management for member cities. The REMIF/CIRA Board Members, including Vice Mayor Zollman and Councilmember Hinton, establish a budget for insurance premiums for the participating cities in this collective. Based on the premiums determined by REMIF/CIRA, the City of Sebastopol budgets accordingly. These premiums cover various claims such as workers' compensation, personal liability, and property insurance. Each department is allocated a portion of these premiums to cover costs, regardless of whether they have filed any claims. The allocation method is as follows: workers' compensation is based on the total salary of the department, and liability is based on the department's expenses from the previous year. This process, known as allocated insurance, is noted in the budget line items to ensure that each department contributes its fair share to the insurance expenses based on an established method. It's a structured approach to managing insurance costs, ensuring that each department pays proportionately to the city's overall insurance expenses.

SoCo ISD IJS – **Sonoma County Information Systems Integrated Justice Systems.** This is a countywide enterprise case and records management system that supports county justice partners, law enforcement, state and federal agencies through a centralized data repository on a 24/7 basis. The system allows for real time information sharing with the district attorney, courts, and law enforcement agencies regarding criminal case status, warrant entries, wanted persons and criminal history.

Accrual in lieu – An arrangement where employees accumulate a certain benefit, such as leave or time off, but instead of taking the time off, they receive a payment for it. This often happens when an employee has earned more leave than they can use or carry over to the next period, and the employer compensates them financially for the unused time. It's like having a savings account for time off; if you don't use it, you get paid for it instead.

Health in lieu - Employees who opt out of the city-provided health plan are entitled to a "cash in lieu" benefit, which is a monetary amount provided to the employee instead of health insurance coverage.

Unfunded Accrued Liability (UAL) — It is the gap between the future money needed for employee benefits, like pensions, and the funds currently saved for them. It's the difference between the total amount that should be paid to employees after retirement and the actual savings available. UAL shows how much more needs to be added to the savings to ensure all promised payments can be made to retirees. It's a way to measure how much more money needs to be saved to cover future payments to retired employees. The difference between the estimated cost of future benefits and the assets that have been set aside to pay for those benefits.

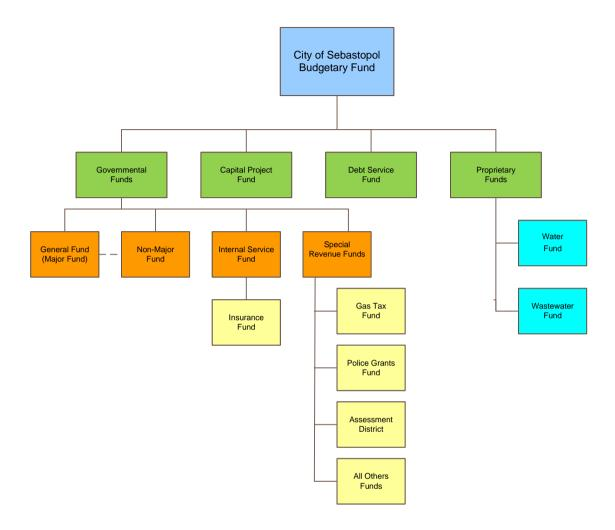
Cost Allocation Plan - The enterprise funds (water and sewer) contribute to a portion of the City's administrative costs, which are supported by the General Fund. These administrative costs encompass departments such as Finance, City Manager, City Clerk, HR, among others. The City has recently revised the methodology used to calculate these payments.

Direct Cost – These are expenses that can be directly attributed to a specific product or service which may include costs like raw materials, and labor expenses that are directly involved in supporting an operation. In the context of the City's budget, direct costs would refer to specific expenses that are directly associated with a particular department or service, rather than general administrative costs which are spread across multiple departments. For example, the cost of materials used by the Public Works Department for road maintenance would be a direct cost. However, the City's recent Cost Allocation Plan focuses on the recovery of central support costs, commonly referred to as overhead, and does not include the direct allocation of certain shared expenses.

Capital Improvement Program (CIP) – This refers to a 5-year program for capital expenditures to replace, maintain, and expand the City's infrastructure. This includes projects such as road improvements, water and sewer system upgrades, and building renovations. The program outlines the anticipated costs and the proposed funding sources for these projects. It's a critical component of the city's financial planning and budgeting process, ensuring that the necessary capital assets are in place to support city services and functions. Year 1 of the CIP is referred to as the "Capital Improvement Plan."



Fund Structure Chart



Frank d				City of Sebustopol I and Descriptions	
Fund Type	Fund#	Restricted?	Fund	Fund Description	Responsible Department
Турс	100	Unrestricted	General	The General Fund is the primary operating fund of the City and is used to account for most day-to-day activities. Revenue sources include (but are not limited to) property tax, current fees for services and business registration.	**ALL DEPARTMENTS**
	103	Assigned	O,	This fund should be established and maintained in a manner similar to an Internal Service Fund, which accounts for centralized service costs. Charges from this fund will appear as an expenditure in the user department and as revenue in the central service department. This will facilitate the timely replacement of the City's owned fixed assets.	Lead Department: Administrative Services Contributing Department: Police/Fire/Public Works
	104	Assigned	Equipment Technology & Vehicle	This fund should be established in a manner similar to an Internal Service Fund, which accounts for centralized service costs. Charges from this fund will appear as an expenditure in the user department and as revenue in the central service department. These funds should be set aside for the proper funding of equipment, technology, and vehicle replacement.	<u>Lead Department:</u> Administrative Services <u>Contributing Department</u> : Police/Fire/Public Works
	105	Assigned	Pension & OPEB	A Section 115 Trust was established to prefund pension or other post-employment benefits (OPEB) liabilities. The trust is designed to help the City set aside funds to meet its future pension or OPEB obligations. The funds in the trust are invested, and the earnings on those investments can be used to help pay for the entity's pension or OPEB liabilities.	<u>Lead Department:</u> Administrative Services
	120	Restricted	Tree Replacement Fund	This fund is used to remove and replace trees along City streets and City-owned properties (excluding Parks). It is primarily funded by tree deposits that have been forfeited.	Lead Department: Planning Contributing Department: Public Works
General	121	Restricted	BSA Fund-SB1473 Fee	Funds collected per SB1473, which requires cities and counties to collect a fee on building permit applicants, in the amount of \$4 per every \$100,000 in valuation. The City retains 10% for administrative costs and code enforcment education, while the remainder will be available to the Building Standards Commision.	Lead Department: Building Contributing Department: Planning
	122	Restricted	Building Permit Technology Fund	Land use type permits including use permits, special events, grading, building and fire permits are collect at the issuance. Fee will be used to maintain the permitting system, property information and homeowner data website and other associated costs	Lead Department: Building Contributing Deparment: Planning
	123	Restricted	Street Pavement Reserve	An annual transfer of residual balance from Fund 100 to the Street Pavement Reserve Fund 123 for maintenance of a range of services including public safety, street and road maintenance and repairs, flood maintenance, park and open space maintenance, and other general community services	Lead Department: Administrative Services Contributing Deparment: Public Works/Engineering
	125	Restricted	Vehicle Abatement	Funds collected per County Resolution 94-1207, the funds are collected by the DMV and distributed to participating cities. The funds are to be used for the removal and dispopsal of abandoned vehicles.	Lead Department: Police
	126	Restricted	Tobacco Management Program Fund	Funds receives on a reimbursement basis through a grant from the Department of Justice (DOJ) as a result of the passage of California Healthcare, Research & Prevention Tobacco Tax Act of 2016 (Prop.56)	Lead Department: Police
	127	Restricted	Flood Mitigation Fund	Assemblymember Mark Levine has awarded the City with \$1.5M in Flood Relief Funds to assist with repairs for flood-related damages.	Lead Department: Administrative Services Contributing Deparment: Public Works/Engineering

				City of Sepastopol Fund Descriptions	
Fund Type	Fund #	Restricted?	Fund	Fund Description	Responsible Department
Enterprise	500 510	Restricted	Water Operating Sewer Operating	The Water/Sewer Fund accounts for the provision of water/sewer services to residents and businesses of the City. All activities necessary to provide such services are accounted for in this fund including, but not limited to, administration, operations, maintenance, financing, billing and collections. Treatment services are provided by Santa Rosa Subregional Partner	<u>Lead Department:</u> Public Works/Engineering <u>Contributing Department</u> : Administrative Services
	501 511	Restricted	Water Capital Sewer Capital	The Capital Improvements Fund accounts for City-wide construction and improvements specifically paid for through the proprietary funds	<u>Lead Department:</u> Public Works/Engineering <u>Contributing Department</u> : Administrative Services
	512	Restricted	Sewer Impacting Fee	The fee is meant to offset the financial impact a new development places on public infrastructure.	<u>Lead Department:</u> Public Works/Engineering/Building <u>Contributing Deparment</u> : Planning
	200	Restricted	Gas Tax	The Gas Tax Fund accounts for the construction and maintenance of the street system in Sebastopol. Financing is provided by the City's share of state gasoline taxes allocated to cities from the State in accordance with the Streets and Highways Code	<u>Lead Department:</u> Public Works <u>Contributing Department</u> : Administrative Services
	201	Restricted	Measure M - Road Maintenance	The County Measure M Fund accounts for the half-cent County sales tax revenue restricted for local transportation improvement projects	Lead Department: Public Works
	202	Restricted	Measure M - Park Improvement	The County Measure M Fund accounts for the half-cent County sales tax revenue restricted for local park improvement projects	Lead Department: Planning
	203	Restricted	Art in Lieu	The Art in Lieu fund accounts for developer contributions in lieu of installation of public art on project sites and income received from art programs and events to fund public artwork, cultural programs, maintenance/conservation, and administrative costs relating to the Art in Public Places Program.	Lead Department: Planning
	204	Restricted	Housing Linkage Fund	The Housing Linkage Fee Fund is used to mitigate the housing impacts caused by new, changed and expanded nonresidential development in the City and provide a source of revenue for housing affordable to person of very low and low income.	Lead Department: Planning
	Restricted		Lead Department: Planning		
	206	Restricted	Building Permit Incremental Fee Fund	The Building Permit Incremental Fee Fund accounts for revenue received from construction inspection and plan checks to fund training, certification exams and courses.	Lead Department: Building
	207	Restricted	Building Improvement District	Business Improvement District was established via ordinance 666 and shall include all businesses located within the area described in Exhibit A. The revenues derived from taxes imposed upon all the businesses in the area shall be utilized for acquisition, construction or maintenance of parking facilities, decoration of any public place, promotion of public events which are to take place, furnishing of music in any public place and general promotion of retail trade activities for the benefit of the area.	
	208	Restricted	General Plan Update Fee	General Plan Update Fee Fund is assessed on Building Permits and is designed to help recover the significant long-term costs of periodically updating the General Plan and Zoning Ordinance. The Fund is typically used for consultant and other costs related to updates.	<u>Lead Department:</u> Planning

Fund					
Туре	Fund #	Restricted?	Fund	Fund Description	Responsible Department
	209	Restricted	Supplemental Law Enforcement Services Fund	The Supplemental Law Enforcement Services Fund receives funds from the State of California to supplement local law enforcement activities	Lead Department: Police
	210 211	Restricted	Asset Forfeiture Fund	The Police Seized Assets Fund accounts for properties seized by the Police Department during the normal course of police operation	Lead Department: Police
aune	212	Restricted	Park Improvement Fund	The Park Improvement Fund receives revenue from new residential and hotel development to mitigate the impact of such new development on City park and recreational facilities. The use of revenues from the Fund is restricted to park and recreational capital improvements.	<u>Lead Department:</u> Planning
Special Revenue	213	Restricted	Traffic Impact Fee Fund	The Traffic Impact Fee Fund was established to reduce the traffic impacts caused by new development within the City limits and certain public improvements (transportation system infrastructure) and revenue collected from these fees shall be used solely to pay for the City's future construction of facilities or services or reimburse the City for facilities constructed by the City with funds advanced by the City from other sources.	Lead Department: Planning
	214	Restricted	Underground Utilities Fee Fund	The Underground Utilities Fee Fund is an in-lieu fee paid by development projects where the City Engineer has determined physical undergrounding of overhead utilities is not practical. The Fund is used for general City utility undergrounding projects.	Lead Department: Planning
	215	Restricted	Street Lighting Assesment District	Funds collected per CA act 1972, funds are collected through annual parcel assesments and used for the operation and maintenance of the Citywide street light system.	<u>Lead Department:</u> Public Works <u>Contributing Deparment</u> : Administrative Services
	216	Restricted	Community Development Block Grant	Community Development Block Grant funds communities with resources to address a wide range of unique community development needs such as affordable housing, anti-poverty programs and infrastructure development.	<u>Lead Department:</u> Engineering
	217	Restricted		The Road Maintenance & Rehabilitation fund accounts for funds from the State of California under Road Repair and Accountability Act of 2017. The use of funds is similar but, not identical, to Gas Tax use rules and must be used for projects related to road maintenance and rehabilitation, safety projects, and traffic control devices.	
	218	Restricted	Park Land & Development Fee	Fees collected from development projects. This fund is used for the acquisition of land and development of new park facilities and/or to add additional amenities at the City's existing parks that increase the capacity of the park.	Lead Department: Planning
	219	Restricted	Gen Government Facilities Fee	Fees collected from development projects. This fund is used to fund government facilities to maintain the existing level of service the City provides. As new development occurs, the City will be required to expand general facilities to maintain the existing standard.	Lead Department: Planning
	220	Restricted	Fire Facilites Fee	Fees collected from development projects. Fees collected from development projects. This fund is used to fund new fire facilities that are necessary to maintain the existing level of service the City provides.	Lead Department: Fire/Building
	221	Restricted	Stormwater Facilities Fee	Fees collected from development projects. This fund is used to fund new development's fair share of stomrwater facilities that are necessary to mitigate the impacts of new development in the City.	Lead Department: Public Works Contributing Department: Engineering
	233	Restricted	Human Services & Community Fund	Human Services & Community Fund accounts for revenue obtained by the solicitation of voluntary contributions from residents and property owners through water and sewer bills and other means of collection or fundraising activities to fund programs or activities which address the welfare of the City's residents regardless of all age, social status or income.	<u>Lead Department:</u> Administrative Services

Fund				•	
Туре	Fund #	Restricted?	Fund	Fund Description	Responsible Department
	240-246	Restricted	Police Grants Funds	The Police Grants Fund accounts for grant activities and services paid and reimbursed by grant funding from Federal, State, County and local government agencies. These funds are designed for specific police services, activities and capital equipment. The current source of revenues is the Citizens Option for Public Safety or COPS grant used to augment public safety expenditures	Lead Department: Police
	247	Restricted	Supplemental	Supplemental Planning Grant funds for local governments to address California's critical housing needs. The grant awards to accelerate housing production by streamlining the approval of affordable housing and promoting development consistent with the State's planning priorities, among other related activities.	Lead Department: Planning
Internal Service	601	Unrestricted	Workers Compensation General Liablity	The General Liability Fund covers the cost of the City's insurance policies and payments liability claims against the City. Revenue for this fund is derived from internal service charges to City departments	Lead Department: Administrative Services
: Service	400	Restricted	Debt Service Fund	The General Obligation Debt Service Fund accounts for the accumulation of resources to pay general obligation principal and interest	Lead Department: Administrative Services
Debt	402	Restricted	Debt Service Fund	CREBS Debt Service Fund	<u>Lead Department:</u> Administrative Services

RESOLUTION NO. 6600-2024

A RESOLUTION OF THE CITY COUNCIL OF THE CITY OF SEBASTOPOL APPROVING THE FISCAL YEAR 2024-25 CAPITAL IMPROVEMENT PLAN

WHEREAS, the City Council conducted a Public Hearing on July 2, 2024 to consider the five-year Capital Improvement Program (CIP) for Fiscal Years 2024-25 to 2028-29 and Year 1 of the CIP, herein referred to as the Fiscal Year 2024-25 Capital Improvement Plan (Plan); and

WHEREAS, the Fiscal Year 2024-25 Plan is a proposed list of priorities of capital projects; and

WHEREAS, the State of California Government Code Section 65401 requires the City's Planning Commission review the Fiscal Year 2024-25 Plan for consistency with the City's adopted General Plan prior to final adoption by the City Council and said finding was made and approved by the Planning Commission on June 25, 2024.

NOW, THEREFORE BE IT RESOLVED, that the City Council hereby approves and adopts the final Capital Improvement Plan for Fiscal Year 2024-2025 (Plan) and appropriates budget for said Plan, subject to the changes made by City Council and recorded by the City Clerk, during the public hearing on July 2, 2024 as specifically noted below:

- 1. Approve the Community Cultural Center Master Plan Project in the amount of \$85,000.00, from Fund 127, Flood Mitigation.
- 2. Add and approve \$70,000.00 for the SCCC Fire-Related Building Improvements, subject to a General Plan Consistency Finding by the Planning Commission, from Fund 127, Flood Mitigation.
- 3. Concept Plan for Bodega Avenue Bicycle Connection Ragle Rd. to Atascadero Creek Project to return to City Council once completed before moving forward with final design efforts.

The above and foregoing Resolution was duly passed, approved, and adopted at a meeting by the City Council on the 2nd day of July 2024, by the following vote:

Ayes:	Councilmembers Hinton, Maurer, and Mayor Rich		
Noes:	None		
Absent:	Councilmember McLewis and Vice Mayor Zollman		
Abstain:	None — DocuSigned by:		
	APPROVED: Diana Kidu		
	Mayor Diana Gardner Rich		
	ATTEST:		

Don Schwartz

City Manager

Approved as to Content:

RESOLUTION NO	
---------------	--

RESOLUTION OF THE COUNCIL OF THE CITY OF SEBASTOPOL APPROVING AND

ADOPTING THE OPERATING BUDGET FOR THE CITY OF SEBASTOPOL FOR FISCAL YEAR 2024-25
WHEREAS, the Budget Committee has reviewed and the City Manager has recommended and submitted to the City Council a proposed operating budget for the City of Sebastopol for the fiscal year 2024-25; and
WHEREAS, on July 16, 2024, the City Council has extensively considered the operating budget; and
WHEREAS, the expenditures provided in said Budget, together with any revisions to it were discussed at the July 16, 2024 public hearing;
NOW, THEREFORE, BE IT RESOLVED, by the Council of the City of Sebastopol that the proposed operating budget for Fiscal Year 2024-25, is hereby approved and adopted as the operating budget for the City of Sebastopol for fiscal year 2024-25.
IN COUNCIL DULY ADOPTED this 6 th day of August, 2024.
Ayes: Noes: Absent: Abstain:
APPROVED:
Mayor Diana Rich
ATTEST:
Mary Gourley, MMC, Assistant City Manager / City Clerk

RESOLUTION NO	

RESOLUTION OF THE COUNCIL OF THE CITY OF SEBASTOPOL ESTABLISHING THE APPROPRIATIONS LIMIT FOR THE CITY OF SEBASTOPOL FOR THE 2024-25 FISCAL YEAR PURSUANT TO ARTICLE XIII B OF THE CALIFORNIA CONSTITUTION

WHEREAS, Article XIII B of the California Constitution (Proposition 4) provides for an annual appropriations limit for state and local governments beginning with the 1980-81 fiscal year, based on the 1978-79 appropriations, as adjusted for the changes in the cost of living or per capita personal income, population, and other specified factors; and

WHEREAS, implementing legislation, which became effective January 1, 1981, provides that each year the governing body of each local jurisdiction shall, by resolution, establish its appropriations limit for the year pursuant to Article III B at a regularly scheduled meeting or noticed special meeting; and

WHEREAS, local jurisdictions may select either the percentage change in California per capita personal income as reported by the California Department of Finance or the percentage change in the local assessment roll due to the addition of local nonresidential new construction.

NOW, THEREFORE, BE IT RESOLVED, that the City Council of the City of Sebastopol:

- 1. For fiscal year 2024-25, the City of Sebastopol hereby (a) elects the change in the California Per Capita Personal Income for calculating the inflation factor, and (b) elects the change in the County's population for calculating the population factor, necessary to determine the City's appropriation limit.
- 2. For the fiscal year 2024-25, the total annual appropriations subject to limitation as specified by Article XIIIB of the Constitution of the State of California for the City of Sebastopol Budget shall be: \$20,198,619.

IN COUNCIL DULY PASSED this 6th day of August, 2024.

Ayes:				
Noes:				
Absent:				
Abstain:				
		APPROVED:		
		_	Mayor Diana Rich	
	ATTEST:			
	Mary Gourle	Mary Gourley, MMC, Assistant City Manager / City Clerk		

RESOLUTION ADOPTING THE EXPENDITURE PLAN FOR SUPPLEMENTAL LAW ENFORCEMENT SERVICES FUNDING (SLESF) OR CITIZENS OPTIONS FOR PUBLIC SAFETY (COPS) FOR THE CITY OF SEBASTOPOL FISCAL YEAR BUDGET OF 2024-25

WHEREAS, AB1584, originally enacted as part of the state budget in Fiscal Year 1996-97, established the Citizens' Options for Public Safety (COPS) Program, which is anticipated to be funded by the State for Fiscal Year 2024-25; and

WHEREAS, the Council conducted a public hearing to consider recommendations for use of these funds as required by law; and

WHEREAS, estimated funds available under this program total \$100,000 and are required to be placed in a special revenue fund; and shall be allocated for expenditures listed in the 2024-25 budget; and

WHEREAS, the 2024-25 budget is included the anticipation of using the COPS funds as part of the Police Department's budget.

NOW, THEREFORE, BE IT RESOLVED that the Council approves the recommendation of the Chief of Police for use of the Supplemental Law Enforcement Services Funding or Citizens' Options for Public Safety Funds to continue to supplement one sworn officer position.

IN COUNCIL DULY APPROVED AND ADOPTED this 6th day of August, 2024.

I, the undersigned, hereby certify that the foregoing Resolution was duly adopted by City of Sebastopol City Council following a roll call vote:

City of Sebastopol Council:	
VOTE:	
Ayes:	
Noes:	
Absent:	
Abstain:	
	Approved:
	Mayor Diana Rich
Attest:	
Mary Gourle	ey, MMC, Assistant City Manager / City Clerk

RESOLUTION NO

RESOLUTION OF THE COUNCIL OF THE CITY OF SEBASTOPOL ESTABLISHING AN INTERFUND LOAN AGREEMENT BETWEEN THE GENERAL FUND AND WASTEWATER FUND

WHEREAS, given the projected deficit as identified in a recent water/wastewater rate study, the Wastewater Fund requires a short-term interfund loan in order to keep the positive cash flow through June 30, 2024; and

WHEREAS, the City desires and has the funds necessary to facilitate a short-term interfund loan from the General Fund to the Wastewater Fund; and

WHEREAS, this Agreement evidences the obligation of the Wastewater Fund to the General Fund for the repayment of funds loaned to the Wastewater Fund by the General Fund for the purpose of cash flow positive through June 30, 2024; and

WHEREAS, the City agrees to transfer from the General Fund to the Wastewater Fund the amount of one million one hundred thousand dollars (\$1,100,000) as of June 30, 2024; and

WHEREAS, the interfund loan term shall be for a five (5) year period and shall accrue interest at a compound rate of two percent (2.99%) per annum; and

WHEREAS, the Wastewater Fund shall be required to repay the General Fund in full by June 30, 2032; and

WHEREAS, City staff is directed to make necessary appropriation adjustments to execute this loan; and

WHEREAS, City staff is directed to appropriately record this loan in the City's financial system and subsequent financial reports, as necessary.

NOW, THEREFORE, BE IT RESOLVED, by the Council of the City of Sebastopol that the interfund loan between General Fund and Wastewater, is hereby approved and adopted as listed in the FY23-24 Estimated Actual of the operating budget for the City of Sebastopol for fiscal year 2024-25.

A 1700.

IN COUNCIL DULY ADOPTED this 6th day of August, 2024.

	Noes:	
	Absent:	
	Abstain:	
	APPROVED:	
		Mayor Diana Rich
ATTEST	`:	
	Mary Gourley, MMC, Assist	ant City Manager / City Clerk